


SHEET INDEX	
SHEET	DESCRIPTION
T1.0	TITLE SHEET
C1.0	SITE PLAN
A1.0	FLOOR PLAN
A2.0	EXTERIOR ELEVATIONS
A2.1	EXTERIOR ELEVATIONS
	PLAT OF SURVEY - EXHIBIT



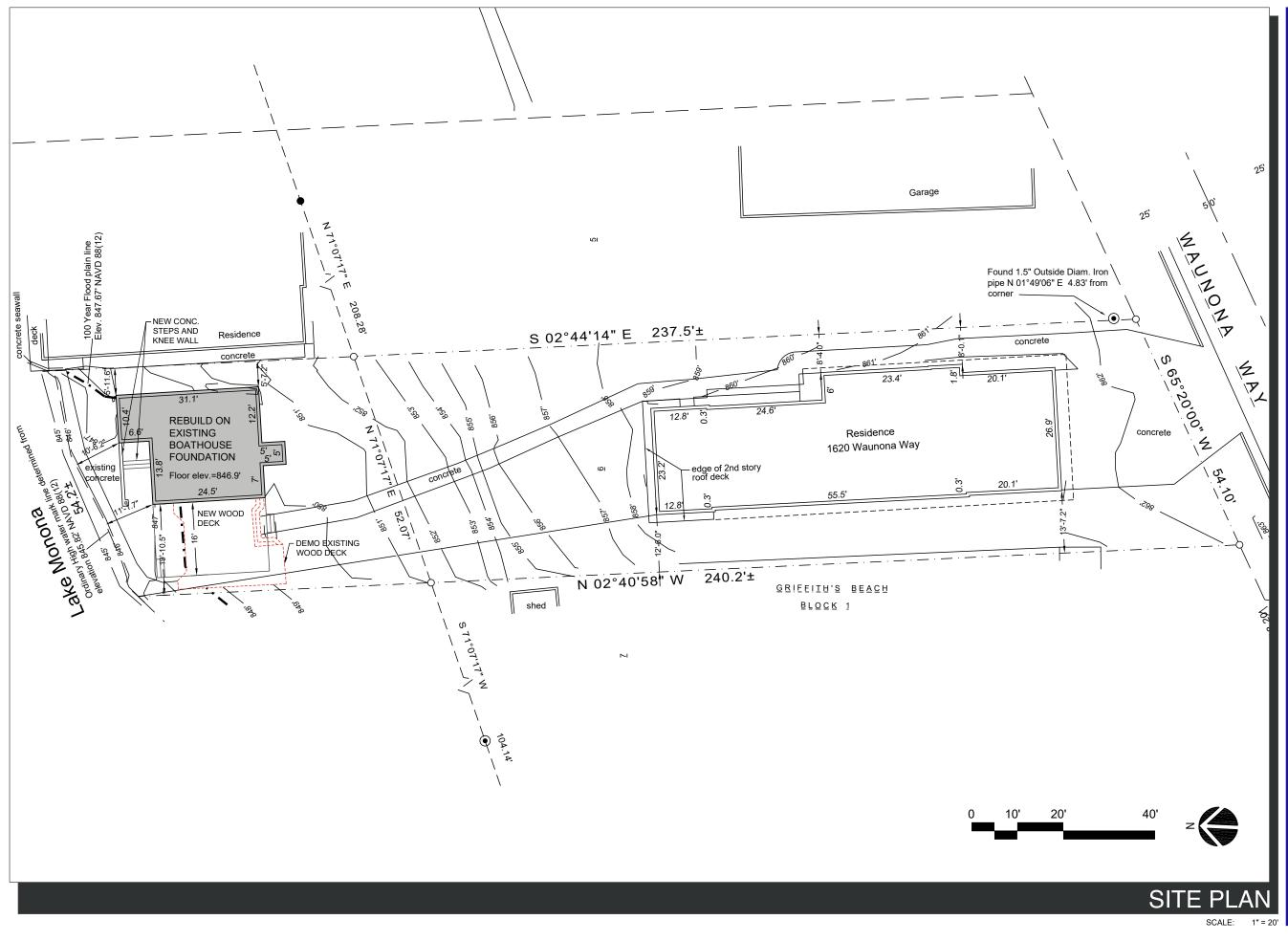


Sto ARCHITECTURE, LLC 10020 WATTS ROAD VERONA, WI 53593

MEHTA BOATHOUSE RENOVATIONS

1620 WAUNONA WAY MADISON, WI 53713

PROJECT NO. 2108 DATE 06-15-2021 SHEET **T1.0**



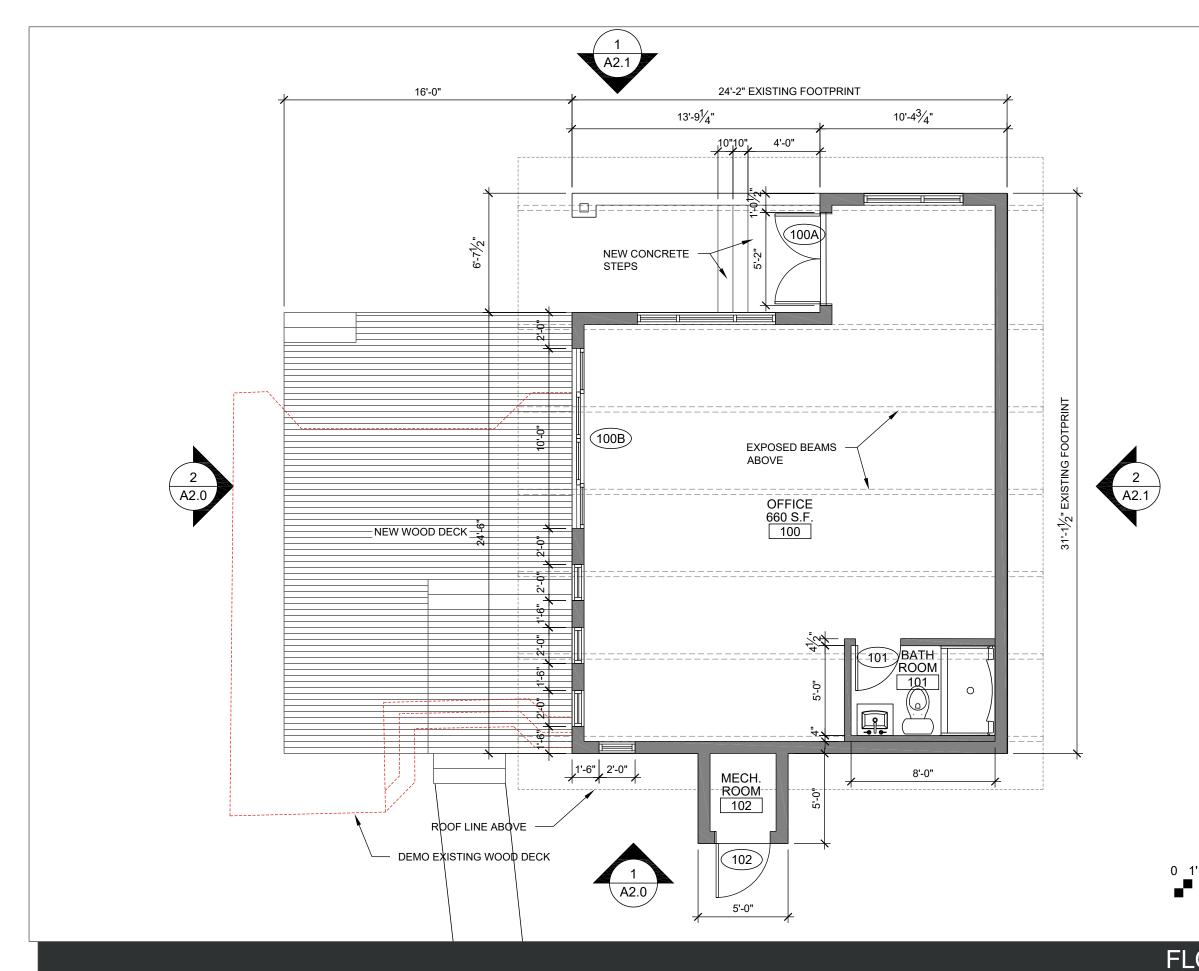


Sto ARCHITECTURE, LLC 10020 WATTS ROAD VERONA, WI 53593

MEHTA BOATHOUSE RENOVATIONS

> 1620 WAUNONA WAY MADISON, WI 53713







Sto ARCHITECTURE, LLC 10020 WATTS ROAD VERONA, WI 53593

MEHTA BOATHOUSE RENOVATIONS

1620 WAUNONA WAY MADISON, WI 53713



PROJECT NO. 2108 DATE 06-15-2021 SHEET A1.0



SCALE: 3/16"= 1'-0"





Sto ARCHITECTURE, LLC 10020 WATTS ROAD **VERONA, WI 53593**

MEHTA BOATHOUSE RENOVATIONS

> 1620 WAUNONA WAY MADISON, WI 53713

PROJECT NO. 2108 DATE 06-15-2021

SHEET A2.0



SCALE: 3/16"= 1'-0"





Sto ARCHITECTURE, LLC 10020 WATTS ROAD **VERONA, WI 53593**

MEHTA BOATHOUSE RENOVATIONS

> 1620 WAUNONA WAY MADISON, WI 53713

PROJECT NO. 2108 DATE 06-15-2021



SHEET A2.1

