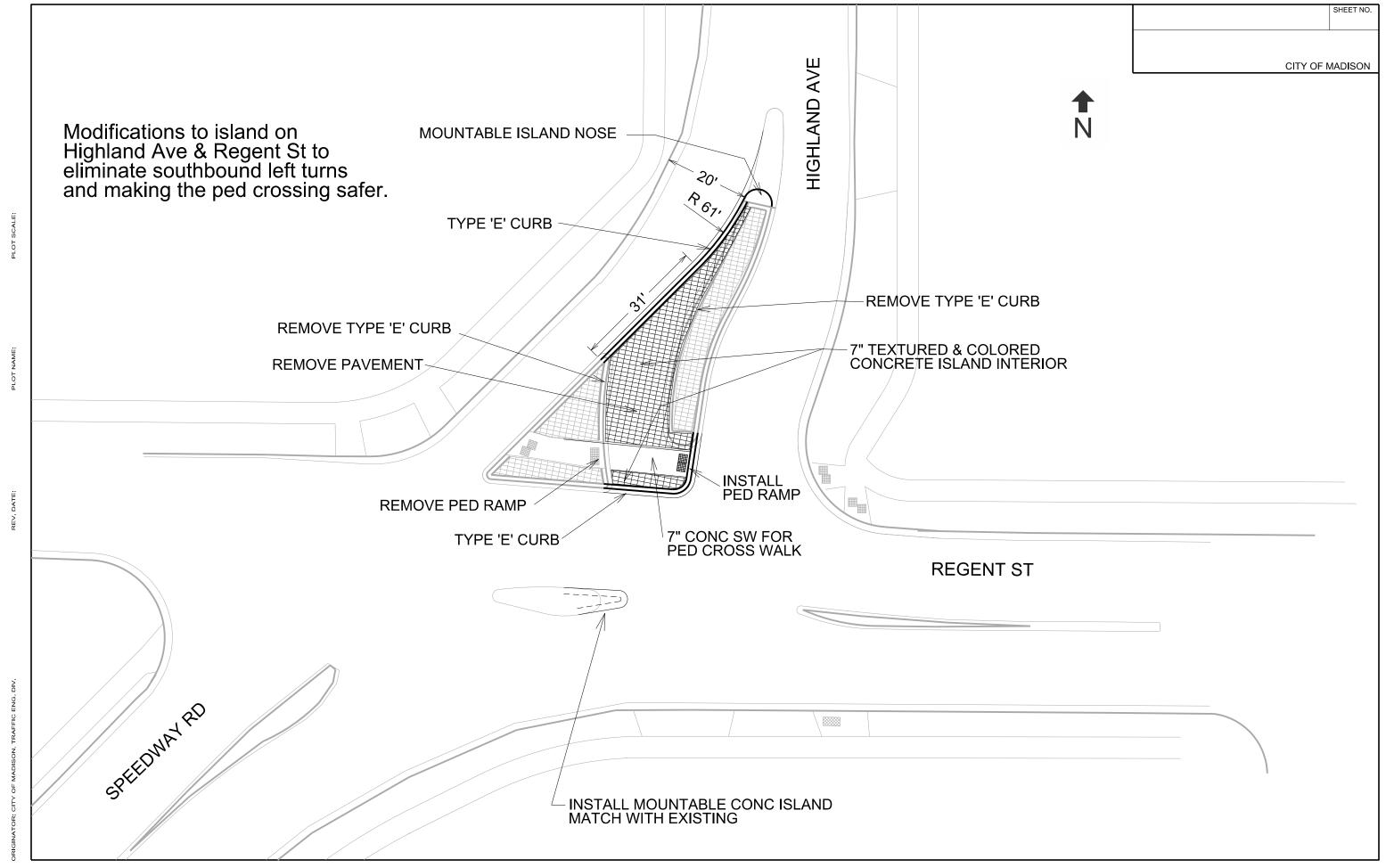


SHEET 6 OF 6



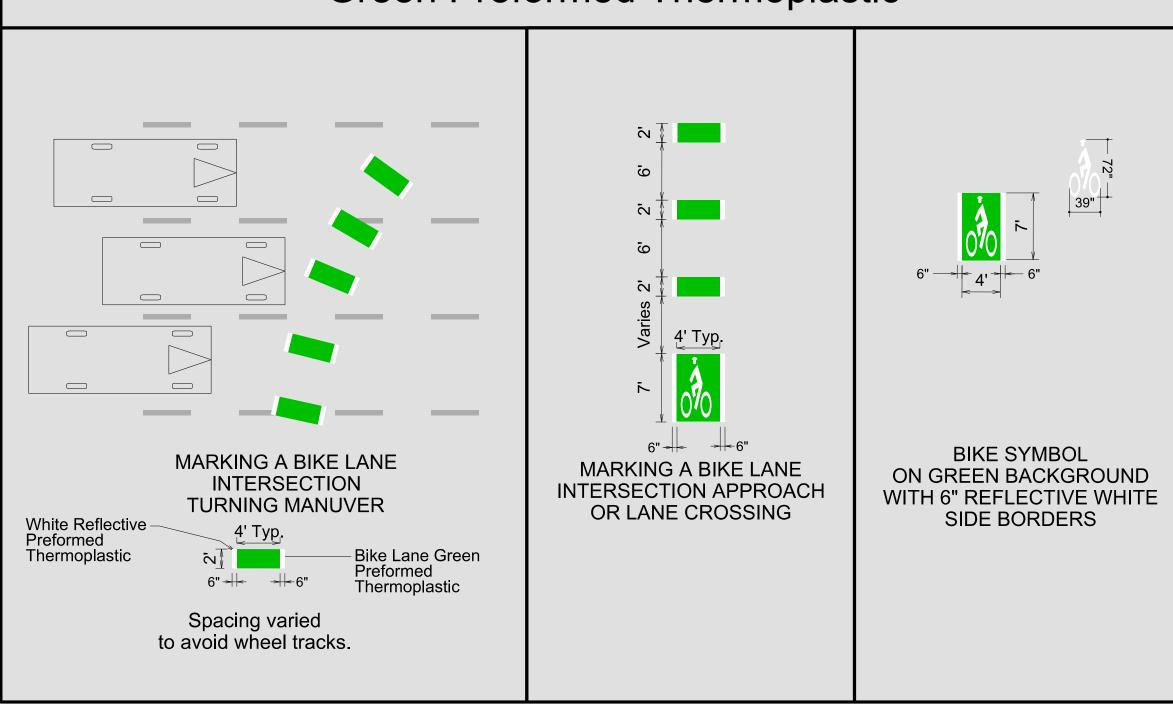
SHEET NO.

PAVEMENT MARKING PLAN

Bike Lane Green Details

CITY OF MADISON

## Typical Layouts for Bike Markings Using Green Preformed Thermoplastic



PLC

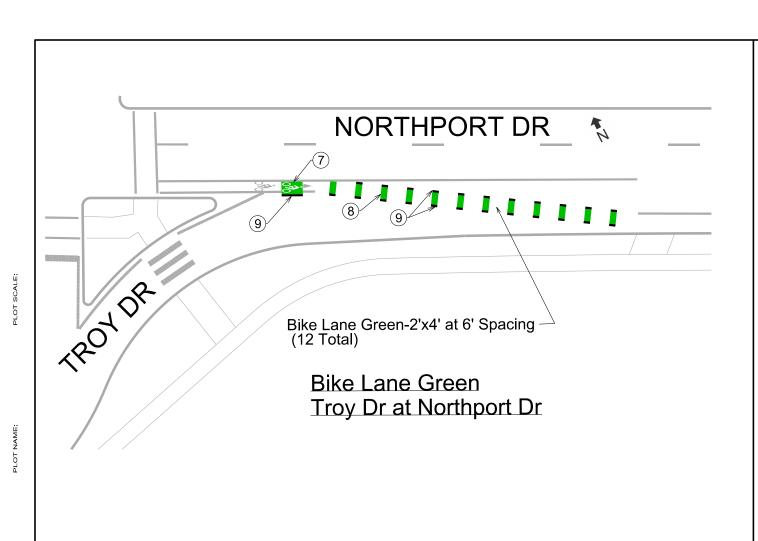
PLO

V DATE

CITY OF MADISON, TRAFFIC ENG. DIV.

FILE NAME: \$\$....de

DATE: \$\$...plottlngdate...\$\$



## Legend

- 1) PM EPOXY, LINE, 6-INCH, SOLID, WHITE
- 2 PM EPOXY, LINE, 6-INCH, 2' LINE x 6' GAP, WHITE
- (3) PM EPOXY, RADIUS LINE, 6-INCH, 5' LINE x 5' GAP, WHITE
- (4) PM EPOXY, LINE, 8-INCH, SOLID, WHITE
- (5) PM EPOXY, LINE, 8-INCH, 2' LINE x 6' GAP, WHITE
- (6) PM EPOXY, SYMBOL, BIKE SHARROW
- (7) White BIKE Symbol with Bike Lane Green Background
- (8) Bike Lane Green 2' x 4'(or as noted)
- 9 6-Inch White Retroreflective Line



FILE NAME: \$\$....deslanfile....

DATE: \$\$...plottlngdate...\$\$

