### Homeless Services & Housing Resources -2020

Community Development Division- CDBG Unit 2020 Results

May 6, 2021



## 855 people were identified as experiencing homelessness on a January night in 2021.

2021 January Point in Time Count (PIT)\*

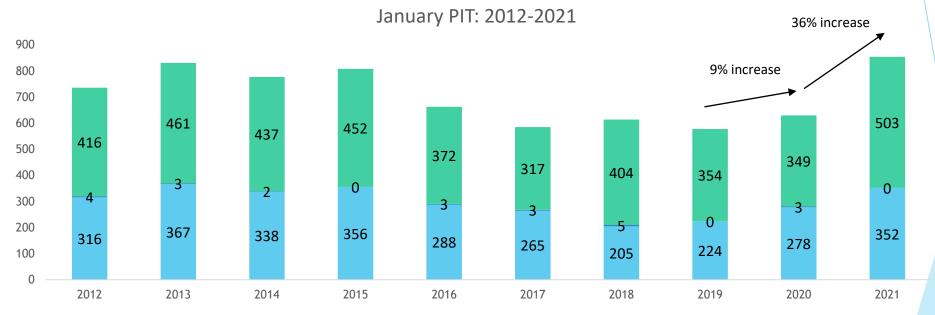


**503** persons in single or couple households

#### 352 persons in families (104 families)

\*PIT count only includes people in shelters, transitional housing, and unsheltered locations and does NOT include people who are doubled up, self paying in motels or in institutions.

### Number of people experiencing homelessness at a given time is increasing.

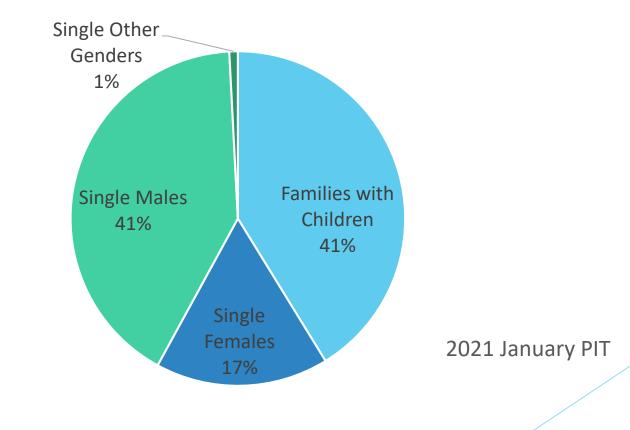


Singles: Persons in households without children

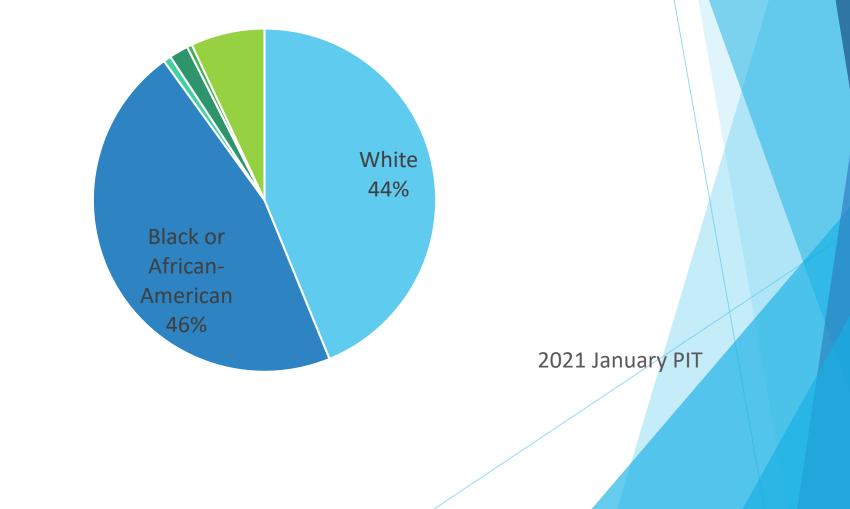
■ Unaccompanied youth: Persons in households with only children under age 18

Families: Persons in households with at least one adult and one child

## Single individuals make up the majority of the Dane County homeless population.

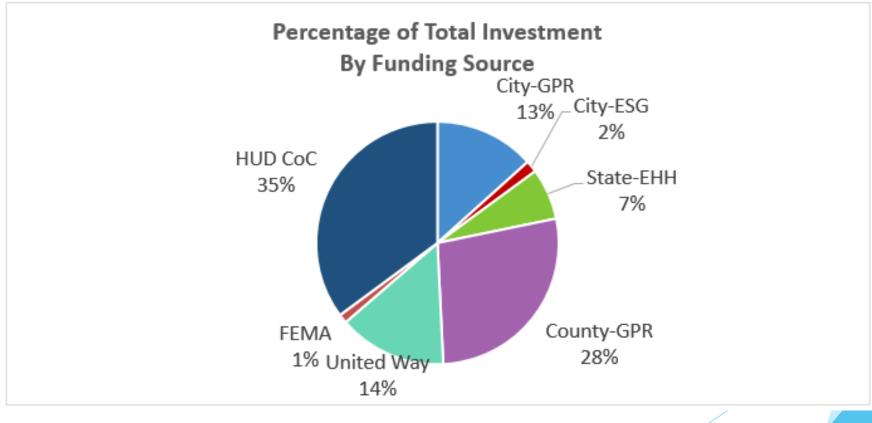


### People of color are significantly over-represented.



## Multiple funding partners support homeless services in Madison/Dane County.

#### APPROXIMATELY \$9.9 MILLION INVESTED IN HOMELESS SERVICES



From 2020 Funding Analysis, not including COVID funds

### What was the City's funding level?

#### **Homeless Services (2020)**

General Purpose Revenue: \$1,319,192

Federal Emergency Solutions Grant :

Total Homeless Services:

\$1,477,893

\$158,701

Housing Resources (2020)

General Purpose Revenue:

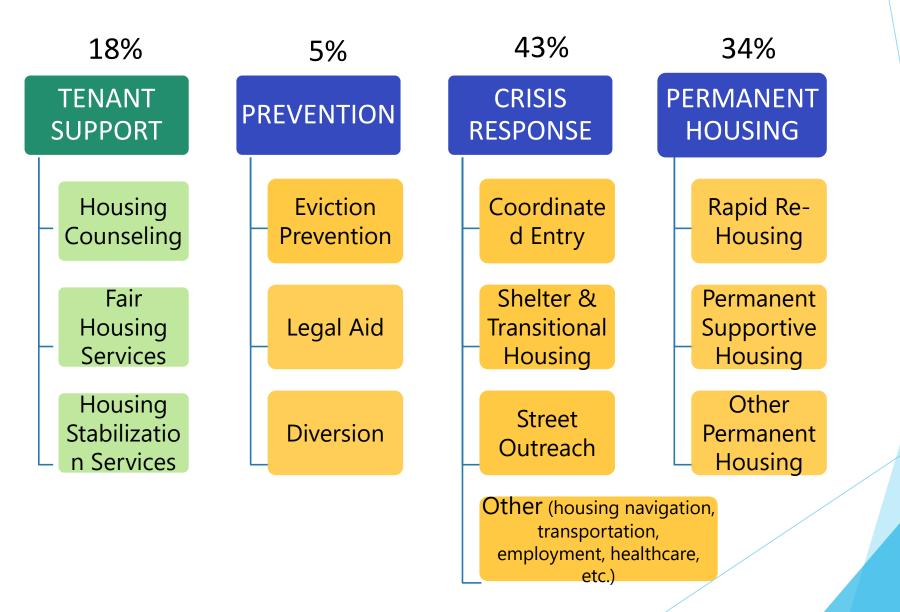
Federal CDBG:

**Total Housing Resources:** 

\$287,663 \$40,989 **\$328,652**  Total **\$1,806,545** in Homeless Services

& Housing Resources

#### This is the homeless services system and how the City invested.



#### City's Investment: Tenant Support

TENANT SUPPORT	TOTAL \$328,652	
Housing Counseling	<ul> <li>Housing Counseling, Outreach &amp; Education (Tenant Resource Center)</li> <li>Bilingual Housing Counseling (Tenant Resource Center)</li> <li>Mediation (Tenant Resource Center)</li> </ul>	\$103,984 \$23,679 \$15,000
Fair Housing Services	• Fair Housing Services (Fair Housing Council of Madison)	\$40,989
Housing Stabilization Services	Legal Services(Legal Action of Wisconsin)	\$145,000

#### City's Investment: Prevention

PREVENTION	TOTAL \$93,703	
Eviction Prevention	<ul> <li>DIGS Rent Assistance (Porchlight)</li> </ul>	\$48,000
Legal Aid	• Eviction Defense Project (Legal Action of WI)	\$25,000
Diversion	• Family & Single Women Diversion (Salvation Arn	ny) \$20,703

### City's Investment: Crisis Response System

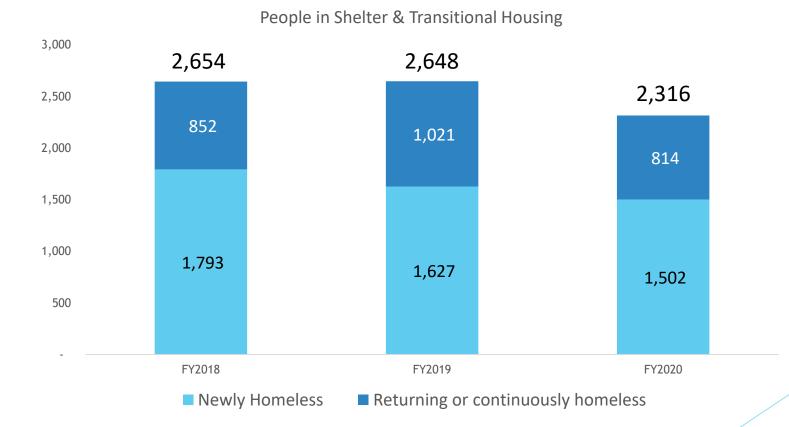
TOTAL \$765,690	CRISIS RESPONSE		
• Dane CoC Coordinated Entry (ICA)	\$ 40,000	Coordinated Entry	
<ul> <li>Men's Shelter (Porchlight)</li> <li>Beacon Day Center (Catholic Charities)</li> <li>Family &amp; Women's Shelter (Salvation Army)</li> <li>Family Shelter (YWCA)</li> </ul>	\$58,000 \$200,000 \$120,000 \$ 38,594	Shelter & Transitional Housing	
<ul> <li>Outreach &amp; Restorative Justice (Sankofa BCH)</li> <li>Remote Outreach (Porchlight)</li> <li>Outreach Rent Assistance (Tellurian)</li> </ul>	\$200,000 \$ 37,500 \$ 13,000	Street Outreach	
<ul> <li>Transit for Jobs &amp; Self Sufficiency (Porchlight)</li> <li>HMIS Lead Agency Services (ICA)</li> </ul>	) \$ 55,275 \$ 3,321	Other (housing transportation, en	nploy

healthcare, etc.)

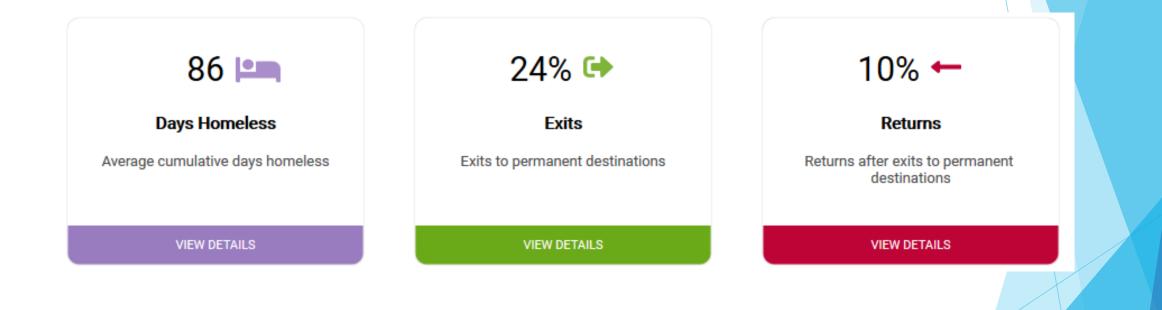
#### City's Investment: Permanent Housing

TOTAL \$618,500	PERMANENT HOUSING
	0,000 0,000 Rapid Re- Housing
Tree Lane Apartment Supportive Services (Sankofa BCH)     \$28	Permanent S6,000 S5,000 S5,000
Permanent Housing Case Management (Porchlight)     \$ 15	Other 50,000 0,000

### While the PIT number increased, the annual number of people using the shelter & TH decreased.

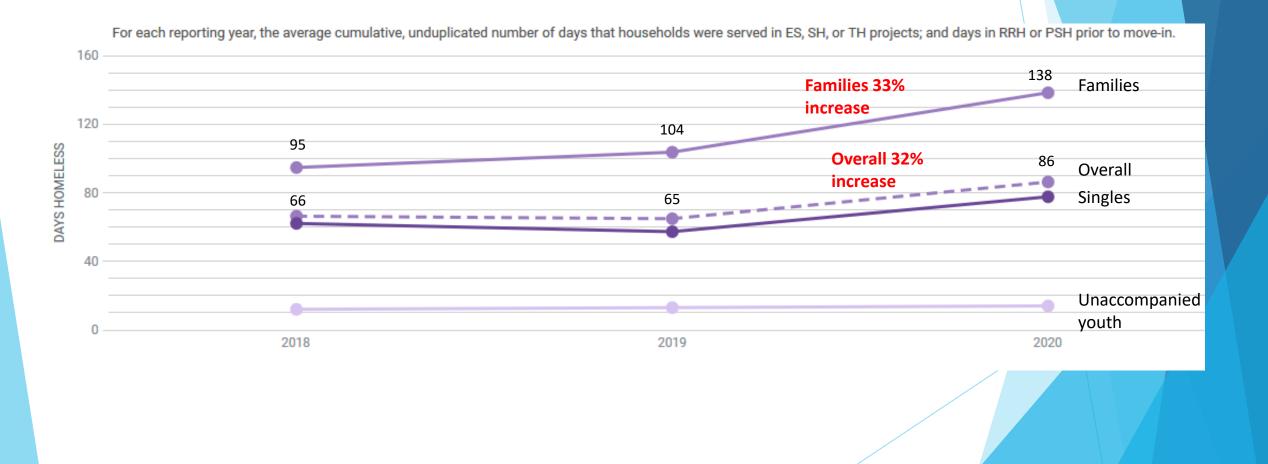


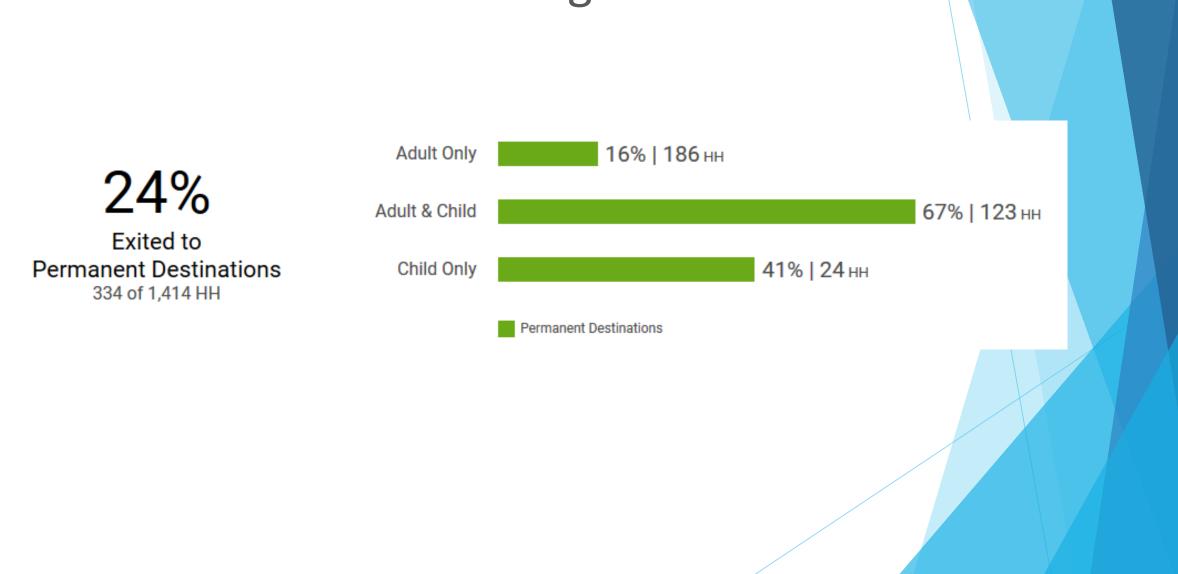
## We evaluate system performance measures which provide an explanation.





### Days Homeless increased significantly 2018-2020.



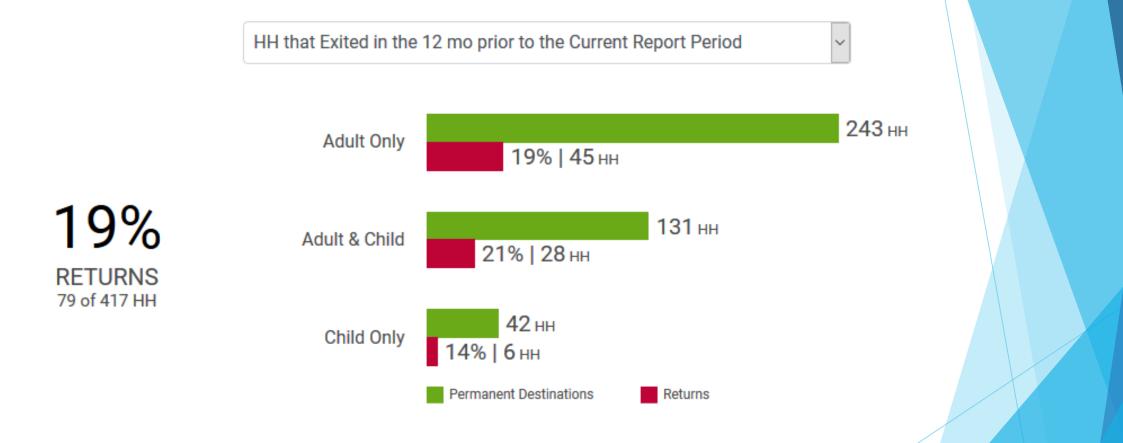


#### Exits to Permanent Housing: 2020

## Overall Exits to Permanent Housing remained the same 2018-2020.



#### Return to Homelessness: 2020



#### Return to Homelessness decreased 2018-2020. 100% 75% POPULATION 50% 25% 0% HH that exited in the first 6 mo of HH that exited between 12 and 24 mo prior to HH that exited in the 12 mo prior to the current report period the current report period the current report period Returned within 6 months of Exit Returned within 12 months of Exit Returned within 24 months of Exit

# Here are some things we will consider for the 2021 homeless services RFP.

- Reducing the number of days people remain homeless will have significant impact on reducing the number of people experiencing homelessness at any given time.
- Improving exit to permanent housing will be important, especially in singles households.
- Return to homelessness has been improving, but not significantly enough.
- In order to identify interventions with most impact, outcomes need to be analyzed by household types.
- There is profound racial inequity in who are experiencing homelessness. We must build a homeless services system that advances racial equity.