

# Quarterly Report to Transportation Commission

Feb 24, 2021 (2020 Q4 Report)

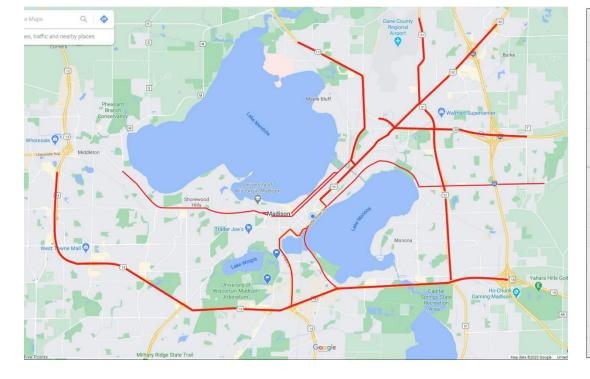


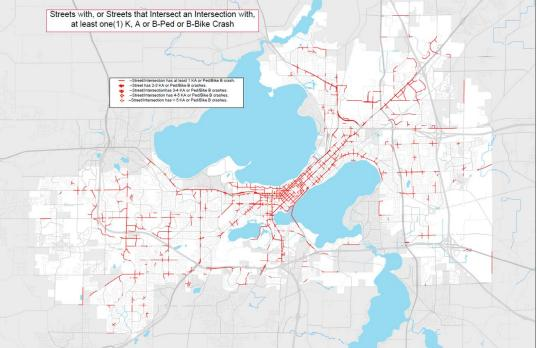
# 2021 Traffic Enforcement Goals

- 1. Focus on Hazardous Moving Violations
- 2. Focus on High Injury Network
- 3. Supporting school zone safety
- 4. Responsive to citizen complaints



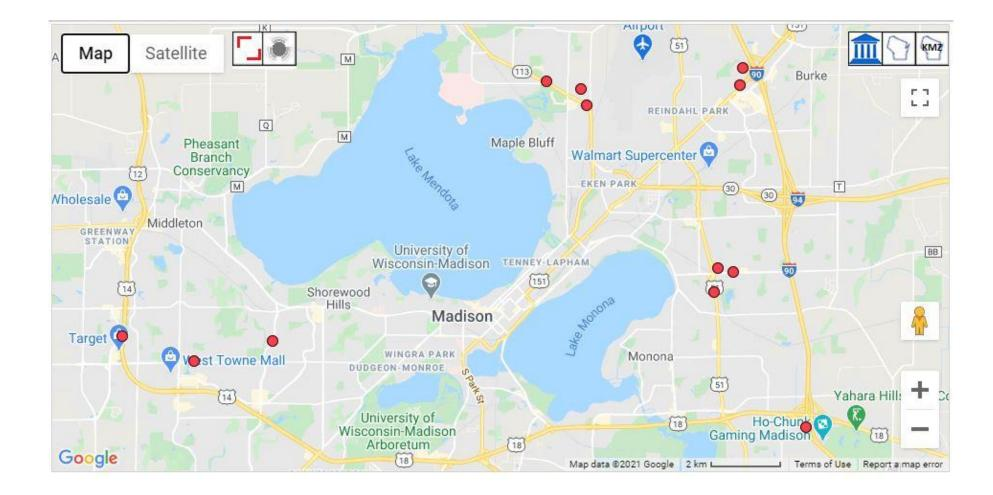
# Traffic Grant Corridors / Temp HIN (DRAFT)







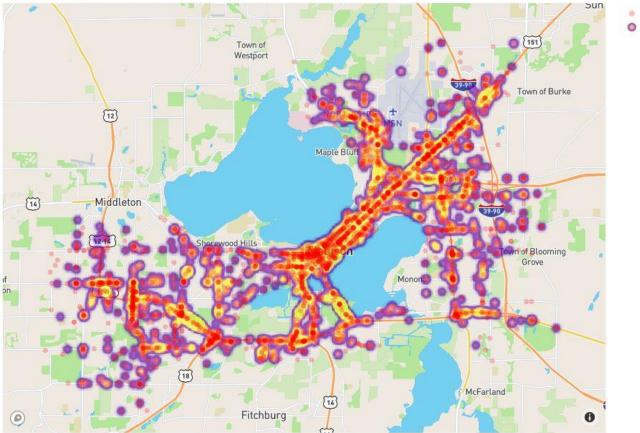
#### 2020 Fatal Crash Locations





# Crashes and Citations for 2020

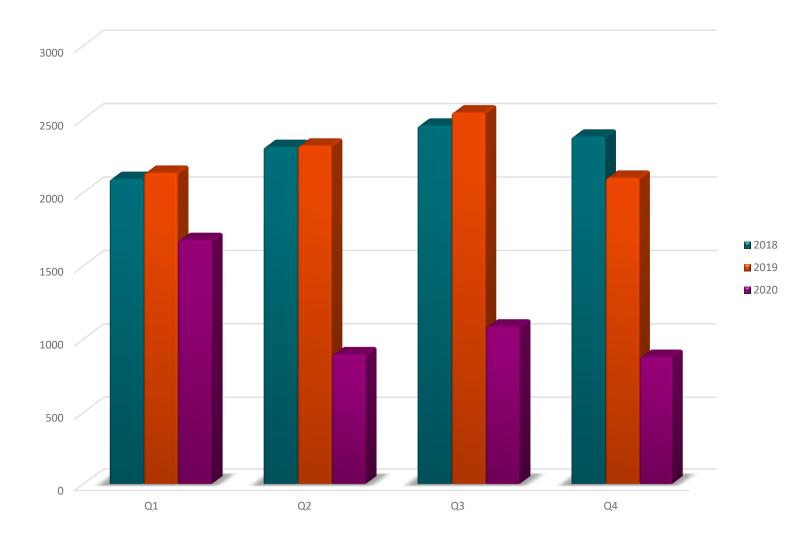
Hazardous Citations and Crashes



Crash Locations
Citation Density



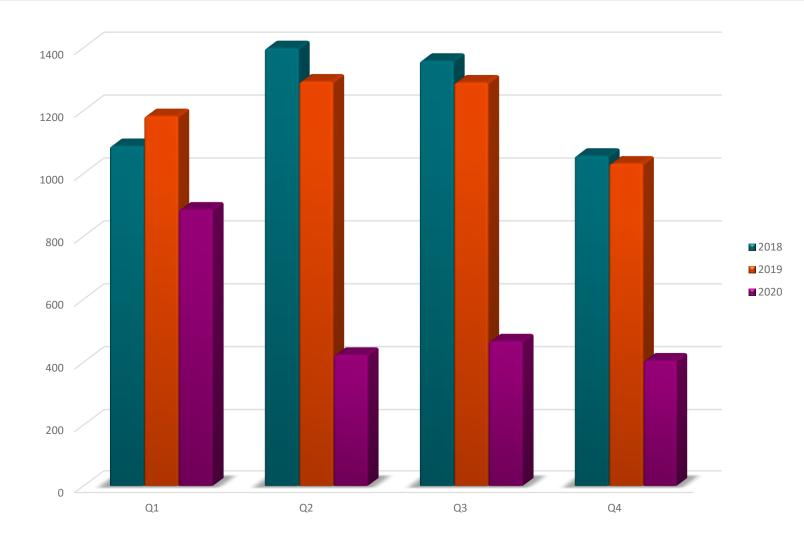
# 2020 Hazardous Moving Violations



	Violation	Cites
1	Speeding	1540
2	OWI (A&B)	666
3	FTY Controlled Intersection	332
4	Red Signal Violation	312
5	Failure to Make Pass/Turn in Safety	271
6	Inattentive Driving	269
7	FTY Right of Way to Vehicle	252
8	Deviating from Traffic Lane	224
9	Following Too Close	212
10	Wrong Way	106
11	Arterial Stop Violation (Stop Sign)	97
12	Reckless Driving	67
13	FTY Right ow Way to Pedestrian	34
14	Ped/Bike Violations	16
15	All Others	135



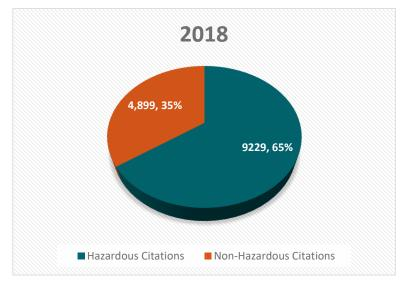
# 2020 Non-Hazardous Moving Violations

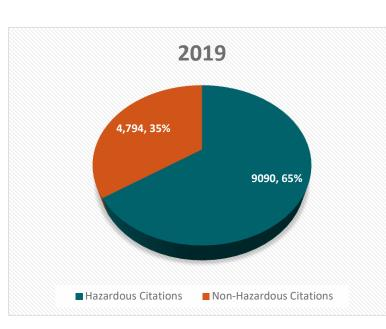


	Violation	Cites
1	Driver's License & Vehicle Registration	1640
2	Hit & Run	326
3	Vehicle Equipment	175
4	All Others	38



# Hazardous vs Non-Hazardous Citations

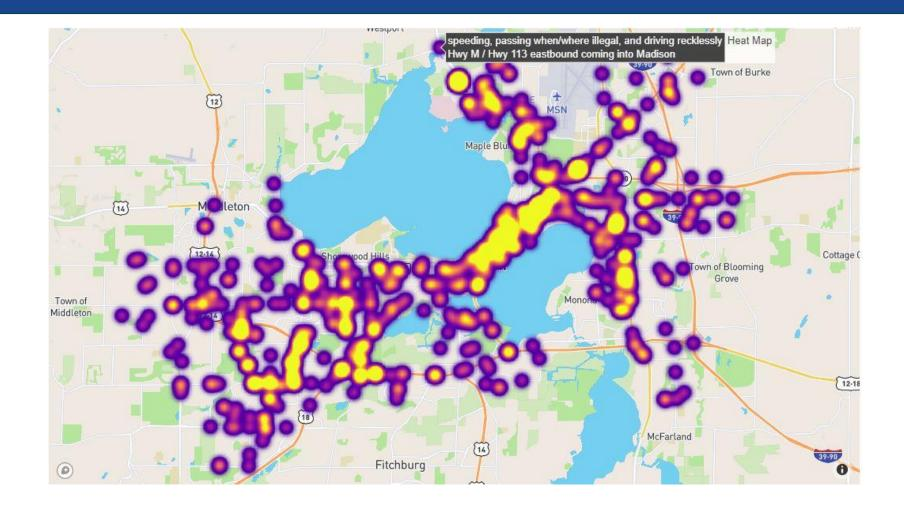








# Traffic Complaints – 2020 City-wide





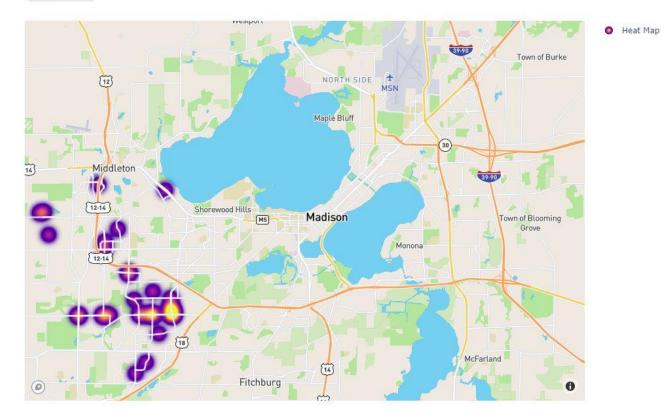
# Traffic Complaints – Q4 2020 by District

#### 2020 Q4 Traffic Complaints by District

District

West

.





# Questions?