Date	Patient Care Reports With Medic "YES" Answer to "Suspected Covid- 19" Question	Patient Care Reports With Respiratory or Infectious Complaint	All Patient Care Reports 2020/21	All Patient Care Reports 2019/20	Percent Change in Patient Care Reports
3/9/2020	0	9	58	65	-10.8%
3/10/2020	0	11	48	62	-22.6%
3/11/2020	0	10	62	58	6.9%
3/12/2020	0	11	63	68	-7.4%
3/13/2020	0	13	58	73	-20.5%
3/14/2020	0	7	39	44	-11.4%
3/15/2020	0	8	48	53	-9.4%
3/16/2020	0	11	60	56	7.1%
3/17/2020	2	7	55	38	44.7%
3/18/2020	9	2	44	59	-25.4%
3/19/2020	8	6	39	62	-37.1%
3/20/2020	13	11	48	55	-12.7%
3/21/2020	10	11	40	56	-28.6%
3/22/2020	6	8	47	48	-2.1%
3/23/2020	4	4	42	77	-45.5%
3/24/2020	22	15	59	56	5.4%
3/25/2020	15	9	53	47	12.8%
3/26/2020	20	9	43	61	-29.5%
3/27/2020	7	7	56	56	0.0%
3/28/2020	8	9	42	58	-27.6%
3/29/2020	17	11	55	52	5.8%
3/30/2020	14	13	46	58	-20.7%
3/31/2020	10	4	52	61	-14.8%
4/1/2020	11	9	53	54	-1.9%
4/2/2020	8	6	36	51	-29.4%
4/3/2020	9	5	38	53	-28.3%
4/4/2020	12	9	48	63	-23.8%
4/5/2020	9	10	52	53	-1.9%
4/6/2020	8	5	42	73	-42.5%
4/7/2020	14	5	55	59	-6.8%
4/8/2020	7	6	43	52	-17.3%
4/9/2020	9	4	37	54	-31.5%
4/10/2020	7	11	48	46	4.3%
4/11/2020	4	5	39	53	-26.4%
4/12/2020	6	9	38	52	-26.9%
4/13/2020	12	8	41	62	-33.9%
4/14/2020	15	8	34	58	-41.4%
4/15/2020	10	5	46	64	-28.1%
4/16/2020	10	5	54	61	-11.5%

4/17/2020	8	5	45	51	-11.8%
4/18/2020	7	3	52	62	-16.1%
4/19/2020	4	6	45	57	-21.1%
4/20/2020	10	8	47	52	-9.6%
4/21/2020	6	6	38	66	-42.4%
4/22/2020	7	7	34	71	-52.1%
4/23/2020	9	10	49	55 6 7	-10.9%
4/24/2020	6	5	50	67	-25.4%
4/25/2020	7	7	44	71	-38.0%
4/26/2020	8	6	44	43	2.3%
4/27/2020	3	4	49	66	-25.8%
4/28/2020	5	4	30	68	-55.9%
4/29/2020	6	6	29	71	-59.2%
4/30/2020	5	5	42	65	-35.4%
5/1/2020	6	6	53	65	-18.5%
5/2/2020	6	4	49	78	-37.2%
5/3/2020	3	4	35	61	-42.6%
5/4/2020	2	1	38	64	-40.6%
5/5/2020	10	5	48	60	-20.0%
5/6/2020	4	4	38	60	-36.7%
				64	
5/7/2020	4	2	49		-23.4%
5/8/2020	3	6	36	58	-37.9%
5/9/2020	3	3	34	62	-45.2%
5/10/2020	3	2	31	49	-36.7%
5/11/2020	4	6	45	55	-18.2%
5/12/2020	5	5	38	56	-32.1%
5/13/2020	4	5	45	50	-10.0%
5/14/2020	4	5	50	64	-21.9%
5/15/2020	4	3	51	74	-31.1%
5/16/2020	9	6	55	62	-11.3%
5/17/2020	5	3	35	60	-41.7%
5/18/2020	8	9	56	49	14.3%
5/19/2020	5	8	44	65	-32.3%
5/20/2020	5	5	47	65	-27.7%
5/21/2020	6	5	53	62	-14.5%
5/22/2020	6	4	44	59	-25.4%
5/23/2020	6	6	49	62	-21.0%
5/24/2020	1		50	56	
		4			-10.7%
5/25/2020	2	4	55 65	44	25.0%
5/26/2020	8	5	65	51	27.5%
5/27/2020	15	17	72	59	22.0%
5/28/2020	7	6	53	73	-27.4%
5/29/2020	6	8	56	63	-11.1%
5/30/2020	5	4	47	64	-26.6%
5/31/2020	2	1	49	59	-16.9%
6/1/2020	7	13	58	43	34.9%
6/2/2020	2	5	63	63	0.0%

6/3/2020	2	4	68	49	38.8%
6/4/2020	9	8	66	60	10.0%
6/5/2020	2	4	49	53	-7.5%
6/6/2020	7	7	54	64	-15.6%
6/7/2020	6	8	60	60	0.0%
6/8/2020	3	10	59	49	20.4%
6/9/2020	6	6	65	62	4.8%
6/10/2020	4	2	67	42	59.5%
6/11/2020	4	8	59	63	-6.3%
6/12/2020	3	2	59	63	-6.3%
6/13/2020	5	7	45	62	-27.4%
6/14/2020	1	2	45	59	-23.7%
6/15/2020	4	4	57	59	-3.4%
6/16/2020	3	6	57	69	-17.4%
6/17/2020	7	3	59	58	1.7%
6/18/2020	2	3	53	61	-13.1%
6/19/2020	7	6	52	53	-1.9%
6/20/2020	3	3	58	55	5.5%
6/21/2020	3	4	54	51	5.9%
6/22/2020	6	2	58	61	-4.9%
6/23/2020	6	9	52	65	-20.0%
6/24/2020	3	1	40	67	-40.3%
6/25/2020	3	4	50	59	-15.3%
6/26/2020	8	7	56	66	-15.2%
6/27/2020	5	3	44	62	-29.0%
6/28/2020	2	3	54	47	14.9%
6/29/2020	6	4	57	72	-20.8%
6/30/2020	2	2	72	63	14.3%
7/1/2020	2	1	54	63	-14.3%
7/2/2020	2	3	47	60	-21.7%
7/3/2020	Δ	2	67	80	-16.3%
	7				
7/4/2020	7	6	64	53	20.8%
7/5/2020	3	1	49	57	-14.0%
7/6/2020	8	7	56	63	-11.1%
7/7/2020	3	3	52	44	18.2%
7/8/2020	6	3	54	64	-15.6%
7/9/2020	3	7	63	51	23.5%
7/10/2020	3	3	54	70	-22.9%
7/11/2020	4	1	53	72	-26.4%
7/12/2020	3	4	42	64	-34.4%
7/13/2020	3	3	67	61	9.8%
7/14/2020	8	11	64	71	-9.9%
7/15/2020	2	4	37	70	-47.1%
7/16/2020	3	2	55	62	-11.3%
7/17/2020	8	8	62	50	24.0%
7/18/2020	2	2	44	71	-38.0%
7/19/2020	9	7	62	54	14.8%

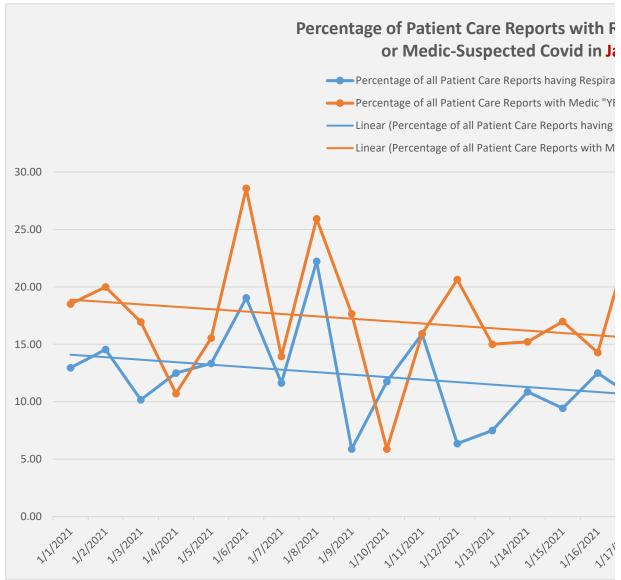
7/20/2020	7	8	61	65	-6.2%
 7/21/2020	0	2	52	65	-20.0%
	2	7			
7/22/2020			62	77 	-19.5%
7/23/2020	4	3	55	54	1.9%
7/24/2020	0	4	64	66	-3.0%
7/25/2020	8	6	61	60	1.7%
7/26/2020	2	2	58	68	-14.7%
7/27/2020	4	6	49	53	-7.5%
7/28/2020	7	7	50	63	-20.6%
7/29/2020	5	5	54	64	-15.6%
7/30/2020	2	1	57	59	-3.4%
7/31/2020	2	3	61	50	22.0%
8/1/2020	3	3	62	52	19.2%
8/2/2020	5	4	44	55	-20.0%
8/3/2020	3	5	67	64	4.7%
8/4/2020	4	5	49	61	-19.7%
8/5/2020	5	4	52	58	-10.3%
8/6/2020	6	4	46	59	-22.0%
8/7/2020	2	6	49	77	-36.4%
8/8/2020	6	4	54	51	5.9%
8/9/2020	7	7	53	59	-10.2%
8/10/2020	4	3	53	63	-15.9%
8/11/2020	3	5	53	55	-3.6%
8/12/2020	3	2	41	47	-12.8%
8/13/2020	2	4	56	66	-15.2%
8/14/2020	3	2	59	56	5.4%
8/15/2020	1	3	47	65	-27.7%
8/16/2020	3	3	46	52	-11.5%
8/17/2020	3	3	57	77	-26.0%
8/18/2020	0	2	56	47	19.1%
				68	
8/19/2020	2	1	47		-30.9%
8/20/2020	8	5	57	70	-18.6%
8/21/2020	1	4	56	65	-13.8%
8/22/2020	4	4	65	52	25.0%
8/23/2020	6	8	49	66	-25.8%
8/24/2020	1	1	45	63	-28.6%
8/25/2020	5	4	42	65	-35.4%
8/26/2020	2	5	47	64	-26.6%
8/27/2020	3	3	47	67	-29.9%
8/28/2020	1	6	50	77	-35.1%
8/29/2020	1	1	47	53	-11.3%
8/30/2020	1	7	55	70	-21.4%
8/31/2020	3	6	47	53	-11.3%
9/1/2020	3	5	55	57	-3.5%
9/2/2020	9	8	55	56	-1.8%
		7			
9/3/2020	5		60	59	1.7%
9/4/2020	2	5	59	62	-4.8%

9/5/2020	5	3	51	79	-35.4%
9/6/2020	10	8	60	55	9.1%
9/7/2020	3	2	58	58	0.0%
9/8/2020	1	0	50	70	-28.6%
9/9/2020	6	9	63	48	31.3%
9/10/2020	3	4	52	67	-22.4%
9/11/2020	4	7	62	64	-3.1%
9/12/2020	6	4	56	61	-8.2%
9/13/2020	3	2	47	62	-24.2%
9/14/2020	3	5	58	65	-10.8%
9/15/2020	1	4	55	80	-31.3%
9/16/2020	7	5	53	77	-31.2%
9/17/2020	2	5	54	53	1.9%
9/18/2020	7	10	71	67	6.0%
9/19/2020	5	5	42	61	-31.1%
9/20/2020	1	0	35	59	-40.7%
9/21/2020	7	6	54	82	-34.1%
9/22/2020	7	6	46	69	-33.3%
9/23/2020	7	4	61	63	-3.2%
9/24/2020	5	4	50	42	19.0%
9/25/2020	7	4	42	61	-31.1%
9/26/2020	4	4	47	70	-32.9%
9/27/2020	0	5	58	64	-9.4%
9/28/2020	0	4	47	56	-16.1%
9/29/2020	3	3	48	45	6.7%
9/30/2020	5	2	50	67	-25.4%
10/1/2020	8	6	53	68	-22.1%
10/2/2020	9	5	55	59	-6.78%
10/3/2020	11	10	57	53	7.55%
10/4/2020	7	9	45	58	-22.41%
10/5/2020	7	5	61	63	-3.17%
10/6/2020	9	8	54	57	-5.26%
10/7/2020	5	7	54	61	-11.48%
10/8/2020	8	4	48	63	-23.81%
10/9/2020	10	5	50	60	-16.67%
10/10/2020	2	4	49	55	-10.91%
10/11/2020	7	4	38	54	-29.63%
10/11/2020	2	3	52	54	-3.70%
10/12/2020	3	6	46	61	-24.59%
10/13/2020	8	6	50	59	-15.25%
10/15/2020	5	7	48	52	-13.23% -7.69%
10/15/2020	9	8	4 8 55	71	-22.54%
10/16/2020	9 1	3	33 37	43	-22.54% -13.95%
10/17/2020	10	9	61	43 44	-13.95% 38.64%
10/18/2020	10 7	3	60	55	38.64% 9.09%
10/19/2020	4	3	58	55 52	9.09% 11.54%
10/20/2020	6	5 6	53	48	10.42%
10, 21, 2020	U	U	<i>J J</i>	40	10.42/0

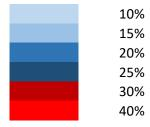
10/22/2020	10	6	51	81	-37.04%
10/23/2020	6	5	56	56	0.00%
10/24/2020	11	7	49	69	-28.99%
10/25/2020	11	10	47	63	-25.40%
10/26/2020	14	10	58	62	-6.45%
10/27/2020	4	1	59	56	5.36%
10/28/2020	13	8	58	46	26.09%
10/29/2020	14	10	56	56	0.00%
10/30/2020	11	8	50	65	-23.08%
10/31/2020	9	5	60	45	33.33%
11/1/2020	21	14	54	67	-19.40%
11/2/2020	9	11	48	67	-28.36%
11/3/2020	12	5	63	60	5.00%
11/4/2020	10	9	40	69	-42.03%
11/5/2020	16	14	60	70	-14.29%
11/6/2020	11	3	66	70	-5.71%
11/7/2020	8	5	59	79	-25.32%
11/8/2020	16	9	67	57	17.54%
11/9/2020	11	6	57	62	-8.06%
11/10/2020	17	13	60	54	11.11%
11/11/2020	14	6	69	48	43.75%
11/11/2020	12	11	73	56	30.36%
11/12/2020	12	6	73 54	58	-6.90%
11/13/2020	20	14	50	60	-16.67%
11/15/2020	16	5	48	41	17.07%
11/16/2020	15	8	60	62	-3.23%
11/10/2020	14	14	65	59	-3.23 <i>%</i> 10.17%
• •	18	10	56	58	-3.45%
11/18/2020					
11/19/2020 11/20/2020	11 14	11 5	51 55	64 56	-20.31% -1.79%
11/21/2020	14	8	51 45	60 5.4	-15.00%
11/22/2020	9	1	45	54 52	-16.67%
11/23/2020	10	11	64	52 52	23.08%
11/24/2020	17	5	60	53	13.21%
11/25/2020	14	9	61	52 25	17.31%
11/26/2020	10	6	41	35	17.14%
11/27/2020	14	9	51	49	4.08%
11/28/2020	4	7	49	51	-3.92%
11/29/2020	10	5	51	40	27.50%
11/30/2020	17	11	57	70 5.6	-18.57%
12/1/2020	16	5	64	56	14.29%
12/2/2020	19	10	63	76 	-17.11%
12/3/2020	18	6	47	74	-36.49%
12/4/2020	8	3	50	67	-25.37%
12/5/2020	7	6	34	50	-32.00%
12/6/2020	12	9	55	66	-16.67%
12/7/2020	8	4	53	64	-17.19%

12/8/2020	20	11	72	55	30.91%
12/9/2020	11	5	57	47	21.28%
12/10/2020	15	6	56	57	-1.75%
12/11/2020	14	7	64	62	3.23%
12/12/2020	17	10	60	56	7.14%
12/13/2020	11	6	64	71	-9.86%
12/14/2020	12	5	61	60	1.67%
12/15/2020	13	7	58	52	11.54%
12/15/2020	12	7	54	51	5.88%
12/17/2020	11	9	74	64	15.63%
12/18/2020	8	8	43	55	-21.82%
12/19/2020	10	8	51	55	-7.27%
12/20/2020	16	7	60	48	25.00%
12/21/2020	10	7	57	74	-22.97%
12/22/2020	7	5	58	70	-17.14%
12/23/2020	10	7	52	39	33.33%
12/24/2020	10	7	49	74	-33.78%
12/25/2020	3	3	38	54	-29.63%
12/26/2020	14	6	68	54	25.93%
12/27/2020	9	7	52	48	8.33%
12/28/2020	14	11	67	57	17.54%
12/29/2020	11	10	68	58	17.24%
12/30/2020	14	10	57	41	39.02%
12/31/2020	10	4	60	54	11.11%
1/1/2021	10	7	54	46	17.39%
1/2/2021	11	8	55	58	-5.17%
1/3/2021	10	6	59	47	25.53%
1/4/2021	6	7	56	59	-5.08%
1/5/2021	7	6	45	5 9	-21.05%
	12	8	43 42	57	
1/6/2021					-26.32%
1/7/2021	6	5	43	58	-25.86%
1/8/2021	14	12	54	51	5.88%
1/9/2021	12	4	68	60	13.33%
1/10/2021	3	6	51	42	21.43%
1/11/2021	7	7	44	59	-25.42%
1/12/2021	13	4	63	54	16.67%
1/13/2021	6	3	40	65	-38.46%
1/14/2021	7	5	46	64	-28.13%
1/15/2021	9	5	53	65	-18.46%
1/16/2021	8	7	56	47	19.15%
1/17/2021	12	5	48	49	-2.04%
1/18/2021	5	6	47	58	-18.97%
1/19/2021	7	7	49	71	-30.99%
1/20/2021	5	4	58	63	-7.94%
1/21/2021	9	5	58	66	-12.12%
1/22/2021	6	6	59	74	-20.27%
1/23/2021	12	2	54	51	5.88%
1, 20, 2021		-	٥.	J <u>.</u>	2.0070

1/24/2021	14	6	51	57	-10.53%
1/25/2021	8	7	52	72	-27.78%
1/26/2021	7	7	55	60	-8.33%
1/27/2021	4	4	52	61	-14.75%
1/28/2021	10	3	42	46	-8.70%
1/29/2021	3	4	58	64	-9.38%
1/30/2021	10	2	53	59	-10.17%
1/31/2021	3	3	53	59	-10.17%
2/1/2021	3	5	46	69	-33.33%



Percentage of all Patient Care Reports having Respiratory or Infectious Complaint	Percentage of all Patient Care Reports with Medic "YES" Answer to "Suspected Covid- 19" Question
15.52	0.00
22.92	0.00
16.13	0.00
17.46	0.00
22.41	0.00
17.95	0.00
16.67	0.00
18.33	0.00
12.73	3.64
4.55	20.45
15.38	20.51
22.92	27.08
27.50	25.00
17.02	12.77
9.52	9.52
25.42	37.29
16.98	28.30
20.93	46.51
12.50	12.50
21.43	19.05
20.00	30.91
28.26	30.43
7.69	19.23
16.98	20.75
16.67	22.22
13.16	23.68
18.75	25.00
19.23	17.31
11.90	19.05
9.09	25.45
13.95	16.28
10.81	24.32
22.92	14.58
12.82	10.26
23.68	15.79
19.51	29.27
23.53	44.12
10.87	21.74
9.26	18.52



-10.0% Average Overall Daily Decrease in
-10.6% Average March Daily Decrease in C
-24.9% Average April Daily Decrease in Ca
-20.3% Average May Daily Decrease in Cal
-1.9% Average June Daily Change in Calls
-8.3% Average July Daily Change in Calls
-14.2% Average August Daily Change in Ca
-12.9% Average September Daily Change in Ca
-12.9% Average October Daily Change in Ca
-0.4% Average November Daily Change in
-0.4% Average December Daily Change in
-8.4% Average January Daily Change in C
-33.3% Average February Daily Change in

11.11	17.78
5.77	13.46
13.33	8.89
17.02	21.28
15.79	15.79
20.59	20.59
20.41	18.37
10.00	12.00
15.91	15.91
13.64	18.18
8.16	6.12
13.33	16.67
20.69	20.69
11.90	11.90
11.32	11.32
8.16	12.24
11.43	8.57
2.63	5.26
10.42	20.83
10.53	10.53
4.08	8.16
16.67	8.33
8.82	8.82
6.45	9.68
13.33	8.89
13.16	13.16
11.11	8.89
10.00	8.00
5.88	7.84
10.91	16.36
8.57	14.29
16.07	14.29
18.18	11.36
10.64	10.64
9.43	11.32
9.09	13.64
12.24	12.24
8.00	2.00
7.27	3.64
7.69	12.31
23.61	20.83
11.32	13.21
14.29	10.71
8.51	10.64
2.04	4.08
22.41	12.07
7.94	3.17

5.88	2.94
12.12	13.64
8.16	4.08
12.96	12.96
13.33	10.00
16.95	5.08
9.23	9.23
2.99	5.97
13.56	6.78
3.39	5.08
15.56	11.11
4.44	2.22
7.02 10.53	7.02 5.26
5.08	11.86
5.66	3.77
11.54	13.46
5.17	5.17
7.41	5.56
3.45	10.34
17.31	11.54
2.50	7.50
8.00	6.00
12.50	14.29
6.82	11.36
5.56	3.70
7.02	10.53
2.78	2.78
1.85	3.70
6.38	4.26
2.99	5.97
9.38 2.04	10.94
12.50	6.12 14.29
5.77	5.77
5.56	11.11
11.11	4.76
5.56	5.56
1.89	7.55
9.52	7.14
4.48	4.48
17.19	12.50
10.81	5.41
3.64	5.45
12.90	12.90
4.55	4.55
11.29	14.52

13.11	11.48
3.85	0.00
11.29	3.23
5.45	7.27
6.25	0.00
9.84	13.11
3.45	3.45
12.24	8.16
14.00	14.00
9.26	9.26
1.75	3.51
4.92	3.28
4.84	4.84
9.09	11.36
7.46	4.48
10.20	8.16
7.69	9.62
8.70	13.04
12.24	4.08
7.41	11.11
13.21	13.21
5.66	7.55
9.43	5.66
4.88	7.32
7.14	3.57
3.39	5.08
6.38	2.13
6.52	6.52
5.26	5.26
3.57	0.00
2.13	4.26
8.77	14.04
7.14	1.79
6.15	6.15
16.33	12.24
2.22	2.22
9.52	11.90
10.64	4.26
6.38	6.38
12.00	2.00
2.13	2.13
12.73	1.82
12.77	6.38
9.09	5.45
14.55	16.36
11.67	8.33
8.47	3.39

5.88	9.80
13.33	16.67
3.45	5.17
0.00	2.00
14.29	9.52
7.69	5.77
11.29	6.45
7.14	10.71
4.26	6.38
8.62	5.17
7.27	1.82
9.43	13.21
9.26	3.70
14.08	9.86
11.90	11.90
0.00	2.86
11.11	12.96
13.04 6.56	15.22 11.48
8.00	10.00
9.52	16.67
8.51	8.51
8.62	0.00
8.51	0.00
6.25	6.25
4.00	10.00
11.32	15.09
9.09	16.36
17.54	19.30
20.00	15.56
8.20	11.48
14.81	16.67
12.96	9.26
8.33	16.67
10.00	20.00
8.16	4.08
10.53	18.42
5.77	3.85
13.04	6.52
12.00	16.00
14.58	10.42
14.55	16.36
8.11	2.70
14.75	16.39
5.00 5.17	11.67 6.90
11.32	11.32
11.52	11.52

11.76	19.61
8.93	10.71
14.29	22.45
21.28	23.40
17.24	24.14
1.69	6.78
13.79	22.41
17.86	25.00
16.00	22.00
8.33	15.00
25.93	38.89
22.92	18.75
7.94	19.05
22.50	25.00
23.33	26.67
4.55	16.67
8.47	13.56
13.43	23.88
10.53	19.30
21.67	28.33
8.70	20.29
15.07	16.44
11.11	22.22
28.00	40.00
10.42	33.33
13.33	25.00
13.33 21.54	25.00 21.54
21.54	21.54
21.54 17.86	21.54 32.14
21.54 17.86 21.57 9.09	21.54 32.14 21.57 25.45
21.54 17.86 21.57 9.09 15.69	21.54 32.14 21.57 25.45 27.45
21.54 17.86 21.57 9.09 15.69 2.22	21.54 32.14 21.57 25.45 27.45 20.00
21.54 17.86 21.57 9.09 15.69 2.22 17.19	21.54 32.14 21.57 25.45 27.45 20.00 15.63
21.54 17.86 21.57 9.09 15.69 2.22 17.19 8.33	21.54 32.14 21.57 25.45 27.45 20.00 15.63 28.33
21.54 17.86 21.57 9.09 15.69 2.22 17.19 8.33 14.75	21.54 32.14 21.57 25.45 27.45 20.00 15.63 28.33 22.95
21.54 17.86 21.57 9.09 15.69 2.22 17.19 8.33 14.75 14.63	21.54 32.14 21.57 25.45 27.45 20.00 15.63 28.33 22.95 24.39
21.54 17.86 21.57 9.09 15.69 2.22 17.19 8.33 14.75 14.63 17.65	21.54 32.14 21.57 25.45 27.45 20.00 15.63 28.33 22.95 24.39 27.45
21.54 17.86 21.57 9.09 15.69 2.22 17.19 8.33 14.75 14.63 17.65 14.29	21.54 32.14 21.57 25.45 27.45 20.00 15.63 28.33 22.95 24.39 27.45 8.16
21.54 17.86 21.57 9.09 15.69 2.22 17.19 8.33 14.75 14.63 17.65 14.29 9.80	21.54 32.14 21.57 25.45 27.45 20.00 15.63 28.33 22.95 24.39 27.45 8.16 19.61
21.54 17.86 21.57 9.09 15.69 2.22 17.19 8.33 14.75 14.63 17.65 14.29 9.80 19.30	21.54 32.14 21.57 25.45 27.45 20.00 15.63 28.33 22.95 24.39 27.45 8.16 19.61 29.82
21.54 17.86 21.57 9.09 15.69 2.22 17.19 8.33 14.75 14.63 17.65 14.29 9.80 19.30 7.81	21.54 32.14 21.57 25.45 27.45 20.00 15.63 28.33 22.95 24.39 27.45 8.16 19.61 29.82 25.00
21.54 17.86 21.57 9.09 15.69 2.22 17.19 8.33 14.75 14.63 17.65 14.29 9.80 19.30 7.81 15.87	21.54 32.14 21.57 25.45 27.45 20.00 15.63 28.33 22.95 24.39 27.45 8.16 19.61 29.82 25.00 30.16
21.54 17.86 21.57 9.09 15.69 2.22 17.19 8.33 14.75 14.63 17.65 14.29 9.80 19.30 7.81 15.87 12.77	21.54 32.14 21.57 25.45 27.45 20.00 15.63 28.33 22.95 24.39 27.45 8.16 19.61 29.82 25.00 30.16 38.30
21.54 17.86 21.57 9.09 15.69 2.22 17.19 8.33 14.75 14.63 17.65 14.29 9.80 19.30 7.81 15.87 12.77 6.00	21.54 32.14 21.57 25.45 27.45 20.00 15.63 28.33 22.95 24.39 27.45 8.16 19.61 29.82 25.00 30.16 38.30 16.00
21.54 17.86 21.57 9.09 15.69 2.22 17.19 8.33 14.75 14.63 17.65 14.29 9.80 19.30 7.81 15.87 12.77 6.00 17.65	21.54 32.14 21.57 25.45 27.45 20.00 15.63 28.33 22.95 24.39 27.45 8.16 19.61 29.82 25.00 30.16 38.30 16.00 20.59
21.54 17.86 21.57 9.09 15.69 2.22 17.19 8.33 14.75 14.63 17.65 14.29 9.80 19.30 7.81 15.87 12.77 6.00 17.65 16.36	21.54 32.14 21.57 25.45 27.45 20.00 15.63 28.33 22.95 24.39 27.45 8.16 19.61 29.82 25.00 30.16 38.30 16.00 20.59 21.82
21.54 17.86 21.57 9.09 15.69 2.22 17.19 8.33 14.75 14.63 17.65 14.29 9.80 19.30 7.81 15.87 12.77 6.00 17.65	21.54 32.14 21.57 25.45 27.45 20.00 15.63 28.33 22.95 24.39 27.45 8.16 19.61 29.82 25.00 30.16 38.30 16.00 20.59

15.28	27.78
8.77	19.30
10.71	26.79
10.94	21.88
16.67	28.33
9.38	17.19
8.20	19.67
12.07	22.41
12.96	22.22
12.16	14.86
18.60	18.60
15.69	19.61
11.67	26.67
12.28	17.54
8.62	12.07
13.46	19.23
14.29	20.41
7.89	7.89
8.82	20.59
13.46	17.31
16.42	20.90
14.71	16.18
17.54	24.56
6.67	16.67
12.96	18.52
14.55	20.00
10.17	16.95
12.50	10.71
13.33	15.56
19.05	28.57
11.63	13.95
22.22	25.93
5.88	17.65
11.76	5.88
15.91	15.91
6.35	20.63
7.50	15.00
	15.22
10.87	
9.43	16.98
12.50	14.29
10.42	25.00
12.77	10.64
14.29	14.29
6.90	8.62
8.62	15.52
10.17	10.17
3.70	22.22

11.76	27.45	
13.46	15.38	
12.73	12.73	
7.69	7.69	
7.14	23.81	
6.90	5.17	
3.77	18.87	
5.66	5.66	
10.87	6.52	

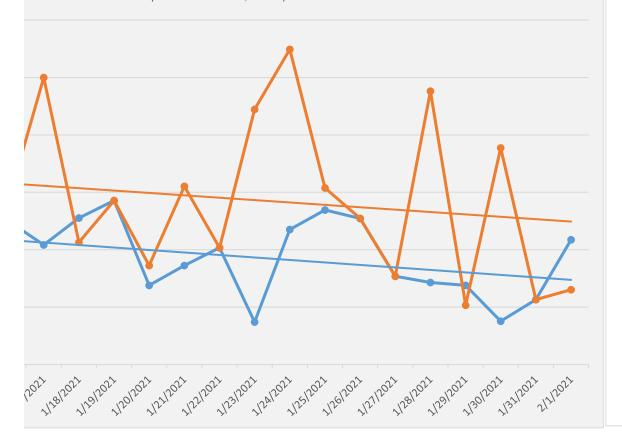
Respiratory/Infectious Complaint anuary/February 2021

tory or Infectious Complaint

ES" Answer to "Suspected Covid-19" Question

Respiratory or Infectious Complaint)

edic "YES" Answer to "Suspected Covid-19" Question)



17

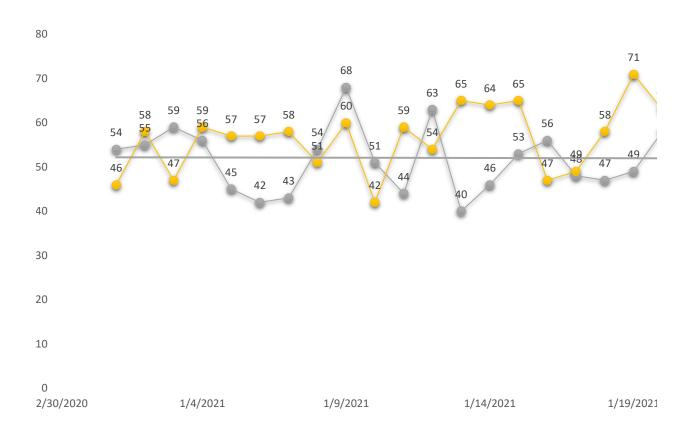
Calls from 2019
Calls from 2019
Ills from 2019
Ills from 2019
From 2019
from 2019
alls from 2019
in Calls from 2019
Calls from 2019
n Calls from 2019
n Calls from 2019
calls from 2019

Calls from 2020

MFD Covid-19 Impact on EMS Call Volume J

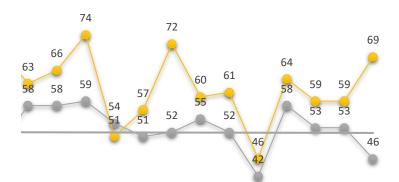
——— All Patient Care Reports 2020/21

—— All Patient Care Reports 2019/20

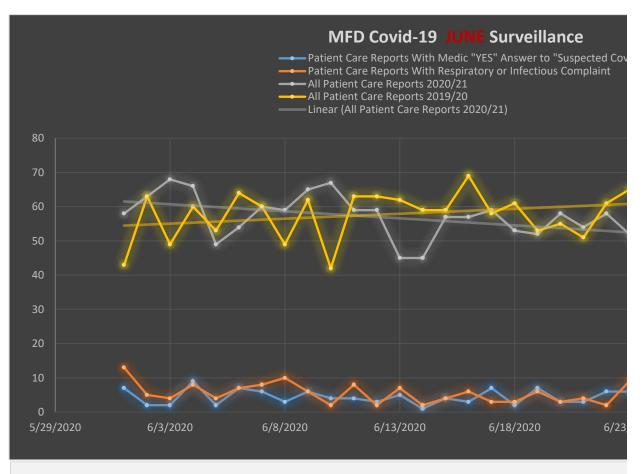


anuary/February 2021

Linear (All Patient Care Reports 2020/21)

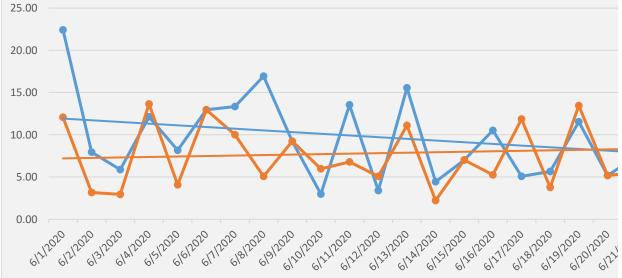


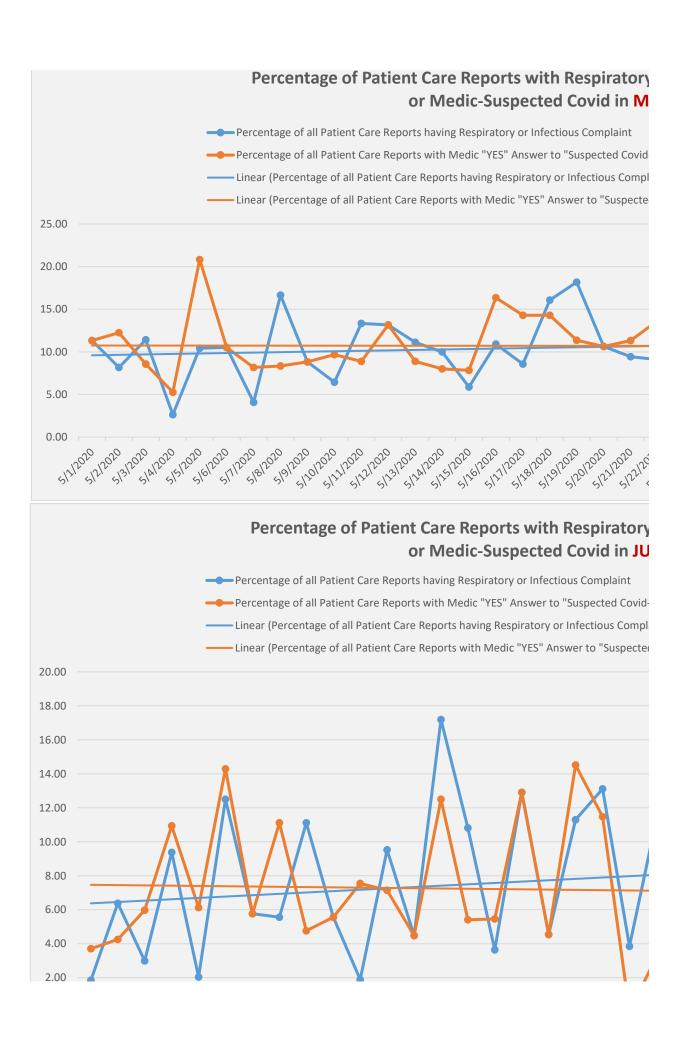
1 1/24/2021 1/29/2021 2/3/2021

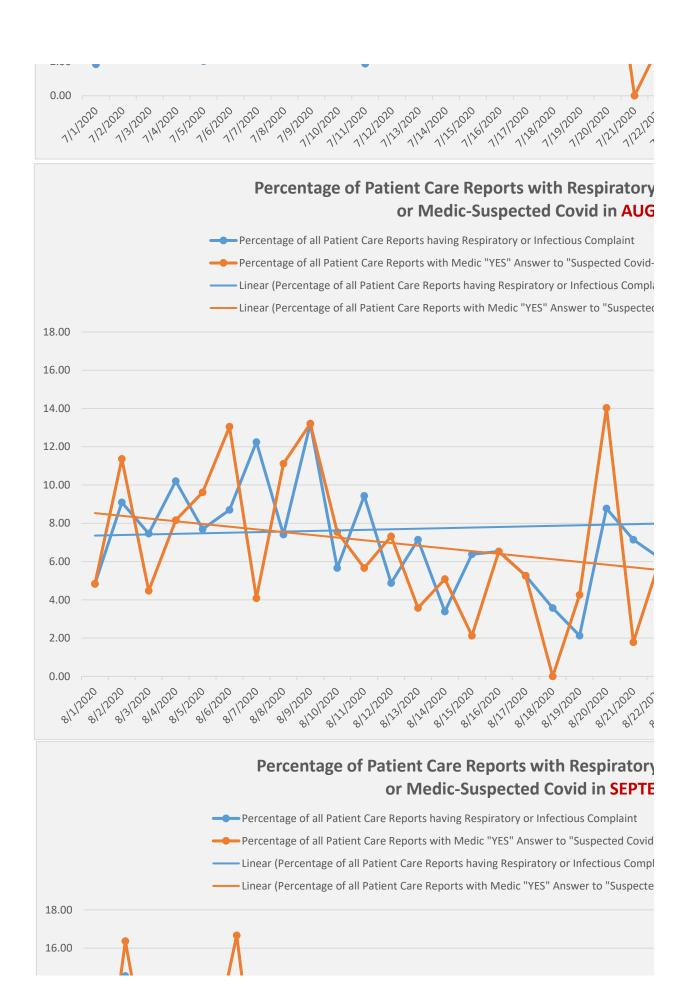


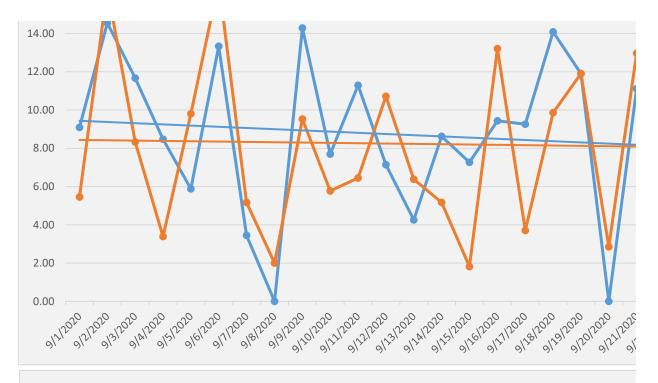
Percentage of Patient Care Reports with Respiratory or Medic-Suspected Covid in JU



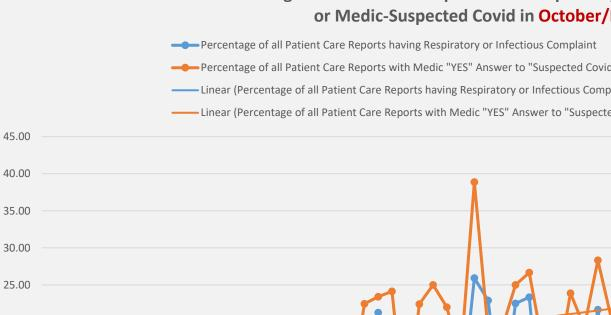


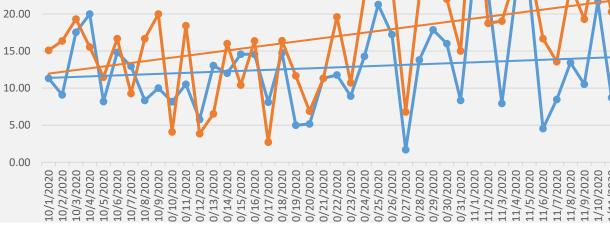












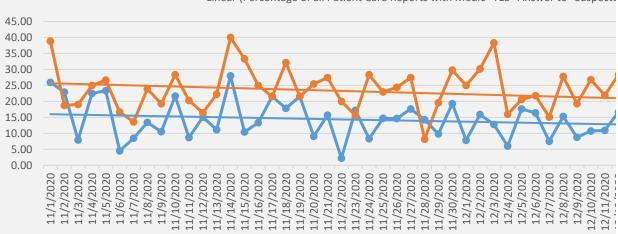
Percentage of Patient Care Reports with Respiratory or Medic-Suspected Covid in November

Percentage of all Patient Care Reports having Respiratory or Infectious Complaint

Percentage of all Patient Care Reports with Medic "YES" Answer to "Suspected Covic

Linear (Percentage of all Patient Care Reports having Respiratory or Infectious Comp

Linear (Percentage of all Patient Care Reports with Medic "YES" Answer to "Suspected and Description of the Patient Care Reports with Medic "YES" Answer to "Suspected and Description of the Patient Care Reports with Medic "YES" Answer to "Suspected and Description of the Patient Care Reports with Medic "YES" Answer to "Suspected and Description of the Patient Care Reports with Medic "YES" Answer to "Suspected and Description of the Patient Care Reports with Medic "YES" Answer to "Suspected and Description of the Patient Care Reports with Medic "YES" Answer to "Suspected and Description of the Patient Care Reports with Medic "YES" Answer to "Suspected and Description of the Patient Care Reports with Medic "YES" Answer to "Suspected and Description of the Patient Care Reports with Medic "YES" Answer to "Suspected and Description of the Patient Care Reports with Medic "YES" Answer to "Suspected and Description of the Patient Care Reports with Medic "YES" Answer to "Suspected and Description of the Patient Care Reports with Medic "YES" Answer to "Suspected and Description of the Patient Care Reports with Medic "YES" Answer to "Suspected and Description of the Patient Care Reports with Medic "YES" Answer to "Suspected and Description of the Patient Care Reports with Medic "YES" Answer to "Suspected and Description of the Patient Care Reports with Medic "YES" Answer to "Suspected and Description of the Patient Care Reports with Medic "YES" Answer to "Suspected and Description of the Patient Care Reports with Medic "YES" Answer to "Suspected Answer to "Suspected Answer to "YES" Answer to "Suspected Answer to "YES" Answer to "Suspected Answer to "YES" Ans



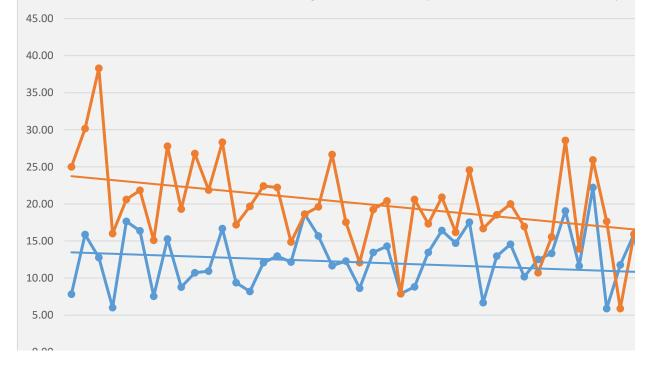
Percentage of Patient Care Reports with Respirator or Medic-Suspected Covid in December

Percentage of all Patient Care Reports having Respiratory or Infectious Complaint

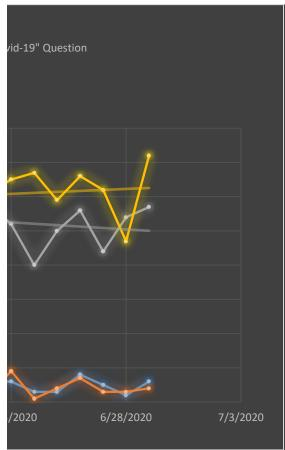
Percentage of all Patient Care Reports with Medic "YES" Answer to "Suspected Coving Percentage of all Patient Care Reports with Medic "YES" Answer to "Suspected Coving Percentage of all Patient Care Reports with Medic "YES" Answer to "Suspected Coving Percentage of all Patient Care Reports with Medic "YES" Answer to "Suspected Coving Percentage of All Patient Care Reports with Medic "YES" Answer to "Suspected Coving Percentage of All Patient Care Reports with Medic "YES" Answer to "Suspected Coving Percentage of All Patient Care Reports with Medic "YES" Answer to "Suspected Coving Percentage of All Patient Care Reports with Medic "YES" Answer to "Suspected Coving Percentage of All Patient Care Reports with Medic "YES" Answer to "Suspected Coving Percentage of All Patient Care Reports with Medic "YES" Answer to "Suspected Coving Percentage of All Patient Care Reports with Medic "YES" Answer to "Suspected Coving Percentage of All Patient Care Reports with Medic "YES" Answer to "Suspected Coving Percentage of All Patient Care Reports with Medic "YES" Answer to "Suspected Coving Percentage of All Patient Care Reports with Medic "YES" Answer to "Suspected Care Reports with Medic "YES" Answer to "YES" Answer

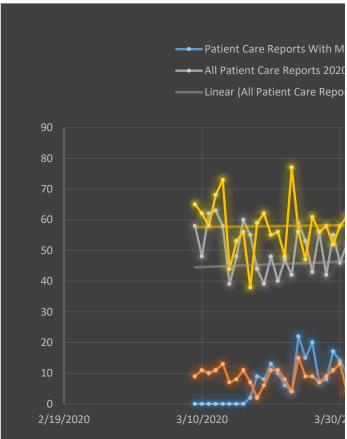
Linear (Percentage of all Patient Care Reports having Respiratory or Infectious Com

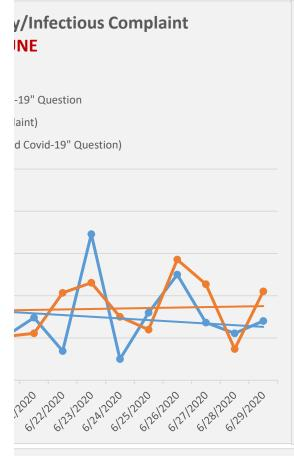
Linear (Percentage of all Patient Care Reports with Medic "YES" Answer to "Suspect

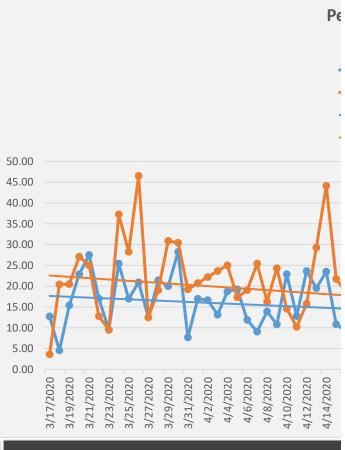


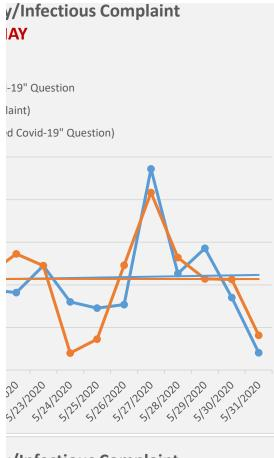
|--|

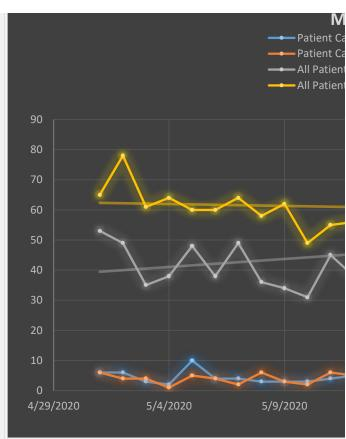


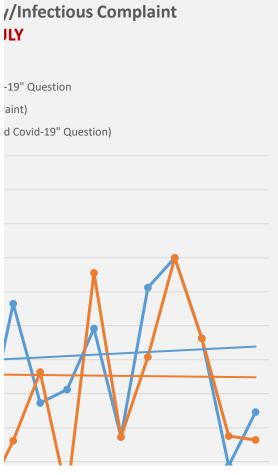


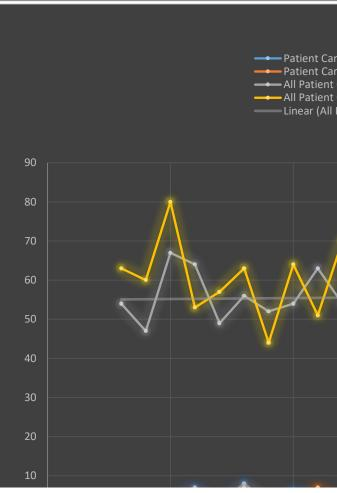


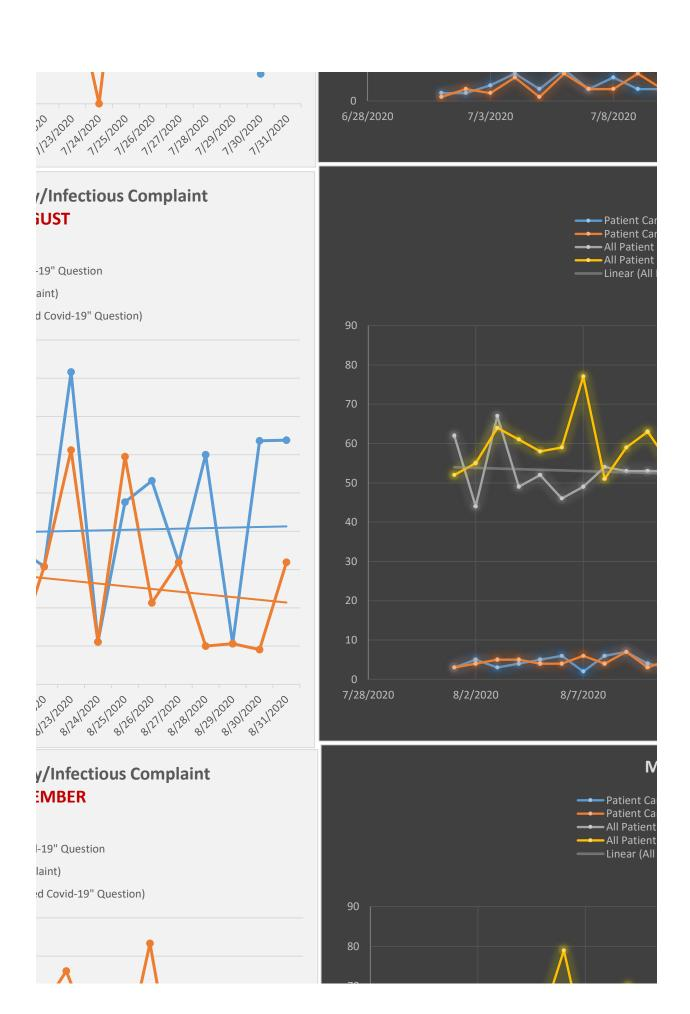




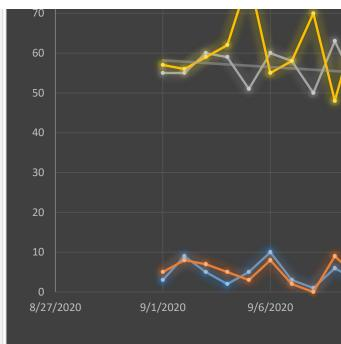










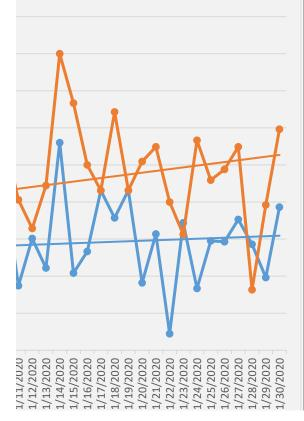


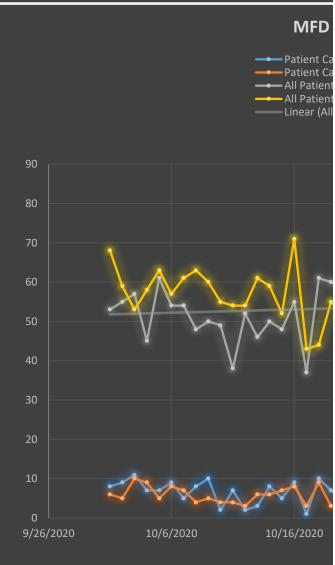
y/Infectious Complaint November

d-19" Question

olaint)

ed Covid-19" Question)



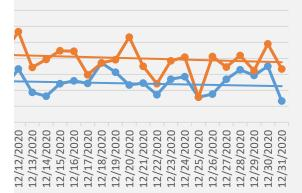


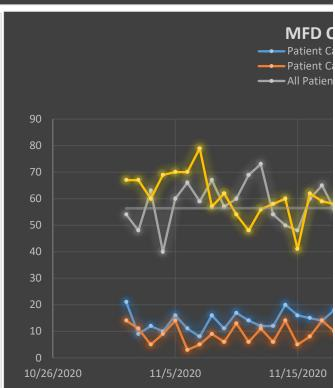
y/Infectious Complaint //December

d-19" Question

plaint)

ed Covid-19" Question)



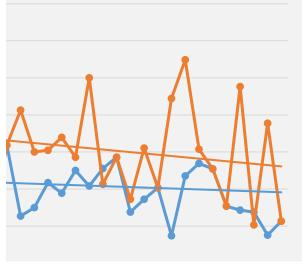


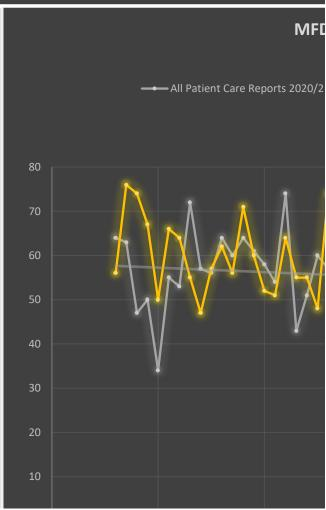
y/Infectious Complaint er/January

id-19" Question

plaint)

ted Covid-19" Question)



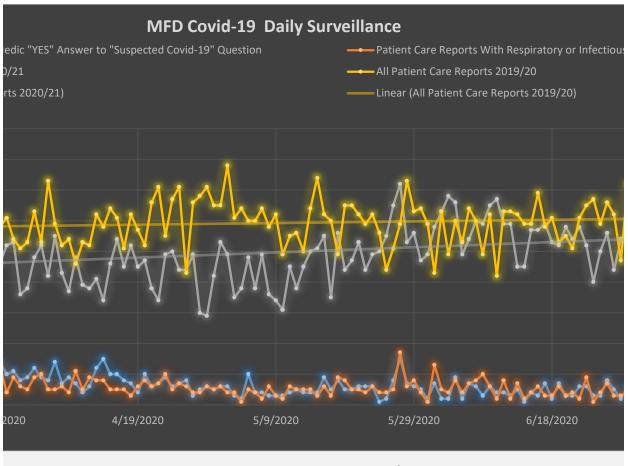


1/12/2021 1/13/2021 1/14/2021 1/15/2021 1/15/2021 1/19/2021 1/21/2021 1/22/2021 1/24/2021 1/24/2021 1/25/2021 1/25/2021 1/25/2021 1/25/2021 1/25/2021 1/26/2021 1/29/2021 1/29/2021

11/25/2020

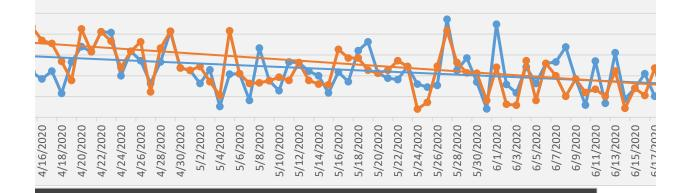
12/5/2020

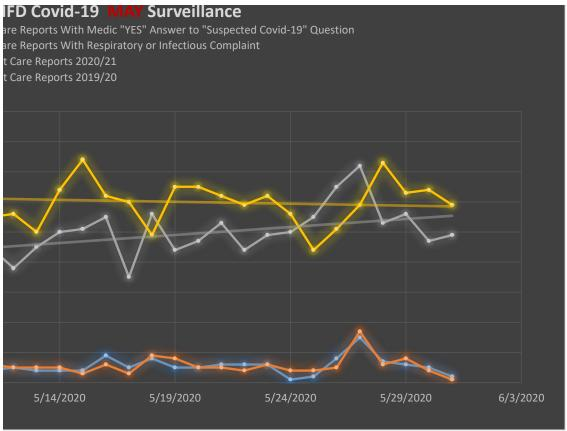
12/15/2020

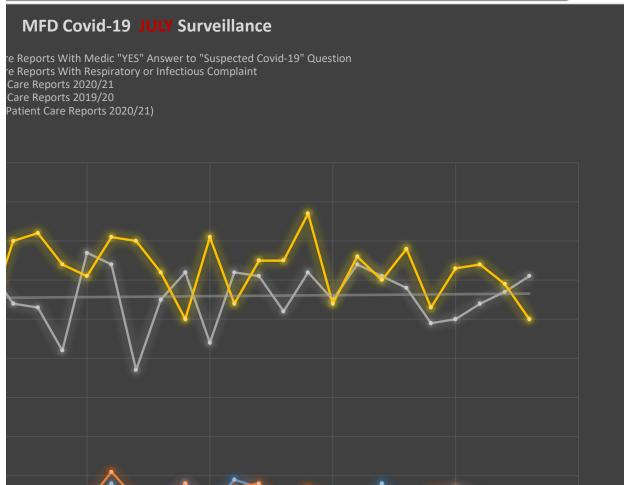


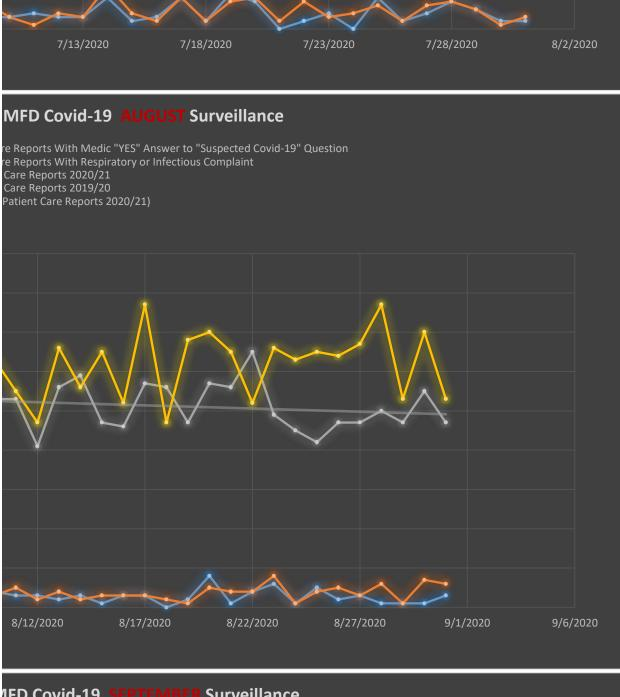


- Percentage of all Patient Care Reports having Respiratory or Infectious Complaint
- Percentage of all Patient Care Reports with Medic "YES" Answer to "Suspected Covid-19" Question
- Linear (Percentage of all Patient Care Reports having Respiratory or Infectious Complaint)
 - Linear (Percentage of all Patient Care Reports with Medic "YES" Answer to "Suspected Covid-19" Question)



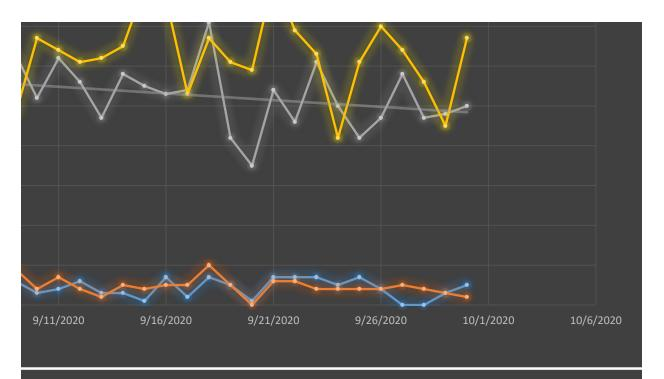






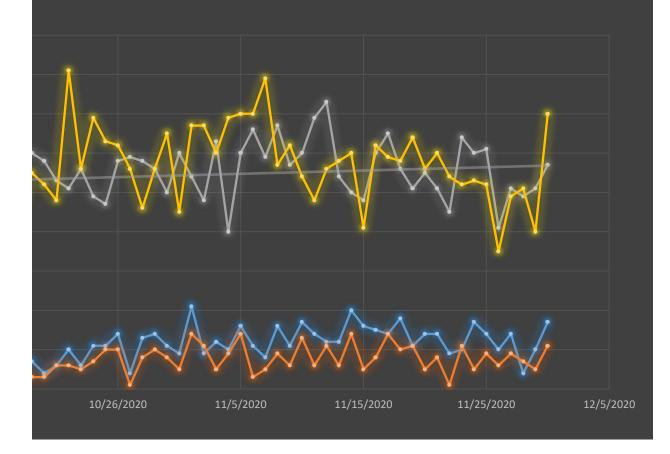
IFD Covid-19 **SEPTEMBER** Surveillance

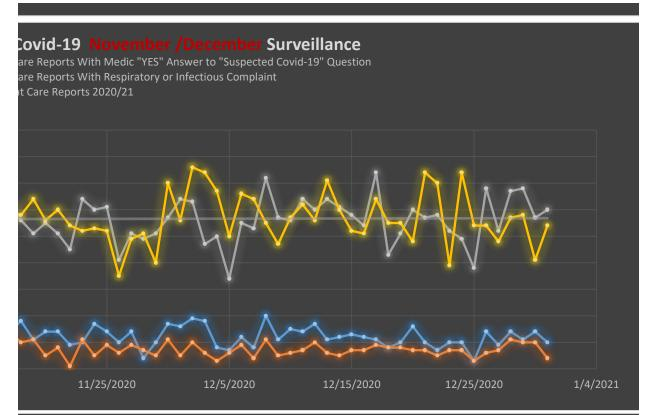
re Reports With Medic "YES" Answer to "Suspected Covid-19" Question re Reports With Respiratory or Infectious Complaint Care Reports 2020/21 Care Reports 2019/20
Patient Care Reports 2020/21)

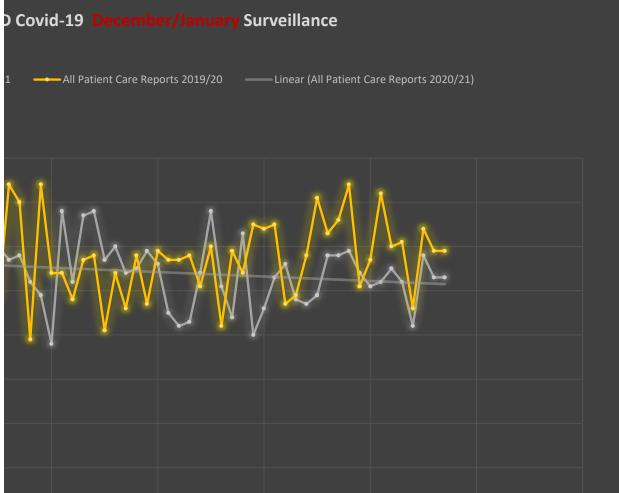


Covid-19 October/November Surveillance

are Reports With Medic "YES" Answer to "Suspected Covid-19" Question are Reports With Respiratory or Infectious Complaint t Care Reports 2020/21 t Care Reports 2019/20 I Patient Care Reports 2020/21)







12/25/2020 1/4/2021 1/14/2021 1/24/2021 2/3/2021 2/13/202:

