| Date | Patient Care Reports With Medic "YES" Answer to "Suspected Covid- 19" Question | Patient Care Reports With Respiratory or Infectious Complaint | All Patient Care Reports 2020 | All Patient Care Reports 2019 | Percent Change in Patient Care Reports 2019-2020 |
|-----------|--|---|--|--|--|
| 3/9/2020 | 0 | 9 | 58 | 65 | -10.8% |
| 3/10/2020 | 0 | 11 | 48 | 62 | -22.6% |
| 3/11/2020 | 0 | 10 | 62 | 58 | 6.9% |
| 3/12/2020 | 0 | 11 | 63 | 68 | -7.4% |
| 3/13/2020 | 0 | 13 | 58 | 73 | -20.5% |
| 3/14/2020 | 0 | 7 | 39 | 44 | -11.4% |
| 3/15/2020 | 0 | 8 | 48 | 53 | -9.4% |
| 3/16/2020 | 0 | 11 | 60 | 56 | 7.1% |
| 3/17/2020 | 2 | 7 | 55 | 38 | 44.7% |
| 3/18/2020 | 9 | 2 | 44 | 59 | -25.4% |
| 3/19/2020 | 8 | 6 | 39 | 62 | -37.1% |
| 3/20/2020 | 13 | 11 | 48 | 55 | -12.7% |
| 3/21/2020 | 10 | 11 | 40 | 56 | -28.6% |
| 3/22/2020 | 6 | 8 | 47 | 48 | -2.1% |
| 3/23/2020 | 4 | 4 | 42 | 77 | -45.5% |
| 3/24/2020 | 22 | 15 | 59 | 56 | 5.4% |
| 3/25/2020 | 15 | 9 | 53 | 47 | 12.8% |
| 3/26/2020 | 20 | 9 | 43 | 61 | -29.5% |
| 3/27/2020 | 7 | 7 | 56 | 56 | 0.0% |
| 3/28/2020 | 8 | 9 | 42 | 58 | -27.6% |
| 3/29/2020 | 17 | 11 | 55 | 52 | 5.8% |
| 3/30/2020 | 14 | 13 | 46 | 58 | -20.7% |
| 3/31/2020 | 10 | 4 | 52 | 61 | -14.8% |
| 4/1/2020 | 11 | 9 | 53 | 54 | -1.9% |
| 4/2/2020 | 8 | 6 | 36 | 51 | -29.4% |
| 4/3/2020 | 9 | 5 | 38 | 53 | -28.3% |
| 4/4/2020 | 12 | 9 | 48 | 63 | -23.8% |
| 4/5/2020 | 9 | 10 | 52 | 53 | -1.9% |
| 4/6/2020 | 8 | 5 | 42 | 73 | -42.5% |
| 4/7/2020 | 14 | 5 | 55 | 59 | -6.8% |
| 4/8/2020 | 7 | 6 | 43 | 52 | -17.3% |
| 4/9/2020 | 9 | 4 | 37 | 54 | -31.5% |
| 4/10/2020 | 7 | 11 | 48 | 46 | 4.3% |
| 4/11/2020 | 4 | 5 | 39 | 53 | -26.4% |
| 4/12/2020 | 6 | 9 | 38 | 52 | -26.9% |
| 4/13/2020 | 12 | 8 | 41 | 62 | -33.9% |
| 4/14/2020 | 15 | 8 | 34 | 58 | -41.4% |
| 4/15/2020 | 10 | 5 | 46 | 64 | -28.1% |
| 4/16/2020 | 10 | 5 | 54 | 61 | -11.5% |

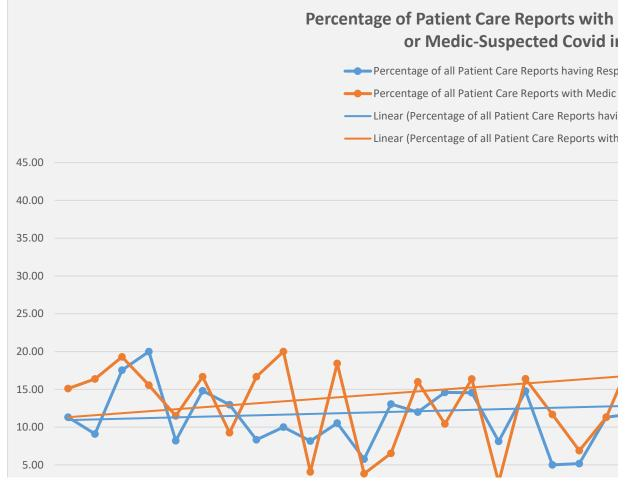
| 4/17/2020 | 8 | 5 | 45 | 51 | -11.8% |
|-----------|----|----|----------|------------------|--------|
| 4/18/2020 | 7 | 3 | 52 | 62 | -16.1% |
| 4/19/2020 | 4 | 6 | 45 | 57 | -21.1% |
| 4/20/2020 | 10 | 8 | 47 | 52 | -9.6% |
| 4/21/2020 | 6 | 6 | 38 | 66 | -42.4% |
| 4/22/2020 | 7 | 7 | 34 | 71 | -52.1% |
| | | | | | |
| 4/23/2020 | 9 | 10 | 49 | 55 6 7 | -10.9% |
| 4/24/2020 | 6 | 5 | 50 | 67 | -25.4% |
| 4/25/2020 | 7 | 7 | 44 | 71 | -38.0% |
| 4/26/2020 | 8 | 6 | 44 | 43 | 2.3% |
| 4/27/2020 | 3 | 4 | 49 | 66 | -25.8% |
| 4/28/2020 | 5 | 4 | 30 | 68 | -55.9% |
| 4/29/2020 | 6 | 6 | 29 | 71 | -59.2% |
| 4/30/2020 | 5 | 5 | 42 | 65 | -35.4% |
| 5/1/2020 | 6 | 6 | 53 | 65 | -18.5% |
| 5/2/2020 | 6 | 4 | 49 | 78 | -37.2% |
| 5/3/2020 | 3 | 4 | 35 | 61 | -42.6% |
| 5/4/2020 | 2 | 1 | 38 | 64 | -40.6% |
| 5/5/2020 | 10 | 5 | 48 | 60 | -20.0% |
| 5/6/2020 | 4 | 4 | 38 | 60 | -36.7% |
| | | | | 64 | |
| 5/7/2020 | 4 | 2 | 49 | | -23.4% |
| 5/8/2020 | 3 | 6 | 36 | 58 | -37.9% |
| 5/9/2020 | 3 | 3 | 34 | 62 | -45.2% |
| 5/10/2020 | 3 | 2 | 31 | 49 | -36.7% |
| 5/11/2020 | 4 | 6 | 45 | 55 | -18.2% |
| 5/12/2020 | 5 | 5 | 38 | 56 | -32.1% |
| 5/13/2020 | 4 | 5 | 45 | 50 | -10.0% |
| 5/14/2020 | 4 | 5 | 50 | 64 | -21.9% |
| 5/15/2020 | 4 | 3 | 51 | 74 | -31.1% |
| 5/16/2020 | 9 | 6 | 55 | 62 | -11.3% |
| 5/17/2020 | 5 | 3 | 35 | 60 | -41.7% |
| 5/18/2020 | 8 | 9 | 56 | 49 | 14.3% |
| 5/19/2020 | 5 | 8 | 44 | 65 | -32.3% |
| 5/20/2020 | 5 | 5 | 47 | 65 | -27.7% |
| 5/21/2020 | 6 | 5 | 53 | 62 | -14.5% |
| 5/22/2020 | 6 | 4 | 44 | 59 | -25.4% |
| 5/23/2020 | 6 | 6 | 49 | 62 | -21.0% |
| 5/24/2020 | 1 | | 50 | 56 | |
| | | 4 | | | -10.7% |
| 5/25/2020 | 2 | 4 | 55 65 | 44 | 25.0% |
| 5/26/2020 | 8 | 5 | 65 | 51 | 27.5% |
| 5/27/2020 | 15 | 17 | 72 | 59 | 22.0% |
| 5/28/2020 | 7 | 6 | 53 | 73 | -27.4% |
| 5/29/2020 | 6 | 8 | 56 | 63 | -11.1% |
| 5/30/2020 | 5 | 4 | 47 | 64 | -26.6% |
| 5/31/2020 | 2 | 1 | 49 | 59 | -16.9% |
| 6/1/2020 | 7 | 13 | 58 | 43 | 34.9% |
| 6/2/2020 | 2 | 5 | 63 | 63 | 0.0% |
| | | | | | |

| 6/3/2020 | 2 | 4 | 68 | 49 | 38.8% |
|-----------|---|----|----|----|--------|
| 6/4/2020 | 9 | 8 | 66 | 60 | 10.0% |
| | | | | | |
| 6/5/2020 | 2 | 4 | 49 | 53 | -7.5% |
| 6/6/2020 | 7 | 7 | 54 | 64 | -15.6% |
| 6/7/2020 | 6 | 8 | 60 | 60 | 0.0% |
| 6/8/2020 | 3 | 10 | 59 | 49 | 20.4% |
| | | | | | |
| 6/9/2020 | 6 | 6 | 65 | 62 | 4.8% |
| 6/10/2020 | 4 | 2 | 67 | 42 | 59.5% |
| 6/11/2020 | 4 | 8 | 59 | 63 | -6.3% |
| 6/12/2020 | 3 | 2 | 59 | 63 | -6.3% |
| 6/13/2020 | 5 | 7 | 45 | 62 | -27.4% |
| | | | | | |
| 6/14/2020 | 1 | 2 | 45 | 59 | -23.7% |
| 6/15/2020 | 4 | 4 | 57 | 59 | -3.4% |
| 6/16/2020 | 3 | 6 | 57 | 69 | -17.4% |
| 6/17/2020 | 7 | 3 | 59 | 58 | 1.7% |
| 6/18/2020 | 2 | 3 | 53 | 61 | -13.1% |
| | | | | | |
| 6/19/2020 | 7 | 6 | 52 | 53 | -1.9% |
| 6/20/2020 | 3 | 3 | 58 | 55 | 5.5% |
| 6/21/2020 | 3 | 4 | 54 | 51 | 5.9% |
| 6/22/2020 | 6 | 2 | 58 | 61 | -4.9% |
| 6/23/2020 | 6 | 9 | 52 | 65 | -20.0% |
| | | | | | |
| 6/24/2020 | 3 | 1 | 40 | 67 | -40.3% |
| 6/25/2020 | 3 | 4 | 50 | 59 | -15.3% |
| 6/26/2020 | 8 | 7 | 56 | 66 | -15.2% |
| 6/27/2020 | 5 | 3 | 44 | 62 | -29.0% |
| 6/28/2020 | 2 | 3 | 54 | 47 | 14.9% |
| | | | | | |
| 6/29/2020 | 6 | 4 | 57 | 72 | -20.8% |
| 6/30/2020 | 2 | 2 | 72 | 63 | 14.3% |
| 7/1/2020 | 2 | 1 | 54 | 63 | -14.3% |
| 7/2/2020 | 2 | 3 | 47 | 60 | -21.7% |
| 7/3/2020 | Δ | 2 | 67 | 80 | -16.3% |
| | 7 | | | | |
| 7/4/2020 | 7 | 6 | 64 | 53 | 20.8% |
| 7/5/2020 | 3 | 1 | 49 | 57 | -14.0% |
| 7/6/2020 | 8 | 7 | 56 | 63 | -11.1% |
| 7/7/2020 | 3 | 3 | 52 | 44 | 18.2% |
| 7/8/2020 | 6 | 3 | 54 | 64 | -15.6% |
| | | | | | |
| 7/9/2020 | 3 | 7 | 63 | 51 | 23.5% |
| 7/10/2020 | 3 | 3 | 54 | 70 | -22.9% |
| 7/11/2020 | 4 | 1 | 53 | 72 | -26.4% |
| 7/12/2020 | 3 | 4 | 42 | 64 | -34.4% |
| 7/13/2020 | 3 | 3 | 67 | 61 | 9.8% |
| | | | | | |
| 7/14/2020 | 8 | 11 | 64 | 71 | -9.9% |
| 7/15/2020 | 2 | 4 | 37 | 70 | -47.1% |
| 7/16/2020 | 3 | 2 | 55 | 62 | -11.3% |
| 7/17/2020 | 8 | 8 | 62 | 50 | 24.0% |
| 7/18/2020 | 2 | 2 | 44 | 71 | -38.0% |
| | | | | | |
| 7/19/2020 | 9 | 7 | 62 | 54 | 14.8% |
| | | | | | |

| 7/20/2020 | 7 | 8 | 61 | 65 | -6.2% |
|---------------|---|---|----|--------|--------|
| 7/21/2020 | 0 | 2 | 52 | 65 | -20.0% |
| | 2 | 7 | | | |
| 7/22/2020 | | | 62 | 77 | -19.5% |
| 7/23/2020 | 4 | 3 | 55 | 54 | 1.9% |
| 7/24/2020 | 0 | 4 | 64 | 66 | -3.0% |
| 7/25/2020 | 8 | 6 | 61 | 60 | 1.7% |
| 7/26/2020 | 2 | 2 | 58 | 68 | -14.7% |
| 7/27/2020 | 4 | 6 | 49 | 53 | -7.5% |
| 7/28/2020 | 7 | 7 | 50 | 63 | -20.6% |
| | | | | | |
| 7/29/2020 | 5 | 5 | 54 | 64 | -15.6% |
| 7/30/2020 | 2 | 1 | 57 | 59 | -3.4% |
| 7/31/2020 | 2 | 3 | 61 | 50 | 22.0% |
| 8/1/2020 | 3 | 3 | 62 | 52 | 19.2% |
| 8/2/2020 | 5 | 4 | 44 | 55 | -20.0% |
| 8/3/2020 | 3 | 5 | 67 | 64 | 4.7% |
| 8/4/2020 | 4 | 5 | 49 | 61 | -19.7% |
| | | | | | |
| 8/5/2020 | 5 | 4 | 52 | 58 | -10.3% |
| 8/6/2020 | 6 | 4 | 46 | 59 | -22.0% |
| 8/7/2020 | 2 | 6 | 49 | 77 | -36.4% |
| 8/8/2020 | 6 | 4 | 54 | 51 | 5.9% |
| 8/9/2020 | 7 | 7 | 53 | 59 | -10.2% |
| 8/10/2020 | 4 | 3 | 53 | 63 | -15.9% |
| 8/11/2020 | 3 | 5 | 53 | 55 | -3.6% |
| | | | | | |
| 8/12/2020 | 3 | 2 | 41 | 47 | -12.8% |
| 8/13/2020 | 2 | 4 | 56 | 66 | -15.2% |
| 8/14/2020 | 3 | 2 | 59 | 56 | 5.4% |
| 8/15/2020 | 1 | 3 | 47 | 65 | -27.7% |
| 8/16/2020 | 3 | 3 | 46 | 52 | -11.5% |
| 8/17/2020 | 3 | 3 | 57 | 77 | -26.0% |
| 8/18/2020 | 0 | 2 | 56 | 47 | 19.1% |
| | | | | 68 | |
| 8/19/2020 | 2 | 1 | 47 | | -30.9% |
| 8/20/2020 | 8 | 5 | 57 | 70 | -18.6% |
| 8/21/2020 | 1 | 4 | 56 | 65 | -13.8% |
| 8/22/2020 | 4 | 4 | 65 | 52 | 25.0% |
| 8/23/2020 | 6 | 8 | 49 | 66 | -25.8% |
| 8/24/2020 | 1 | 1 | 45 | 63 | -28.6% |
| 8/25/2020 | 5 | 4 | 42 | 65 | -35.4% |
| 8/26/2020 | 2 | 5 | 47 | 64 | -26.6% |
| | | | | | |
| 8/27/2020 | 3 | 3 | 47 | 67 | -29.9% |
| 8/28/2020 | 1 | 6 | 50 | 77 | -35.1% |
| 8/29/2020 | 1 | 1 | 47 | 53 | -11.3% |
| 8/30/2020 | 1 | 7 | 55 | 70 | -21.4% |
| 8/31/2020 | 3 | 6 | 47 | 53 | -11.3% |
| 9/1/2020 | 3 | 5 | 55 | 57 | -3.5% |
| 9/2/2020 | 9 | 8 | 55 | 56 | -1.8% |
| | | 7 | | | |
| 9/3/2020 | 5 | | 60 | 59 | 1.7% |
| 9/4/2020 | 2 | 5 | 59 | 62 | -4.8% |
| | | | | | |

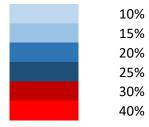
| 9/5/2020 | 5 | 3 | 51 | 79 | -35.4% |
|--------------|---------|--------|----------------------|----------|--------------------|
| 9/6/2020 | 10 | 8 | 60 | 55 | 9.1% |
| 9/7/2020 | 3 | 2 | 58 | 58 | 0.0% |
| 9/8/2020 | 1 | 0 | 50 | 70 | -28.6% |
| 9/9/2020 | 6 | 9 | 63 | 48 | 31.3% |
| 9/10/2020 | 3 | 4 | 52 | 67 | -22.4% |
| 9/11/2020 | 4 | 7 | 62 | 64 | -3.1% |
| 9/12/2020 | 6 | 4 | 56 | 61 | -8.2% |
| 9/13/2020 | 3 | 2 | 47 | 62 | -24.2% |
| 9/14/2020 | 3 | 5 | 58 | 65 | -10.8% |
| 9/15/2020 | 1 | 4 | 55 | 80 | -31.3% |
| 9/16/2020 | 7 | 5 | 53 | 77 | -31.2% |
| 9/17/2020 | 2 | 5 | 54 | 53 | 1.9% |
| 9/18/2020 | 7 | 10 | 71 | 67 | 6.0% |
| 9/19/2020 | 5 | 5 | 42 | 61 | -31.1% |
| 9/20/2020 | 1 | 0 | 35 | 59 | -40.7% |
| 9/21/2020 | 7 | 6 | 54 | 82 | -34.1% |
| 9/22/2020 | 7 | 6 | 46 | 69 | -33.3% |
| 9/23/2020 | 7 | 4 | 61 | 63 | -3.2% |
| 9/24/2020 | 5 | 4 | 50 | 42 | 19.0% |
| 9/25/2020 | 7 | 4 | 42 | 61 | -31.1% |
| 9/26/2020 | 4 | 4 | 47 | 70 | -32.9% |
| 9/27/2020 | 0 | 5 | 58 | 64 | -9.4% |
| 9/28/2020 | 0 | 4 | 47 | 56 | -16.1% |
| 9/29/2020 | 3 | 3 | 48 | 45 | 6.7% |
| 9/30/2020 | 5 | 2 | 50 | 67 | -25.4% |
| 10/1/2020 | 8 | 6 | 53 | 68 | -22.1% |
| 10/2/2020 | 9 | 5 | 55 | 59 | -6.78% |
| 10/3/2020 | 11 | 10 | 57 | 53 | 7.55% |
| 10/4/2020 | 7 | 9 | 45 | 58 | -22.41% |
| 10/5/2020 | 7 | 5 | 61 | 63 | -3.17% |
| 10/6/2020 | 9 | 8 | 54 | 57 | -5.26% |
| 10/7/2020 | 5 | 7 | 54 | 61 | -11.48% |
| 10/8/2020 | 8 | 4 | 48 | 63 | -23.81% |
| 10/9/2020 | 10 | 5 | 50 | 60 | -16.67% |
| 10/10/2020 | 2 | 4 | 49 | 55 | -10.91% |
| 10/11/2020 | 7 | 4 | 38 | 54 | -29.63% |
| 10/11/2020 | 2 | 3 | 52 | 54 | -3.70% |
| 10/12/2020 | 3 | 6 | 46 | 61 | -24.59% |
| 10/13/2020 | 8 | 6 | 50 | 59 | -15.25% |
| 10/15/2020 | 5 | 7 | 48 | 52 | -13.23% -7.69% |
| 10/15/2020 | 9 | 8 | 4 8 55 | 71 | -22.54% |
| 10/16/2020 | 9 1 | 3 | 33 37 | 43 | -22.54% -13.95% |
| 10/17/2020 | 10 | 9 | 61 | 43 44 | -13.95% 38.64% |
| 10/18/2020 | 10 7 | 3 | 60 | 55 | 38.64% 9.09% |
| 10/19/2020 | 4 | 3 | 58 | 55 52 | 9.09% 11.54% |
| 10/20/2020 | 6 | 5 6 | 53 | 48 | 10.42% |
| 10, 21, 2020 | U | U | <i>J J</i> | 40 | 10.42/0 |
| | | | | | |

| 10/22/2020 | 10 | 6 | 51 | 81 | -37.04% |
|------------|----|----|----|----|---------|
| 10/23/2020 | 6 | 5 | 56 | 56 | 0.00% |
| 10/24/2020 | 11 | 7 | 49 | 69 | -28.99% |
| 10/25/2020 | 11 | 10 | 47 | 63 | -25.40% |
| 10/26/2020 | 14 | 10 | 58 | 62 | -6.45% |
| 10/27/2020 | 4 | 1 | 59 | 56 | 5.36% |
| 10/28/2020 | 13 | 8 | 58 | 46 | 26.09% |
| 10/29/2020 | 14 | 10 | 56 | 56 | 0.00% |
| 10/30/2020 | 11 | 8 | 50 | 65 | -23.08% |
| 10/31/2020 | 9 | 5 | 60 | 45 | 33.33% |
| 11/1/2020 | 21 | 14 | 54 | 67 | -19.40% |
| 11/2/2020 | 9 | 11 | 48 | 67 | -28.36% |
| 11/3/2020 | 12 | 5 | 63 | 60 | 5.00% |
| 11/4/2020 | 10 | 9 | 40 | 69 | -42.03% |
| 11/5/2020 | 16 | 14 | 60 | 70 | -14.29% |
| 11/6/2020 | 11 | 3 | 66 | 70 | -5.71% |
| 11/7/2020 | 8 | 5 | 59 | 79 | -25.32% |
| 11/8/2020 | 16 | 9 | 67 | 57 | 17.54% |
| 11/9/2020 | 11 | 6 | 57 | 62 | -8.06% |
| 11/10/2020 | 17 | 13 | 60 | 54 | 11.11% |
| 11/11/2020 | 14 | 6 | 69 | 48 | 43.75% |
| 11/12/2020 | 12 | 11 | 73 | 56 | 30.36% |
| | | | | | |



2017 120 15 120 15 120 16 120 17 120 18 120

| Percentage of all Patient Care Reports having Respiratory or Infectious Complaint | Percentage of all Patient Care Reports with Medic "YES" Answer to "Suspected Covid- 19" Question |
|--|--|
| 15.52 | 0.00 |
| 22.92 | 0.00 |
| 16.13 | 0.00 |
| 17.46 | 0.00 |
| 22.41 | 0.00 |
| 17.95 | 0.00 |
| 16.67 | 0.00 |
| 18.33 | 0.00 |
| 12.73 | 3.64 |
| 4.55 | 20.45 |
| 15.38 | 20.51 |
| 22.92 | 27.08 |
| 27.50 | 25.00 |
| 17.02 | 12.77 |
| 9.52 | 9.52 |
| 25.42 | 37.29 |
| 16.98 | 28.30 |
| 20.93 | 46.51 |
| 12.50 | 12.50 |
| 21.43 | 19.05 |
| 20.00 | 30.91 |
| 28.26 | 30.43 |
| 7.69 | 19.23 |
| 16.98 | 20.75 |
| 16.67 | 22.22 |
| 13.16 | 23.68 |
| 18.75 | 25.00 |
| 19.23 | 17.31 |
| 11.90 | 19.05 |
| 9.09 | 25.45 |
| 13.95 | 16.28 |
| 10.81 | 24.32 |
| 22.92 | 14.58 |
| 12.82 | 10.26 |
| 23.68 | 15.79 |
| 19.51 | 29.27 |
| 23.53 | 44.12 |
| 10.87 | 21.74 |
| 9.26 | 18.52 |



-12.1% Average Overall Daily Decrease in
-10.6% Average March Daily Decrease in C
-24.9% Average April Daily Decrease in Ca
-20.3% Average May Daily Decrease in Cal
-1.9% Average June Daily Change in Calls
-8.3% Average July Daily Change in Calls
-14.2% Average August Daily Change in Ca
-12.9% Average September Daily Change in Ca
-7.1% Average October Daily Change in C
-3.0% Average November Daily Change i

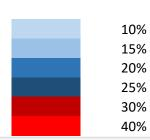
| 11.11 | 17.78 |
|-------|-------|
| 5.77 | 13.46 |
| 13.33 | 8.89 |
| 17.02 | 21.28 |
| 15.79 | 15.79 |
| 20.59 | 20.59 |
| 20.41 | 18.37 |
| 10.00 | 12.00 |
| 15.91 | 15.91 |
| 13.64 | 18.18 |
| 8.16 | 6.12 |
| 13.33 | 16.67 |
| 20.69 | 20.69 |
| 11.90 | 11.90 |
| 11.32 | 11.32 |
| 8.16 | 12.24 |
| 11.43 | 8.57 |
| 2.63 | 5.26 |
| 10.42 | 20.83 |
| 10.53 | 10.53 |
| 4.08 | 8.16 |
| 16.67 | 8.33 |
| | |
| 8.82 | 8.82 |
| 6.45 | 9.68 |
| 13.33 | 8.89 |
| 13.16 | 13.16 |
| 11.11 | 8.89 |
| 10.00 | 8.00 |
| 5.88 | 7.84 |
| 10.91 | 16.36 |
| 8.57 | 14.29 |
| 16.07 | 14.29 |
| 18.18 | 11.36 |
| 10.64 | 10.64 |
| 9.43 | 11.32 |
| 9.09 | 13.64 |
| 12.24 | 12.24 |
| 8.00 | 2.00 |
| 7.27 | 3.64 |
| 7.69 | 12.31 |
| 23.61 | 20.83 |
| 11.32 | 13.21 |
| 14.29 | 10.71 |
| 8.51 | 10.64 |
| 2.04 | 4.08 |
| 22.41 | 12.07 |
| 7.94 | 3.17 |
| | |

| 5.88 | 2.94 |
|---------------|---------------|
| 12.12 | 13.64 |
| 8.16 | 4.08 |
| 12.96 | 12.96 |
| 13.33 | 10.00 |
| 16.95 | 5.08 |
| 9.23 | 9.23 |
| 2.99 | 5.97 |
| 13.56 | 6.78 |
| 3.39 | 5.08 |
| 15.56 | 11.11 |
| 4.44 | 2.22 |
| 7.02 10.53 | 7.02 5.26 |
| 5.08 | 11.86 |
| 5.66 | 3.77 |
| 11.54 | 13.46 |
| 5.17 | 5.17 |
| 7.41 | 5.56 |
| 3.45 | 10.34 |
| 17.31 | 11.54 |
| 2.50 | 7.50 |
| 8.00 | 6.00 |
| 12.50 | 14.29 |
| 6.82 | 11.36 |
| 5.56 | 3.70 |
| 7.02 | 10.53 |
| 2.78 | 2.78 |
| 1.85 | 3.70 |
| 6.38 | 4.26 |
| 2.99 | 5.97 |
| 9.38 2.04 | 10.94 |
| 12.50 | 6.12 14.29 |
| 5.77 | 5.77 |
| 5.56 | 11.11 |
| 11.11 | 4.76 |
| 5.56 | 5.56 |
| 1.89 | 7.55 |
| 9.52 | 7.14 |
| 4.48 | 4.48 |
| 17.19 | 12.50 |
| 10.81 | 5.41 |
| 3.64 | 5.45 |
| 12.90 | 12.90 |
| 4.55 | 4.55 |
| 11.29 | 14.52 |

| 13.11 | 11.48 |
|-------|-------|
| 3.85 | 0.00 |
| 11.29 | 3.23 |
| 5.45 | 7.27 |
| 6.25 | 0.00 |
| 9.84 | 13.11 |
| 3.45 | 3.45 |
| 12.24 | 8.16 |
| 14.00 | 14.00 |
| 9.26 | 9.26 |
| 1.75 | 3.51 |
| 4.92 | 3.28 |
| 4.84 | 4.84 |
| 9.09 | 11.36 |
| 7.46 | 4.48 |
| 10.20 | 8.16 |
| 7.69 | 9.62 |
| 8.70 | 13.04 |
| 12.24 | 4.08 |
| 7.41 | 11.11 |
| 13.21 | 13.21 |
| 5.66 | 7.55 |
| 9.43 | 5.66 |
| 4.88 | 7.32 |
| 7.14 | 3.57 |
| 3.39 | 5.08 |
| 6.38 | 2.13 |
| 6.52 | 6.52 |
| 5.26 | 5.26 |
| 3.57 | 0.00 |
| 2.13 | 4.26 |
| 8.77 | 14.04 |
| 7.14 | 1.79 |
| 6.15 | 6.15 |
| 16.33 | 12.24 |
| 2.22 | 2.22 |
| 9.52 | 11.90 |
| 10.64 | 4.26 |
| 6.38 | 6.38 |
| 12.00 | 2.00 |
| 2.13 | 2.13 |
| 12.73 | 1.82 |
| 12.77 | 6.38 |
| 9.09 | 5.45 |
| 14.55 | 16.36 |
| 11.67 | 8.33 |
| 8.47 | 3.39 |
| | |

| 5.88 | 9.80 |
|---------------|----------------|
| 13.33 | 16.67 |
| 3.45 | 5.17 |
| 0.00 | 2.00 |
| 14.29 | 9.52 |
| 7.69 | 5.77 |
| 11.29 | 6.45 |
| 7.14 | 10.71 |
| 4.26 | 6.38 |
| 8.62 | 5.17 |
| 7.27 | 1.82 |
| 9.43 | 13.21 |
| 9.26 | 3.70 |
| 14.08 | 9.86 |
| 11.90 | 11.90 |
| 0.00 | 2.86 |
| 11.11 | 12.96 |
| 13.04 6.56 | 15.22 11.48 |
| 8.00 | 10.00 |
| 9.52 | 16.67 |
| 8.51 | 8.51 |
| 8.62 | 0.00 |
| 8.51 | 0.00 |
| 6.25 | 6.25 |
| 4.00 | 10.00 |
| 11.32 | 15.09 |
| 9.09 | 16.36 |
| 17.54 | 19.30 |
| 20.00 | 15.56 |
| 8.20 | 11.48 |
| 14.81 | 16.67 |
| 12.96 | 9.26 |
| 8.33 | 16.67 |
| 10.00 | 20.00 |
| 8.16 | 4.08 |
| 10.53 | 18.42 |
| 5.77 | 3.85 |
| 13.04 | 6.52 |
| 12.00 | 16.00 |
| 14.58 | 10.42 |
| 14.55 | 16.36 |
| 8.11 | 2.70 |
| 14.75 | 16.39 |
| 5.00 5.17 | 11.67 6.90 |
| 11.32 | 11.32 |
| 11.52 | 11.52 |

| 11.76 | 19.61 |
|-------|-------|
| 8.93 | 10.71 |
| 14.29 | 22.45 |
| 21.28 | 23.40 |
| 17.24 | 24.14 |
| 1.69 | 6.78 |
| 13.79 | 22.41 |
| 17.86 | 25.00 |
| 16.00 | 22.00 |
| 8.33 | 15.00 |
| 25.93 | 38.89 |
| 22.92 | 18.75 |
| 7.94 | 19.05 |
| 22.50 | 25.00 |
| 23.33 | 26.67 |
| 4.55 | 16.67 |
| 8.47 | 13.56 |
| 13.43 | 23.88 |
| 10.53 | 19.30 |
| 21.67 | 28.33 |
| 8.70 | 20.29 |
| 15.07 | 16.44 |
| | |



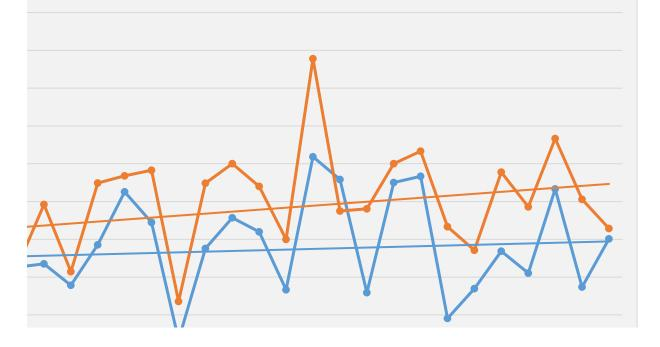
Respiratory/Infectious Complaint n October/November

piratory or Infectious Complaint

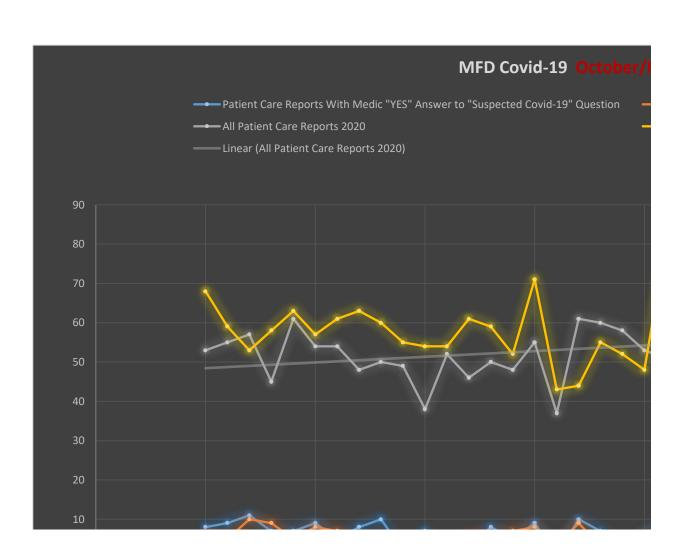
"YES" Answer to "Suspected Covid-19" Question

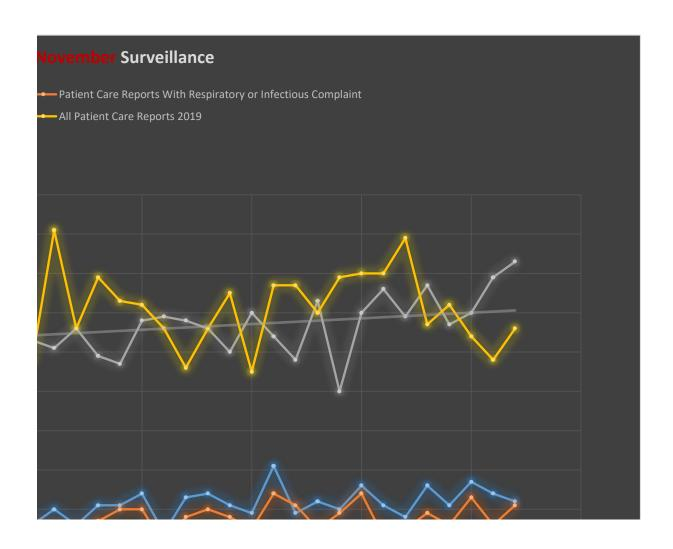
ing Respiratory or Infectious Complaint)

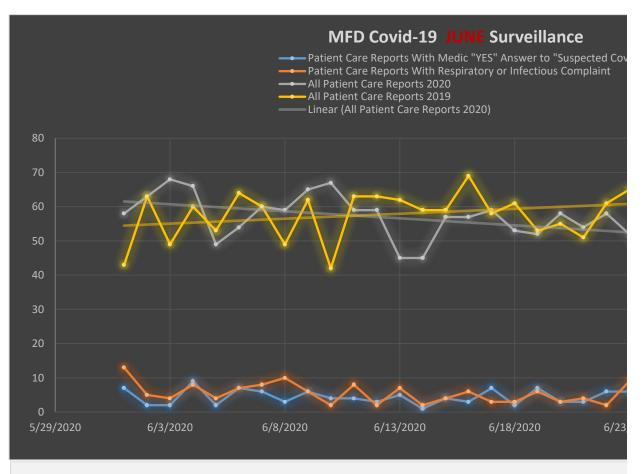
n Medic "YES" Answer to "Suspected Covid-19" Question)



Calls from 2019
Calls from 2019
Ills from 2019
Ills from 2019
From 2019
from 2019
alls from 2019
in Calls from 2019
Calls from 2019
n Calls from 2019

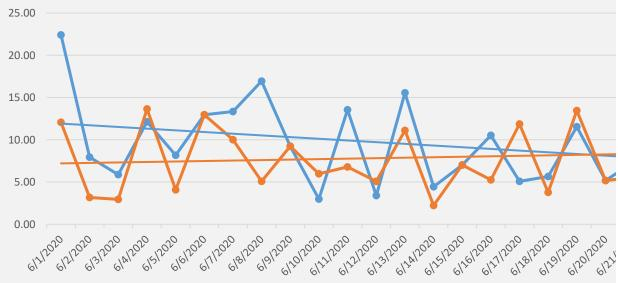


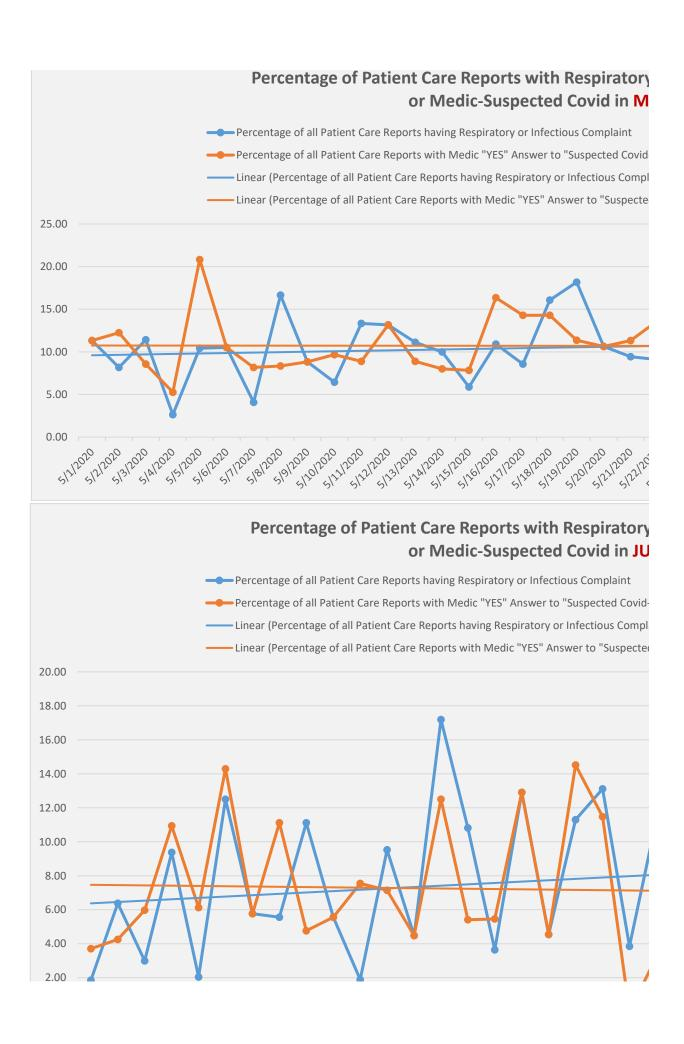


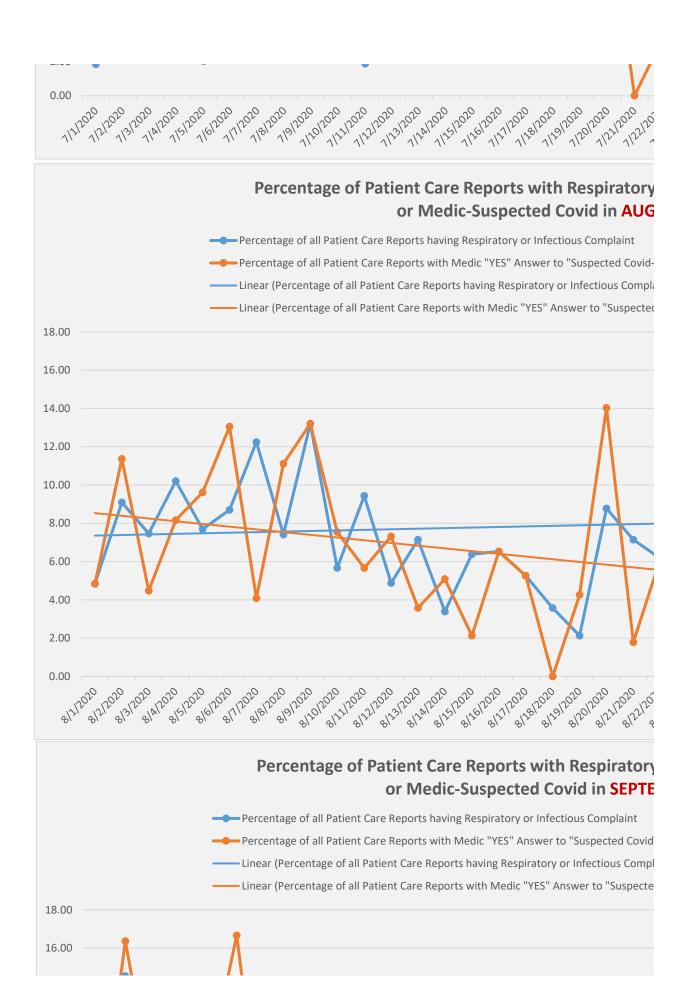


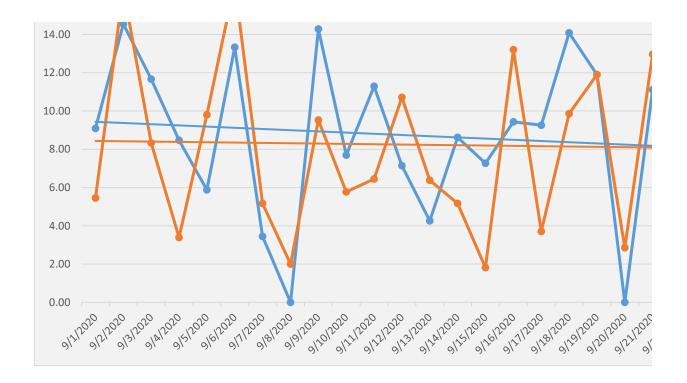
Percentage of Patient Care Reports with Respiratory or Medic-Suspected Covid in JU

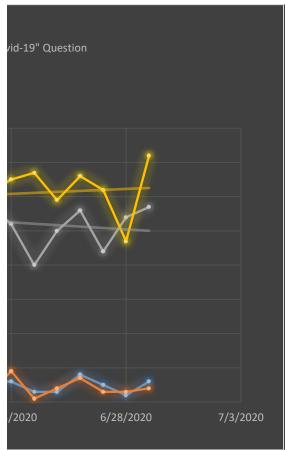


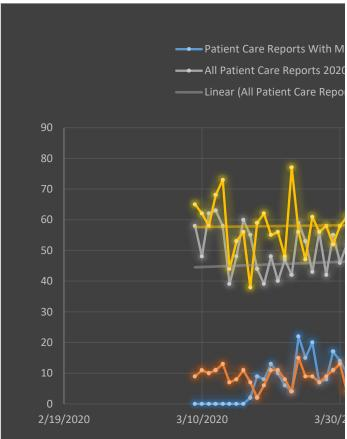


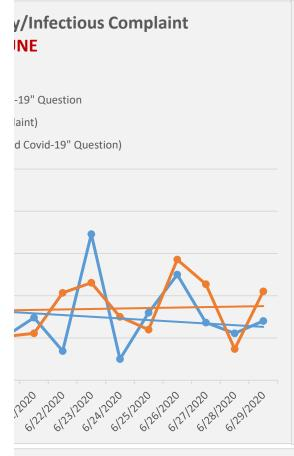


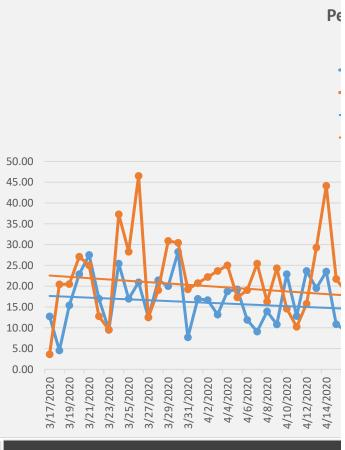


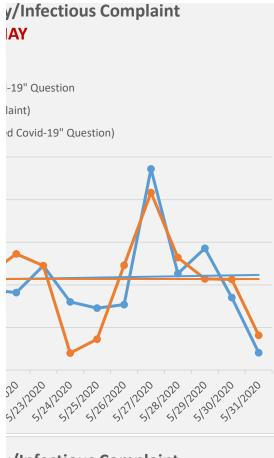


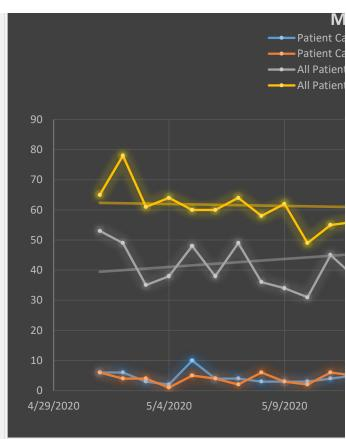


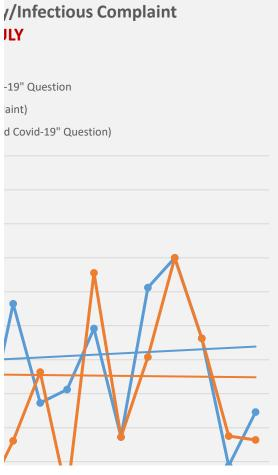


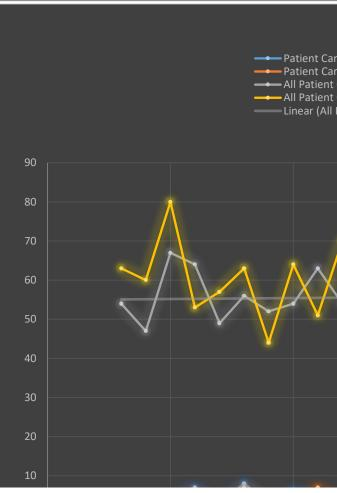


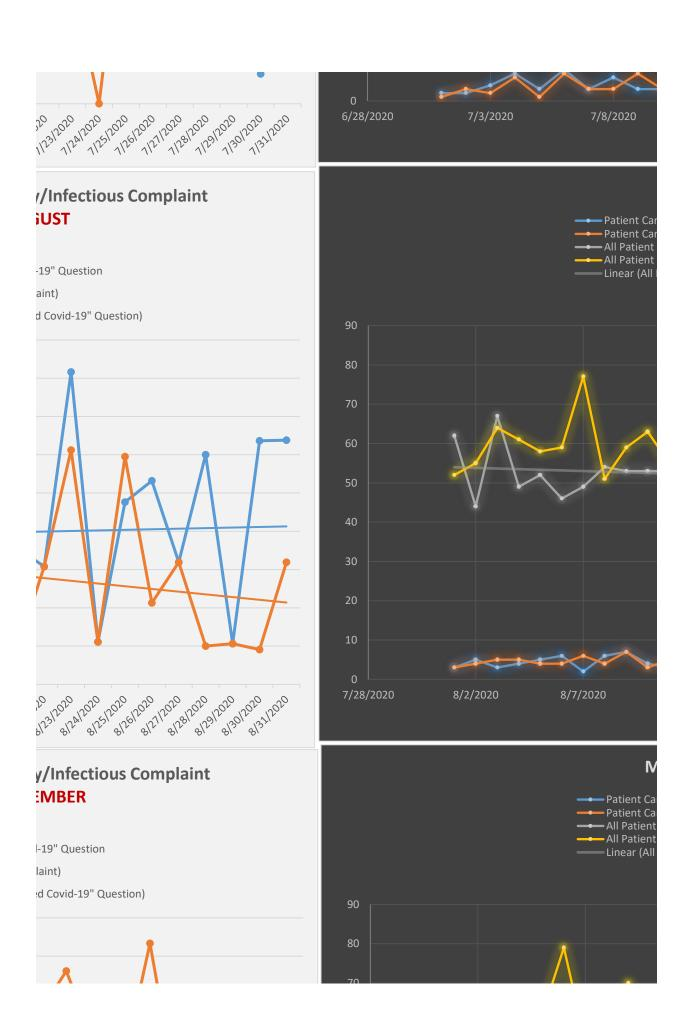


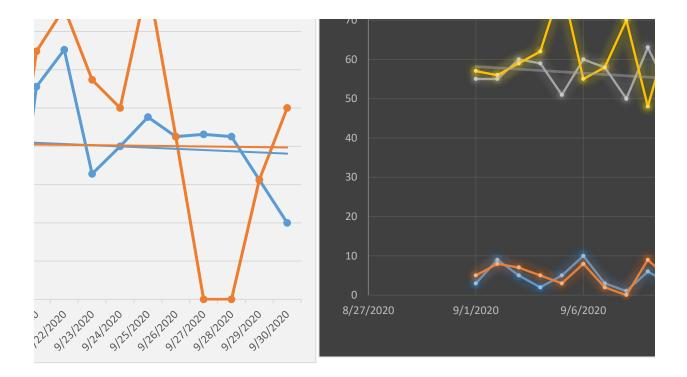


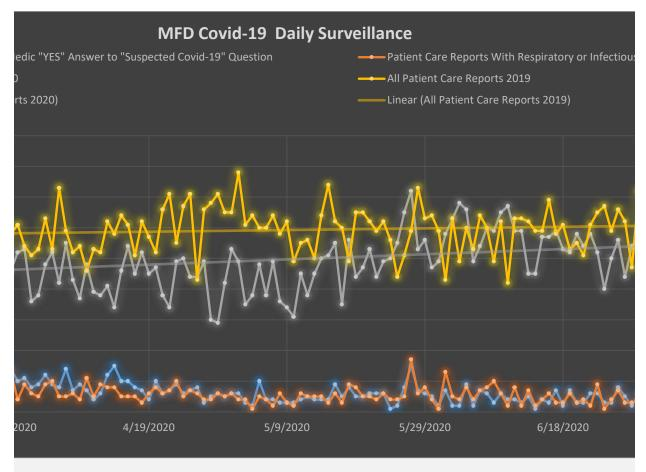


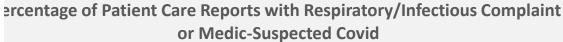












- Percentage of all Patient Care Reports having Respiratory or Infectious Complaint
- Percentage of all Patient Care Reports with Medic "YES" Answer to "Suspected Covid-19" Question
- Linear (Percentage of all Patient Care Reports having Respiratory or Infectious Complaint)
 - Linear (Percentage of all Patient Care Reports with Medic "YES" Answer to "Suspected Covid-19" Question)

