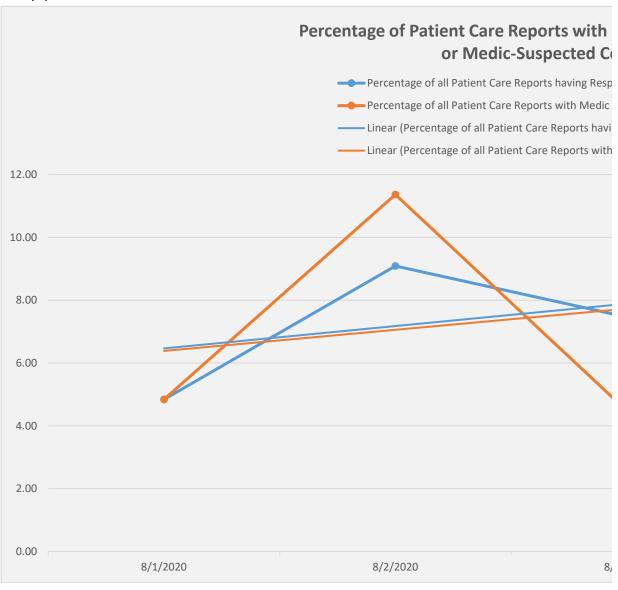
Date	Patient Care Reports With Medic "YES" Answer to "Suspected Covid- 19" Question	Patient Care Reports With Respiratory or Infectious Complaint	All Patient Care Reports 2020	All Patient Care Reports 2019	Percent Change in Patient Care Reports 2019-2020
3/9/2020	0	9	58	65	-10.8%
3/10/2020	0	11	48	62	-22.6%
3/11/2020	0	10	62	58	6.9%
3/12/2020	0	11	63	68	-7.4%
3/13/2020	0	13	58	73	-20.5%
3/14/2020	0	7	39	44	-11.4%
3/15/2020	0	8	48	53	-9.4%
3/16/2020	0	11	60	56	7.1%
3/17/2020	2	7	55	38	44.7%
3/18/2020	9	2	44	59	-25.4%
3/19/2020	8	6	39	62	-37.1%
3/20/2020	13	11	48	55	-12.7%
3/21/2020	10	11	40	56	-28.6%
3/22/2020	6	8	47	48	-2.1%
3/23/2020	4	4	42	77	-45.5%
3/24/2020	22	15	59	56	5.4%
3/25/2020	15	9	53	47	12.8%
3/26/2020	20	9	43	61	-29.5%
3/27/2020	7	7	56	56	0.0%
3/28/2020	8	9	42	58	-27.6%
3/29/2020	17	11	55	52	5.8%
3/30/2020	14	13	46	58	-20.7%
3/31/2020	10	4	52	61	-14.8%
4/1/2020	11	9	53	54	-1.9%
4/2/2020	8	6	36	51	-29.4%
4/3/2020	9	5	38	53	-28.3%
4/4/2020	12	9	48	63	-23.8%
4/5/2020	9	10	52	53	-1.9%
4/6/2020	8	5	42	73	-42.5%
4/7/2020	14	5	55	59	-6.8%
4/8/2020	7	6	43	52	-17.3%
4/9/2020	9	4	37	54	-31.5%
4/10/2020	7	11	48	46	4.3%
4/11/2020	4	5	39	53	-26.4%
4/12/2020	6	9	38	52	-26.9%
4/13/2020	12	8	41	62	-33.9%
4/14/2020	15	8	34	58	-41.4%
4/15/2020	10	5	46	64	-28.1%
4/16/2020	10	5	54	61	-11.5%

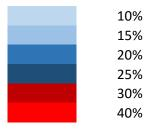
4/17/2020	8	5	45	51	-11.8%
4/18/2020	7	3	52	62	-16.1%
4/19/2020	4	6	45	57	-21.1%
4/20/2020	10	8	47	52	-9.6%
4/21/2020	6	6	38	66	-42.4%
4/22/2020	7	7	34	71	-52.1%
4/23/2020	9	10	49	55 6 7	-10.9%
4/24/2020	6	5	50	67	-25.4%
4/25/2020	7	7	44	71	-38.0%
4/26/2020	8	6	44	43	2.3%
4/27/2020	3	4	49	66	-25.8%
4/28/2020	5	4	30	68	-55.9%
4/29/2020	6	6	29	71	-59.2%
4/30/2020	5	5	42	65	-35.4%
5/1/2020	6	6	53	65	-18.5%
5/2/2020	6	4	49	78	-37.2%
5/3/2020	3	4	35	61	-42.6%
5/4/2020	2	1	38	64	-40.6%
5/5/2020	10	5	48	60	-20.0%
5/6/2020	4	4	38	60	-36.7%
				64	
5/7/2020	4	2	49		-23.4%
5/8/2020	3	6	36	58	-37.9%
5/9/2020	3	3	34	62	-45.2%
5/10/2020	3	2	31	49	-36.7%
5/11/2020	4	6	45	55	-18.2%
5/12/2020	5	5	38	56	-32.1%
5/13/2020	4	5	45	50	-10.0%
5/14/2020	4	5	50	64	-21.9%
5/15/2020	4	3	51	74	-31.1%
5/16/2020	9	6	55	62	-11.3%
5/17/2020	5	3	35	60	-41.7%
5/18/2020	8	9	56	49	14.3%
5/19/2020	5	8	44	65	-32.3%
5/20/2020	5	5	47	65	-27.7%
5/21/2020	6	5	53	62	-14.5%
5/22/2020	6	4	44	59	-25.4%
5/23/2020	6	6	49	62	-21.0%
5/24/2020	1		50	56	
		4			-10.7%
5/25/2020	2	4	55 65	44	25.0%
5/26/2020	8	5	65	51	27.5%
5/27/2020	15	17	72	59	22.0%
5/28/2020	7	6	53	73	-27.4%
5/29/2020	6	8	56	63	-11.1%
5/30/2020	5	4	47	64	-26.6%
5/31/2020	2	1	49	59	-16.9%
6/1/2020	7	13	58	43	34.9%
6/2/2020	2	5	63	63	0.0%

6/3/2020	2	4	68	49	38.8%
6/4/2020	9	8	66	60	10.0%
6/5/2020	2	4	49	53	-7.5%
6/6/2020	7	7	54	64	-15.6%
6/7/2020	6	8	60	60	0.0%
6/8/2020	3	10	59	49	20.4%
6/9/2020	6	6	65	62	4.8%
6/10/2020	4	2	67	42	59.5%
6/11/2020	4	8	59	63	-6.3%
6/12/2020	3	2	59	63	-6.3%
6/13/2020	5	7	45	62	-27.4%
6/14/2020	1	2	45	59	-23.7%
6/15/2020	4	4	57	59	-3.4%
6/16/2020	3	6	57	69	-17.4%
6/17/2020	7	3	59	58	1.7%
6/18/2020	2	3	53	61	-13.1%
6/19/2020	7	6	52	53	-1.9%
6/20/2020	3	3	58	55	5.5%
6/21/2020	3	4	54	51	5.9%
6/22/2020	6	2	58	61	-4.9%
6/23/2020	6	9	52	65	-20.0%
6/24/2020	3	1	40	67	-40.3%
6/25/2020	3	4	50	59	-15.3%
6/26/2020	8	7	56	66	-15.2%
6/27/2020	5	3	44	62	-29.0%
6/28/2020	2	3	54	47	14.9%
6/29/2020	6	4	57	72	-20.8%
6/30/2020	2	2	72	63	14.3%
7/1/2020	2	1	54	63	-14.3%
7/2/2020	2	3	47	60	-21.7%
7/3/2020	Δ	2	67	80	-16.3%
	7				
7/4/2020	7	6	64	53	20.8%
7/5/2020	3	1	49	57	-14.0%
7/6/2020	8	7	56	63	-11.1%
7/7/2020	3	3	52	44	18.2%
7/8/2020	6	3	54	64	-15.6%
7/9/2020	3	7	63	51	23.5%
7/10/2020	3	3	54	70	-22.9%
7/11/2020	4	1	53	72	-26.4%
7/12/2020	3	4	42	64	-34.4%
7/13/2020	3	3	67	61	9.8%
7/14/2020	8	11	64	71	-9.9%
7/15/2020	2	4	37	70	-47.1%
7/16/2020	3	2	55	62	-11.3%
7/17/2020	8	8	62	50	24.0%
7/18/2020	2	2	44	71	-38.0%
7/19/2020	9	7	62	54	14.8%

7/20/2020	7	8	61	65	-6.2%
7/21/2020	0	2	52	65	-20.0%
7/22/2020	2	7	62	77	-19.5%
7/23/2020	4	3	55	54	1.9%
7/24/2020	0	4	64	66	-3.0%
7/25/2020	8	6	61	60	1.7%
7/26/2020	2	2	58	68	-14.7%
7/27/2020	4	6	49	53	-7.5%
7/28/2020	7	7	50	63	-20.6%
7/29/2020	5	5	54	64	-15.6%
7/30/2020	2	1	57	59	-3.4%
7/31/2020	2	3	61	50	22.0%
8/1/2020	3	3	62	52	19.2%
8/2/2020	5	4	44	55	-20.0%
8/3/2020	3	5	67	64	4.7%
8/4/2020	4	5	49	61	-19.7%
8/5/2020	5	4	51	58	-12.1%



Percentage of all Patient Care Reports having Respiratory or Infectious Complaint	Percentage of all Patient Care Reports with Medic "YES" Answer to "Suspected Covid- 19" Question
15.52	0.00
22.92	0.00
16.13	0.00
17.46	0.00
22.41	0.00
17.95	0.00
16.67	0.00
18.33	0.00
12.73	3.64
4.55	20.45
15.38	20.51
22.92	27.08
27.50	25.00
17.02	12.77
9.52	9.52
25.42	37.29
16.98	28.30
20.93	46.51
12.50	12.50
21.43 20.00	19.05 30.91
28.26	30.43
7.69	19.23
16.98	20.75
16.67	22.22
13.16	23.68
18.75	25.00
19.23	17.31
11.90	19.05
9.09	25.45
13.95	16.28
10.81	24.32
22.92	14.58
12.82	10.26
23.68	15.79
19.51	29.27
23.53	44.12
10.87	21.74
9.26	18.52



-13.1% Average Overall Daily Decrease in -10.6% Average March Daily Decrease in Ca -24.9% Average April Daily Decrease in Ca -20.3% Average May Daily Decrease in Cal -1.9% Average June Daily Change in Calls -8.3% Average July Daily Change in Calls -5.6% Average August Daily Change in Ca

11.11	17.78
5.77	13.46
13.33	8.89
17.02	21.28
15.79	15.79
20.59	20.59
20.41	18.37
10.00	12.00
15.91	15.91
13.64	18.18
8.16	6.12
13.33	16.67
20.69	20.69
11.90	11.90
11.32	11.32
8.16	12.24
11.43	8.57
2.63	5.26
10.42	20.83
10.53	10.53
4.08	8.16
16.67	8.33
8.82	8.82
6.45	9.68
13.33	8.89
13.16	13.16
11.11	8.89
10.00	8.00
5.88	7.84
10.91	16.36
8.57	14.29
16.07	14.29
18.18	11.36
10.64	10.64
9.43	11.32
9.09	13.64
12.24	12.24
8.00	2.00
7.27	3.64
7.69	12.31
23.61	20.83
11.32	13.21
14.29	10.71
8.51	10.64
2.04	4.08
22.41	12.07
7.94	3.17

5.88	2.94
12.12	13.64
8.16	4.08
12.96	12.96
13.33	10.00
16.95	5.08
9.23	9.23
2.99	5.97
13.56	6.78
3.39	5.08
15.56	11.11
4.44	2.22
7.02 10.53	7.02 5.26
5.08	11.86
5.66	3.77
11.54	13.46
5.17	5.17
7.41	5.56
3.45	10.34
17.31	11.54
2.50	7.50
8.00	6.00
12.50	14.29
6.82	11.36
5.56	3.70
7.02	10.53
2.78	2.78
1.85	3.70
6.38	4.26
2.99	5.97
9.38 2.04	10.94
12.50	6.12 14.29
5.77	5.77
5.56	11.11
11.11	4.76
5.56	5.56
1.89	7.55
9.52	7.14
4.48	4.48
17.19	12.50
10.81	5.41
3.64	5.45
12.90	12.90
4.55	4.55
11.29	14.52

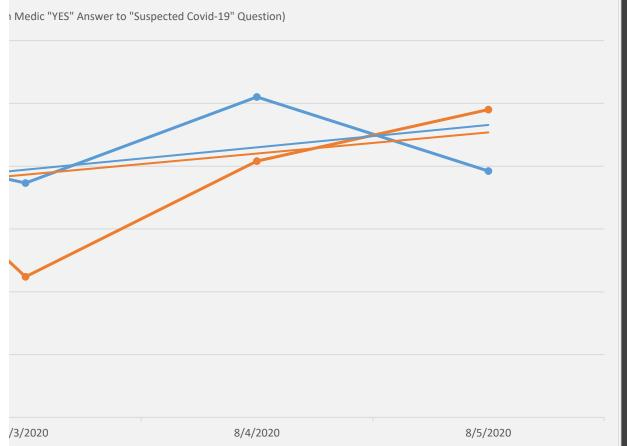
13.11	11.48
3.85	0.00
11.29	3.23
5.45	7.27
6.25	0.00
9.84	13.11
3.45	3.45
12.24	8.16
14.00	14.00
9.26	9.26
1.75	3.51
4.92	3.28
4.84	4.84
9.09	11.36
7.46	4.48
10.20	8.16
7.84	9.80

Respiratory/Infectious Complaint ovid in AUGUST

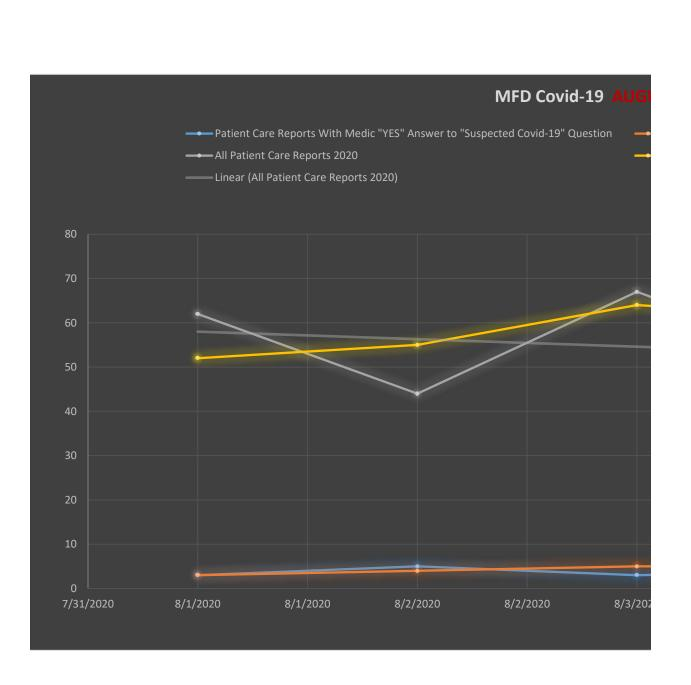
piratory or Infectious Complaint

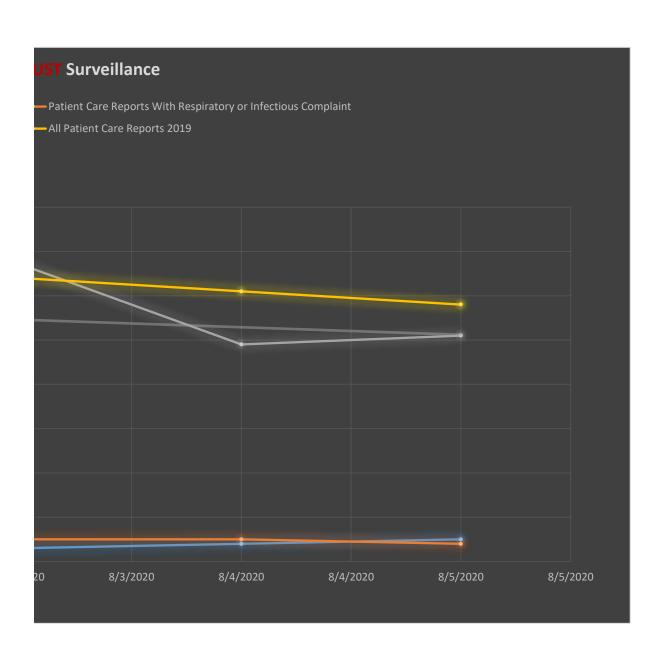
"YES" Answer to "Suspected Covid-19" Question

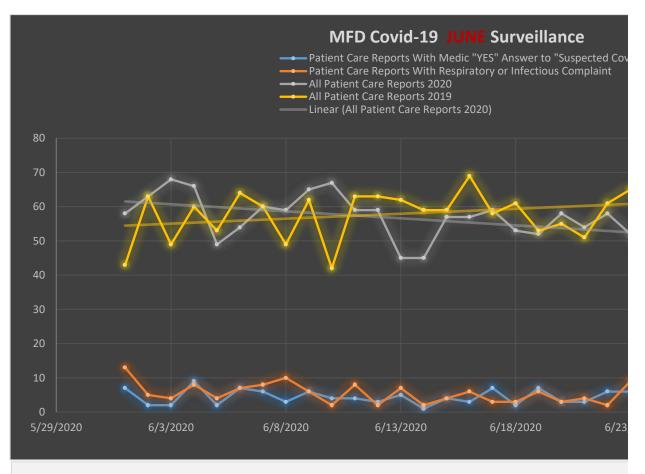
ing Respiratory or Infectious Complaint)



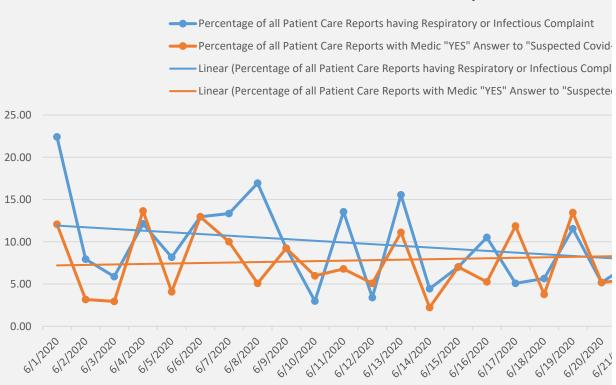
Calls from 2019
Calls from 2019
Ills from 2019
Ils from 2019
From 2019
From 2019
alls from 2019

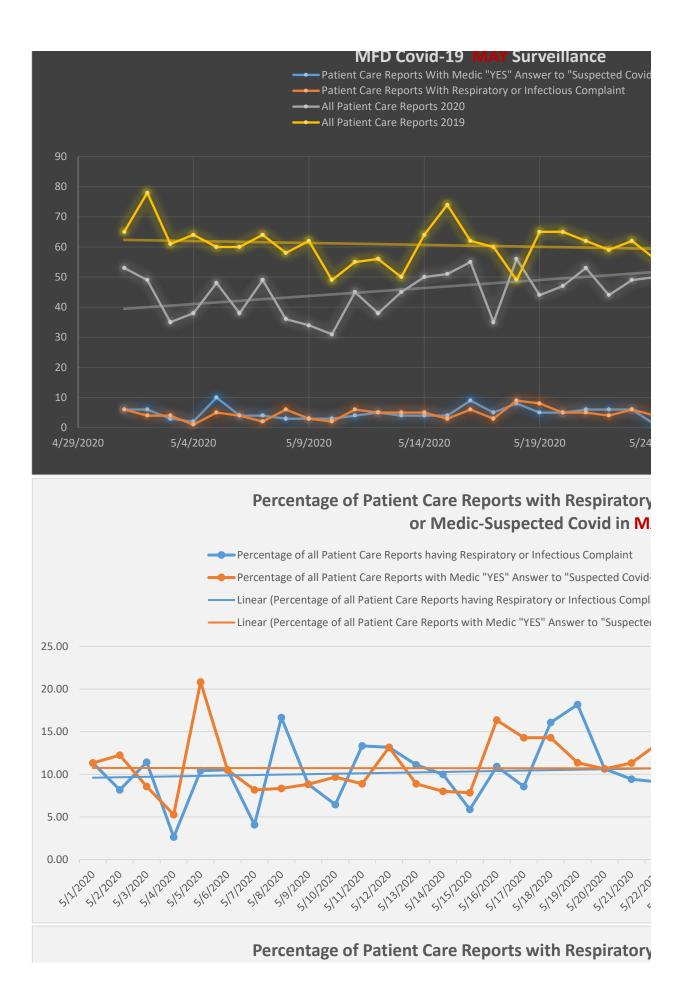


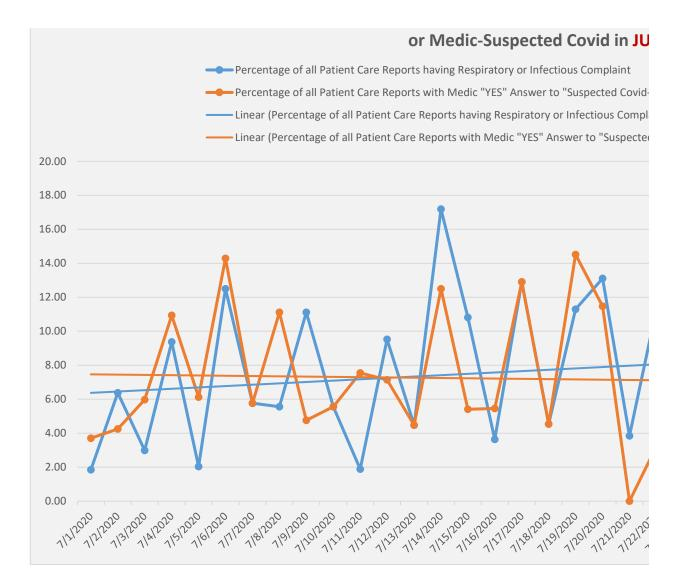


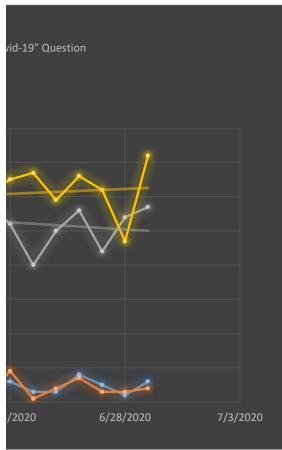


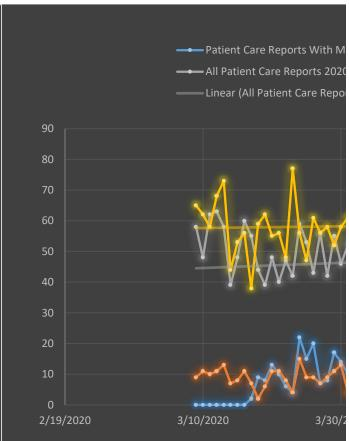


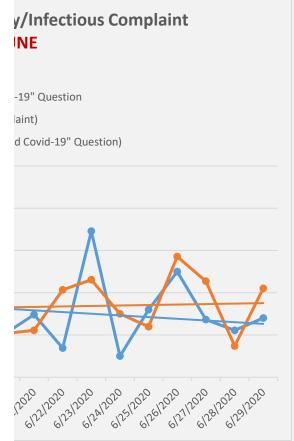


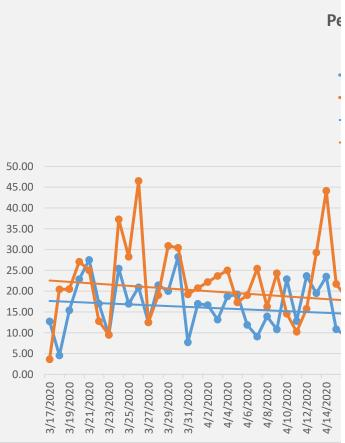


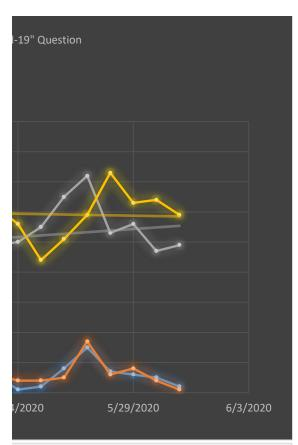


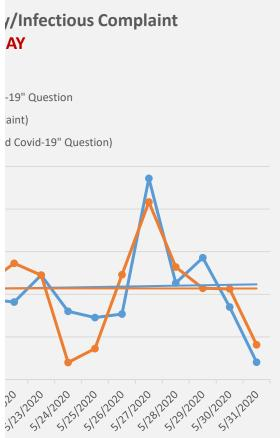


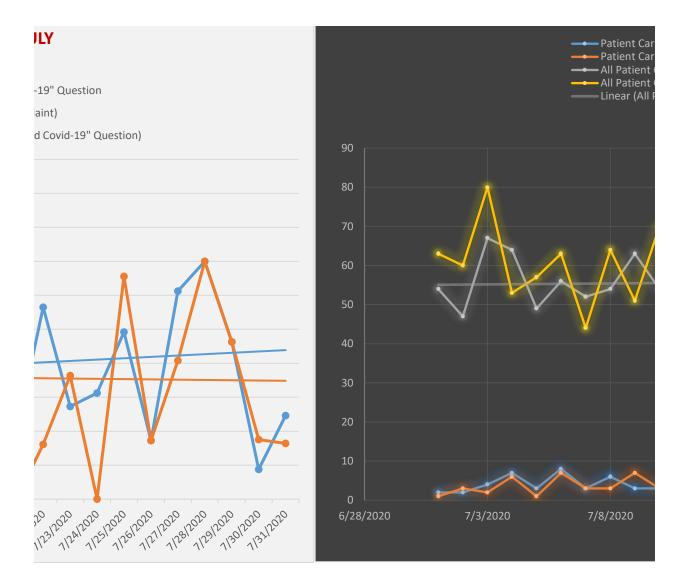


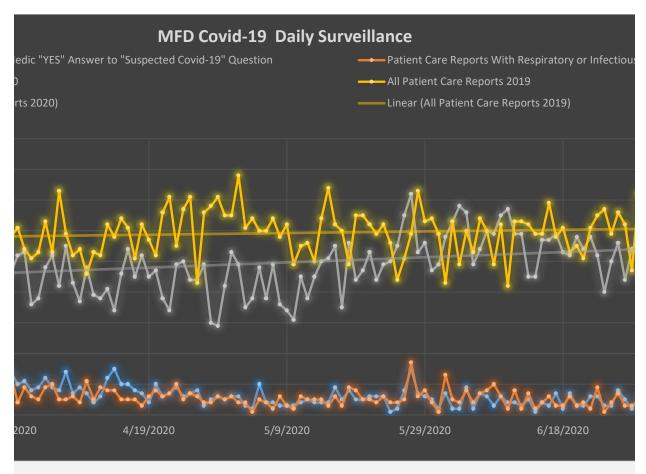


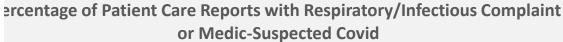












- Percentage of all Patient Care Reports having Respiratory or Infectious Complaint
- ----Percentage of all Patient Care Reports with Medic "YES" Answer to "Suspected Covid-19" Question
- Linear (Percentage of all Patient Care Reports having Respiratory or Infectious Complaint)
- Linear (Percentage of all Patient Care Reports with Medic "YES" Answer to "Suspected Covid-19" Question)

