



4402 East Washing ton Avenue – Exterior No. 8



4402 East Washing ton Avenue – Exterior No. 7



4402 East Washing ton Avenue – Exterior No. 6



4402 East Washing ton Avenue – Exterior No. 5



4402 East Washing ton Avenue – Exterior No. 4



4402 East Washing ton Avenue – Exterior No. 3



4402 East Washing ton Avenue – Exterior No. 2



4402 East Washing ton Avenue – Exterior No. 1











4402 East Washington Avenue – Exterior No. 12
Detail of Existing Pylon Sign for Scale
(Note: Top of Reader Board is 15' Above Parking Lot Grade)



4402 East Washing ton Avenue – Exterior No. 10 Inbound East Washington Avenue Approach View



4402 East Washington Avenue – Exterior No. 11
Existing Pylon Sign from Inbound



4402 East Washing ton Avenue – Exterior No. 9 Outbound East Washington Avenue Approach View

























12'-0" O.A.H.








EXISTING PYLON TO BE REMOVED





96.9 sq.ft.

Reference
DT 2018 GLOBAL SIGN MANUAL
Page 41 of 45
for Manufacturing Specifications

### **GENERAL SPECIFICATIONS**

ALUMINUM CONSTRUCTED MONUMENT SIGN ALUMINUM SIGN FACE PAINTED D/T BLUE LOGO & COPY WHITE PUSH THRU ACRYLIC SIGN INTERNALLY ILLUMINATED W/ WHITE L.E.D. MODULES



ACCOUNT: Double Tree by Hi	Iton	REVISIONS:  A Rev single pole to double	INITIALS & DAT MSO 1/13/1	
LOCATION: Madison, WI (Wa		Rev. to new single pole, smaller pylon per code	MSO 1/13/1 KB 4/2/2	_
ACCT. REP: M. Baughman	DESIGNER: MSO	Rev P-150 header note to P-70	MSO 4/8/2	_
	DESIGNER: INSU	Reduce sign in photo	MSO 6/25/2	<u>20</u>
DATE: 1/9/20	· U	Ā-		-
COMPANION FILES	CUSUS	<u> </u>		☲┃
		<u> </u>		اــــــــــــــــــــــــــــــــــــــ

This is an original unpublished drawing submitted for use in connection with a project being planned for you by Kieffer Holding Co. It is not to be reproduced, copied or exhibited in any fashion without the written permission of Kieffer Holding Company.

For Contact Information visit us at www.kssigngroup.com









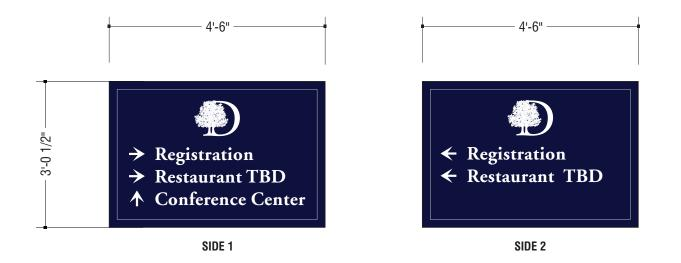
PRIOR TO MFG!!





**DIRECTIONAL AT ENTRANCE** 





DIRECTIONAL SIGN CABINET

SCALE: 1/2"=1'-0"

### **GENERAL SPECIFICATIONS**

ALUMINUM CONSTRUCTED SIGN CABINET POLY CARBONATE SIGN FACE WITH DIGITALLY PRINTED VINYL APPLIED TO FACE. BACKGROUND OPAQUE. COPY & LOGO TO SHOW THRU WHITE CABINET & RETAINER PAINT DT BLUE WHITE L.E.D. ILLUMINATION REPAINT IN FIELD - EXISTING BASE TO MATCH DT BLUE AND GREEN



→ Registration

→ Restaurant TBD ↑ Conference Center

B. 11. T 1 11111	REVISIONS:	INITIALS & DATE:
ACCOUNT: Double Tree by Hilton	A Rev new sign to reface exist	MSO 4/21/20
LOCATION: Madison, WI (Washington Ave.)	Restrant TBD	MSO 6/4/20
·	Rev reface to new cabinet	MSO 6/10/20
ACCT. REP: <u>M. Baughman</u> designer: <u>MSO</u>	— A -	-
DATE: 1/9/20	<u> </u>	-
(U <sub>I</sub> ).	<u>.                                    </u>	<u>-</u>
COMPANION FILES C	S <u>A</u> -	-
LISTED	<u> </u>	-

This is an original unpublished drawing submitted for use in connection with a project being planned for you by Kieffer Holding Co. It is not to be reproduced, copied or exhibited in any fashion without the written permission of Kieffer Holding Company.

> For Contact Information visit us at www.kssigngroup.com



## Images of South DoubleTree sign shown as conforming



Images of South DoubleTree sign shown as proposed



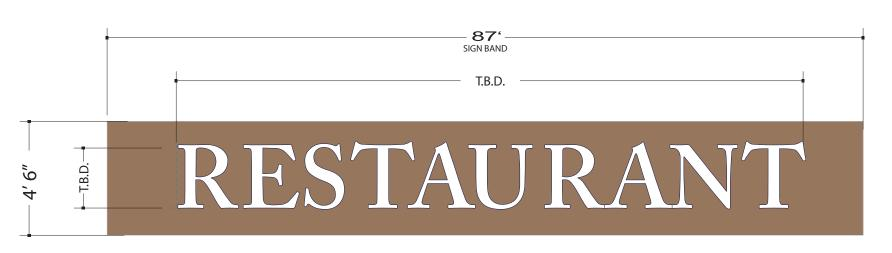


White Day / White Night



Scale: TBD





### **Channel Letter Set**

Channel Letter Specifications:

ALL ILLUMINATED SIGNAGE WILL REQUIRE THE CLIENTS ELECTRICIAN TO FURNISH AND INSTALL A COMPLETE PHOTOCELL AND/OR TIMECLOCK SYSTEM TO ALLOW SIGNS TO OPERATE AT DESIGNATED INTERVALS. SIGNS ARE NEVER TO BE OPERATED ON A 24/7 BASIS.




Night View

NOTE: PRELIMINARY ONLY!!

Restaurant Name T.B.D.

Proposed sign shall be a channel letter type sign of 1 uniform face color and/or multicolor logo element. Total size of sign shall not exceed the area of the main hotel identification sign on the same elevation








# Internally Illuminated REMOTE L.E.D. Letter Set White Day / White Night

SIGN 🕕



**Channel Letter Set** 

(2) REQ.

Scale: 1/4"=1'-0"

#### Channel Letter Specifications:

ALL ILLUMINATED SIGNAGE WILL REQUIRE THE CLIENTS ELECTRICIAN TO FURNISH AND INSTALL A COMPLETE PHOTOCELL AND/OR TIMECLOCK SYSTEM TO ALLOW SIGNS TO OPERATE AT DESIGNATED INTERVALS. SIGNS ARE NEVER TO BE OPERATED ON A 24/7 BASIS.

# CONFERENCE CENTER

Night View



ACCOUNT: Double Tree by Hilton	revisions:  Add letter set	INITIALS & DATE: MSO 4/21/20
LOCATION: Madison, WI (Washington Ave.)	Rev meeting to Conf Center	MSO 5/27/20
ACCT.REP: M.Baughman DESIGNER: MSO	Rev sign band ht	MS0 7/24/20 -
DATE: 1/9/20	<u> </u>	<u>-</u>
COMPANION FILES CULJUS	<u> </u>	<u>-</u> _
LISTED	<u> </u>	-

This is an original unpublished drawing submitted for use in connection with a project being planned for you by Kieffer Holding Co. It is not to be reproduced, copied or exhibited in any fashion without the written permission of Kieffer Holding Company.

For Contact Information visit us at www.kssigngroup.com



## Images of South Conference Center sign shown as conforming



Images of South Conference Center sign shown as proposed



# Images of West Conference Center sign shown as conforming



Images of West Conference Center sign shown as proposed

