


Homeless Day Resource Center

Crafted By: Rachel Guenther

Catholic Charities Madison







United Way of Dane County

Public – Private Partnership

2018 Overall Statistics

Average Guests per day – 225 (average 46 children per day)

234 Guests obtained a job

119 guests found Housing 463 Volunteers completed 21,000+ hours of service

Services to Guests





Housing Assistance – 283 guests served



Legal Assistance 134 guests served



Mental Health Services – 206 guests served



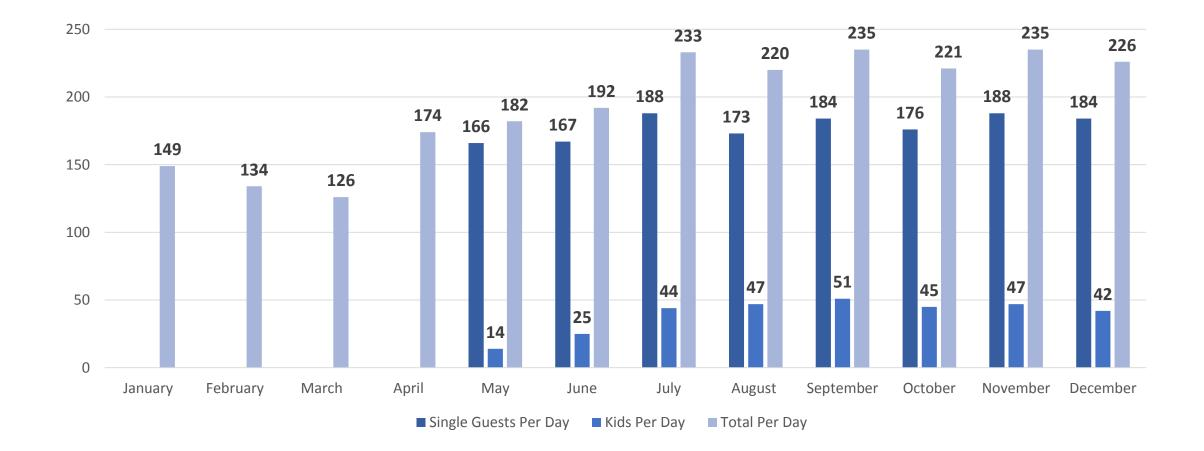
Alcohol & Drug Addiction Referrals – 182 guests served



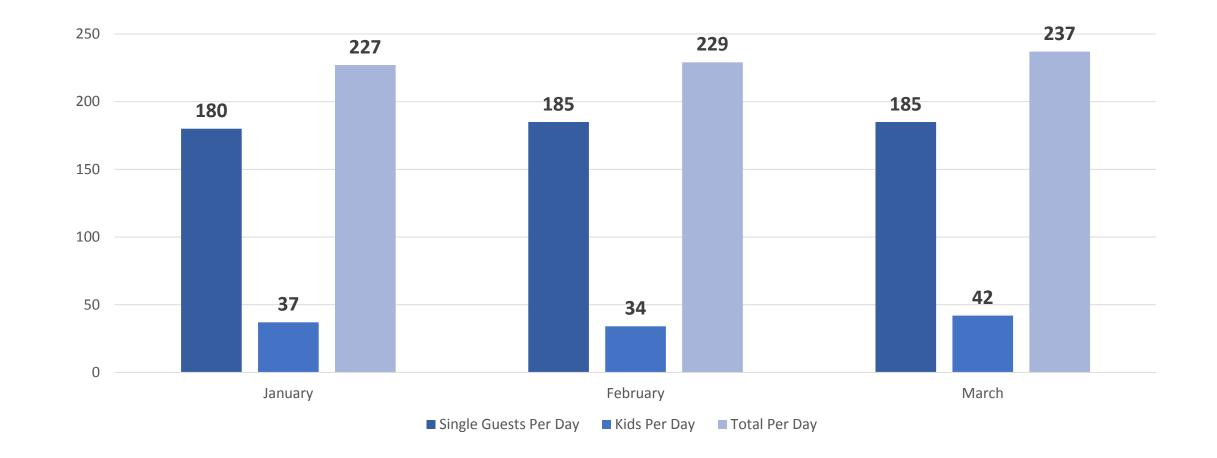
Health Care – 122 guests served



Mail Service – 555 guests served



Average Visits Per Day By Guests in 2018



Average Visits Per Day By Guests in 2019



FEEDING



4

COMMUNITY JUSTICE 2

LAWYERS FOR EVERYDAY PEOPLE

Beacon Partner Agencies











UnityPoint Health Meriter

Beacon Partner Agencies

	ARC Community Services/ Project Respect
	Catholic Charities Family Therapy
	MMSD Play & Learn
	MEDiC Mental Health
	Operation Welcome Home
Regiser Busilian	Project Babies
	Porchlight
	William S Middleton. Veterans Administration
	iCare Health Plan





Partner Advocacy Agencies

These wonderful organizations aid us in our mission to help those experiencing homelessness.

Partner Agencies Focused on Employment

- Forward Service Corporation
 - Monday 8:30-11:30
 - Tuesday 8:30-12
 - Thursday 8:30-4:30
- Urban League
 - Monday 1:00 3:00
- Diversified Personnel Services
 - Wednesday 8:30 12

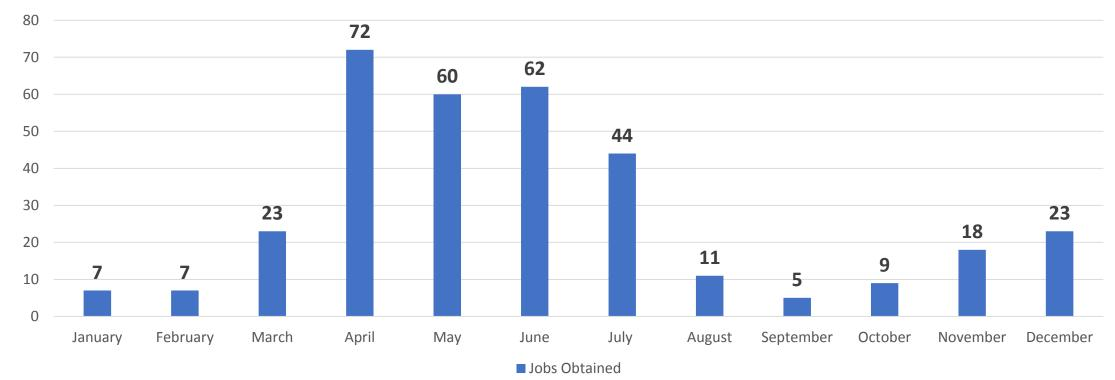






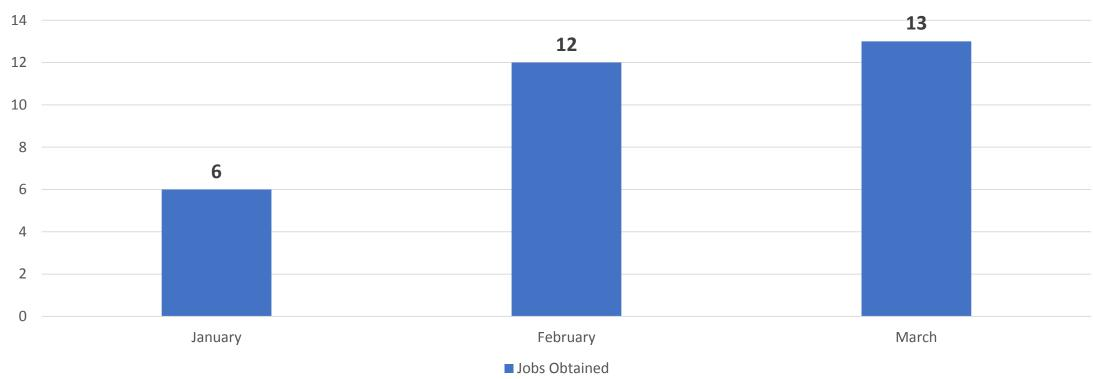






Number of Guests Who Found Jobs

Jobs Obtained Per Month By Guests in 2018



Number of Guests Who Found Jobs

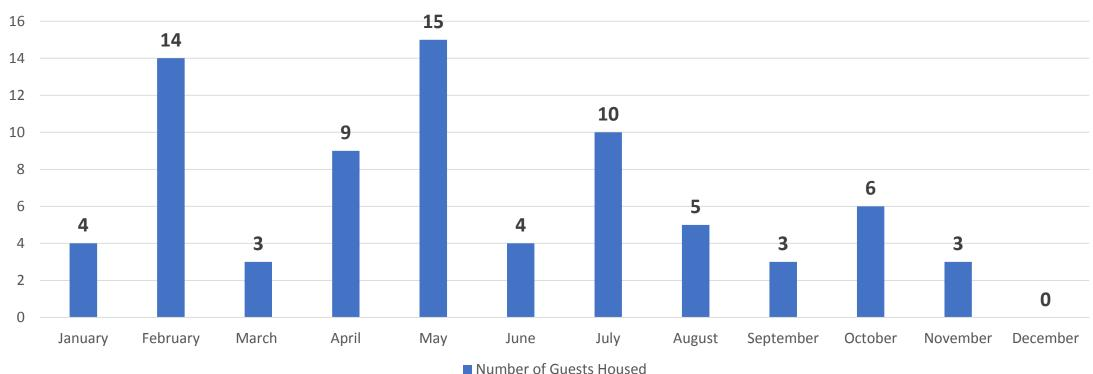
Jobs Obtained Per Month By Guests in 2019

Partner Agencies Focused on Housing

- CAC Housing Navigation
 - Monday, Wednesday, Thursday 8:30 12:00 PM
- Coordinated Entry (VI-SPIDAT) Tenant Resource Center
 - Monday Friday 8:30 4:00



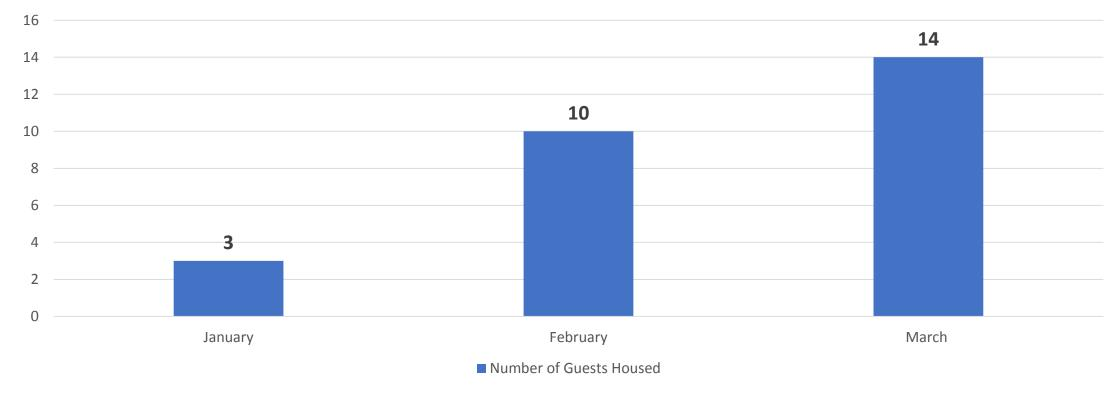




Number of Guests Housed

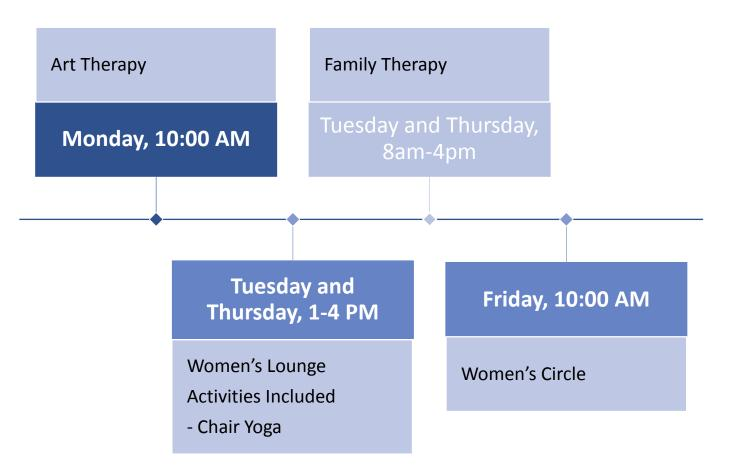
Housing Obtained Per Month By Guests in 2018

Number of Guests Housed



Housing Obtained Per Month By Guests in 2019

Support/Relief Offered By Beacon Staff



2018-2019 AmeriCorps VISTA Members Rachel Guenther – Volunteer Coordinator

Nick Graves – Guest Engagement Specialist

Rachel Dietzman - Grant Writer & Transportation Development Coordinator

Life Skills Classes

- Life Skills Classes that have been offered at the Beacon:
 - Winter Weather Safety
 - Pain Management
 - Harm Reduction
 - Effective Communication
 - Life Coaching
- Life Skills Classes that will be offered at the Beacon in the near future:
 - Hygiene Habits
 - Debt Management
 - Intro to Financial Literacy
 - Computer Skills
 - Resume Building

Groups & Classes

- Women's Circle:
 - Trauma Informed Peer Support Group
- Women's Lounge
 - A Quite and Safe Women Only Activity Lounge
- Art Therapy:
 - An Open Co-ed Space for Artistic Expression

2018 Beacon Volunteer Statistics

TOTAL VOLUNTEER HOURS – 20,295

ON-BOARDED 335 VOLUNTEERS

AVERAGED 154 ACTIVE VOLUNTEERS PER MONTH

In 2018 Volunteers Helped Facilitate 13,009 **Showers** – Average 35 per day

9,562 Loads of **Laundry** – Average 28 per day

44,949 Lunches Served – Average 136 per day

20,028 **Shuttle** Rides between Night Shelters – Average 87 per day

2019 Beacon Volunteer Statistics

4691 TOTAL VOLUNTEER HOURS

163 ACTIVE VOLUNTEERS

30 NEW VOLUNTEERS

In 2019 Volunteers Helped Facilitate 3,068 **Showers** – Average 34 per day

2,804 Loads of **Laundry** – Average 31 per day

11,564 **Lunches** Served – Average 127 per day

6,191 **Shuttle** Rides between Night Shelters – Average 70 per day

Changes Coming Soon

- New volunteer coordinator starting June 17th
- Return of Housing Navigation during summer
- Family room childcare collaborative effort to help parents receive more services through partner agencies
- EHH Pilot Grant for Rapid Resolution with the intent of introducing an intake specialist to the staff starting June 1st