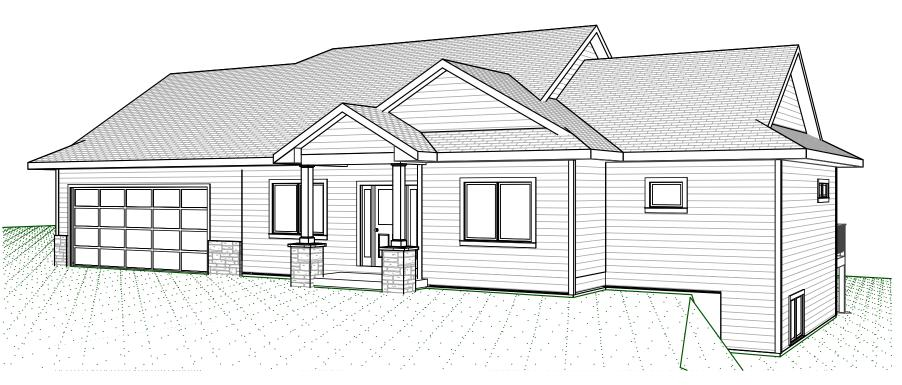
NE Perspective



NW Perspective

PRELIMINARY PLANS
NOT FOR CONSTRUCTION

These drawings represent the general design intent of the owner. These drawings to not include engineering, nor do they instruct the contractor regarding the methods or materials required for construction.

Contractors and suppliers shall provide specifications, appropriate engineering and shop drawings for their respective scope of work.

3) Dimensions indicate face of framing and/or foundation not including interior or exterior finishes.

4) Window & Door sizes are nominal and dimensioned to center of openings. Rough opening and frame sizes provided by supplier.

5) Kitchen and bath layout is shown in concept. Detailed layouts provided by supplier.

Project / Owner

Percy Residence

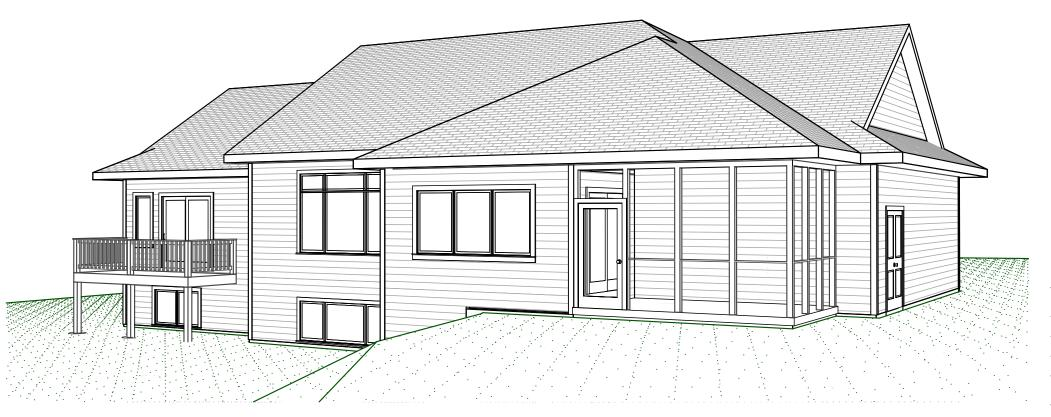
Craftsman Builders, LLC P.O. Box 5, Lake Mills, WI 53551

Previous Revisions

Current Plan Date 4/22/19

Sheet Number

A1 Title Page



SE Perspective

These drawings represent the general design intent of the owner. These drawings to not include engineering, nor do they instruct the contractor regarding the methods or materials required for construction.

 Contractors and suppliers shall provide specifications, appropriate engineering and shop drawings for their respective scope of work.

3) Dimensions indicate face of framing and/or foundation not including interior or exterior finishes.

4) Window & Door sizes are nominal and dimensioned to center of openings. Rough opening and frame sizes provided by supplier.

5) Kitchen and bath layout is shown in concept. Detailed layouts provided by supplier.

Project / Owner

Percy Residence

Craftsman Builders, LLC P.O. Box 5, Lake Mills, WI 53551

Previous Revisions

Current Plan Date 4/22/19

Sheet Number

A2

Exterior Views

Foundation Plan

SCALE: 1/8" = 1'-0"

 These drawings represent the general design intent of the owner. These drawings to not include engineering, nor do they instruct the contractor regarding the methods or materials required for

 Contractors and suppliers shall provide specifications, appropriate engineering and shop drawings for their respective scope of

3) Dimensions indicate face of framing and/or foundation not including interior or exterior finishes.

4) Window & Door sizes are nominal and dimensioned to center of openings. Rough opening and frame sizes provided by supplier.

5) Kitchen and bath layout is shown in concept. Detailed layouts provided by supplier.

Project / Owner

Percy Residence

Craftsman Builders, LLC P.O. Box 5, Lake Mills, WI 53551

Previous Revisions

Current Plan Date 4/22/19

Sheet Number

Foundation Plan

Basement Plan

SCALE: 1/8" = 1'-0"

 These drawings represent the general design intent of the owner. These drawings to not include engineering, nor do they instruct the contractor regarding the methods or materials required for construction.

 Contractors and suppliers shall provide specifications, appropriate engineering and shop drawings for their respective scope of

3) Dimensions indicate face of framing and/or foundation not including interior or exterior finishes.

4) Window & Door sizes are nominal and dimensioned to center of openings. Rough opening and frame sizes provided by supplier.

5) Kitchen and bath layout is shown in concept. Detailed layouts provided by supplier.

Project / Owner

Percy Residence

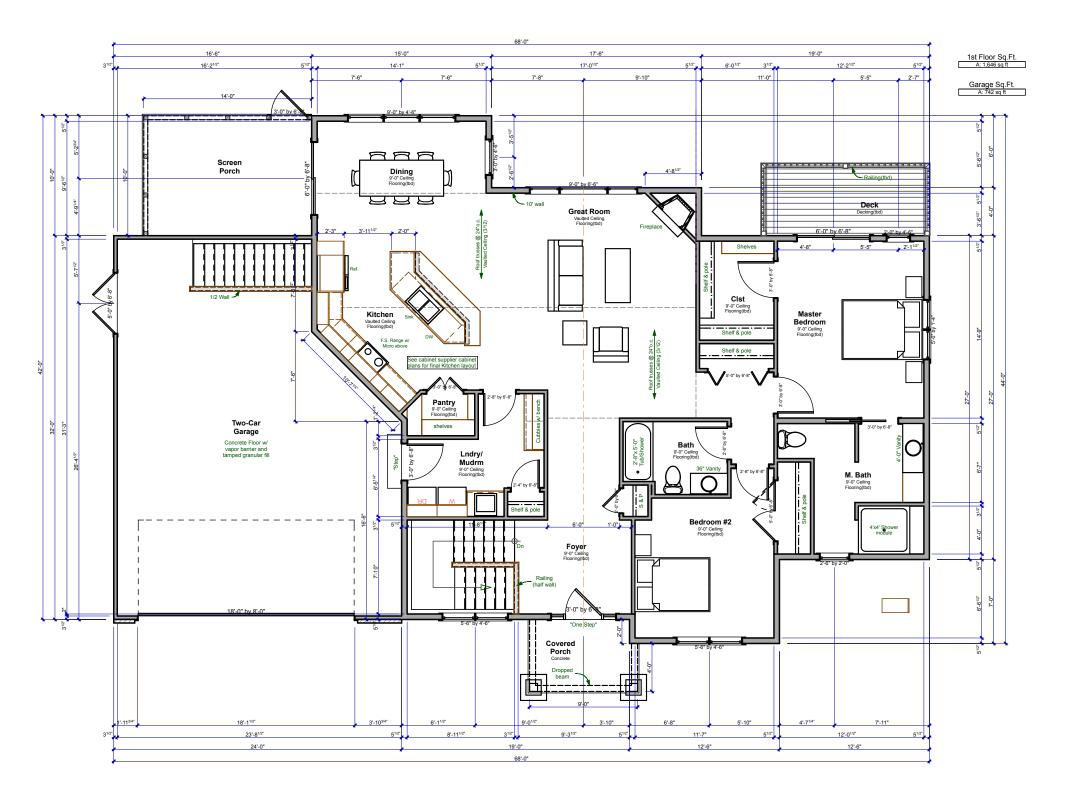
Craftsman Builders, LLC P.O. Box 5, Lake Mills, WI 53551

Previous Revisions

Current Plan Date 4/22/19

Sheet Number

Basement Plan



1st Floor Plan
SCALE: 1/8" = 1'-0"

 These drawings represent the general design intent of the owner. These drawings to not include engineering, nor do they instruct the contractor regarding the methods or materials required for

 Contractors and suppliers shall provide specifications, appropriate engineering and shop drawings for their respective scope of

3) Dimensions indicate face of framing and/or foundation not including interior or exterior finishes.

4) Window & Door sizes are nominal and dimensioned to center of openings. Rough opening and frame sizes provided by supplier.

5) Kitchen and bath layout is shown in concept. Detailed layouts provided by supplier.

Project / Owner

Percy Residence

Craftsman Builders, LLC P.O. Box 5, Lake Mills, WI 53551

Previous Revisions

Current Plan Date 4/22/19

Sheet Number

1st Floor Plan

Craftsman Builders, LLC P.O. Box 5, Lake Mills, WI 53551

These drawings represent the general design intent of the owner. These drawings to not include engineering, nor do they instruct the contractor regarding the methods or materials required for

Contractors and suppliers shall provide specifications, appropriate engineering and shop drawings for their respective scope of

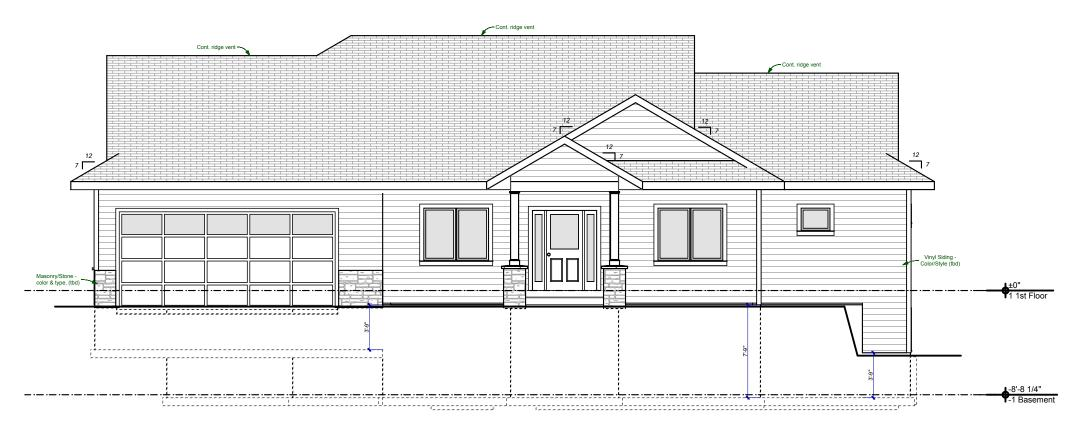
 Dimensions indicate face of framing and/or foundation not including interior or exterior finishes.

4) Window & Door sizes are nominal and dimensioned to center of

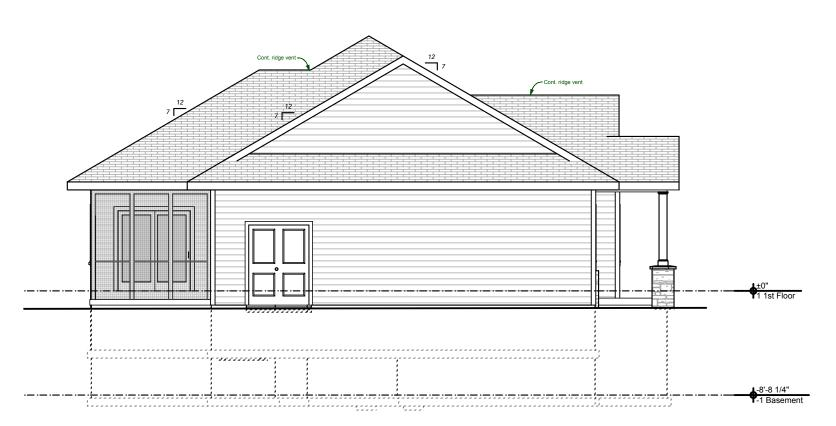
openings. Rough opening and frame sizes provided by supplier.

5) Kitchen and bath layout is shown in concept. Detailed layouts provided by supplier.

Project / Owner



North Elevation



East Elevation

Previous Revisions

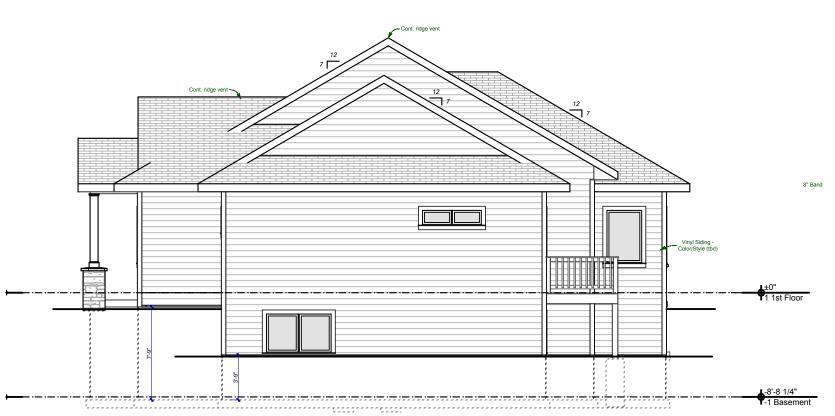
Current Plan Date 4/22/19

Sheet Number

A6

South Elevation

SCALE: 1/8" = 1'-0"



West Elevation

SCALE: 1/8" = 1'-0"

1) These drawings represent the general design intent of the owner. These drawings to not include engineering, nor do they instruct the contractor regarding the methods or materials required for construction.

Contractors and suppliers shall provide specifications, appropriate engineering and shop drawings for their respective scope of work.

3) Dimensions indicate face of framing and/or foundation not including interior or exterior finishes.

4) Window & Door sizes are nominal and dimensioned to center of openings. Rough opening and frame sizes provided by supplier.

5) Kitchen and bath layout is shown in concept. Detailed layouts provided by supplier.

Project / Owner

Percy Residence

Craftsman Builders, LLC P.O. Box 5, Lake Mills, WI 53551

Previous Revisions

Current Plan Date 4/22/19

Sheet Number

A7
Elevations