






Sparkling Sprite™ Crabapple



Malus 'JFS-KW207'

Zone: 4 | Height: 12' | Spread: 12' Shape: Compact, dense, round

Foliage: Bright green

Flower: White opening from pink buds Fruit: Yellow to golden orange, 1/4"

DISEASE RESISTANCE: Scab: Excel. Fireblight: Excel.

Cedar-Apple Rust: Excel. Mildew: Excel.

Pink buds opening to white flowers smother the dense, rounded head of this top-grafted, compact dwarf. Summer foliage is especially clean and bright green. An abundant fruit crop persists well into winter, slowly turning from golden yellow to orange.



Jade Prince™ Dawn Redwood



Metasequoia glyptostroboides 'JFS-PN3Legacy'

Zone: 5 | Height: 70' | Spread: 25'

Shape: Upright, pyramidal Foliage: Bright green, deciduous needles

Fall Color: Rusty orange

Lush, feathery spring foliage matures to rich, fresh green in summer. Dense, upright branching and a strong central leader contribute to superior form over seedling grown plants and recommend it for

urban and landscape use.

Autumn Treasure™ Hophornbeam



Ostyra virginiana 'JFS-KW5'

Zone: 4 | Height: 40' | Spread: 20' Shape: Upright pyramidal to oval

Foliage: Dark green Fall Color: Golden yellow

At last, a hophornbeam suited for city living. Predictably upright narrow form facilitates uniform street tree plantings. Unlike many trees of seedling origin that hold brown leaves throughout the winter, fall leaf drop is clean and com-



City Slicker® Birch

City Slicker® Birch



Betula nigra 'Whit XXV' PP16573

Zone: 5 | Height: 35' | Spread: 25' Shape: Broadly pyramidal Foliage: Glossy dark green

Fall Color: Yellow

Unusually white bark of this true river birch rivals that of B. papyrifera and other whitebarked beauties. Glossy dark green foliage shines though the growing season, and then turns golden yellow. From a native stand in Oklahoma, it shows increased tolerance of heat and drought.



Colonial Spirit® Elm



Ulmus americana 'JFS-Prince II'

Zone: 4 | Height: 65' | Spread: 50' Shape: Vase shaped with arching limbs

Foliage: Dark green Fall Color: Yellow

DISEASE TOLERANCE: Dutch Elm Disease

Strong branch structure is manageable in both the nursery and the landscape, resulting in a symmetrically vase shaped tree of classic American elm form. This survivor of Dutch Elm Disease has proven tolerant by surviving

controlled testing.

First Blush™ Cherry



Prunus 'JFS-KW14'

Zone: 5 | Height: 25' | Spread: 12' Shape: Upright narrow oval

Foliage: Dark green

Fall Color: Orange to orange red Flower: Pink, double, fragrant

Double pink flowers smother the branches of this very narrow, upright cherry in early spring. The breathtaking floral display gives way to dark green, finely textured, disease resistant leaves that turn bright orange to orange red in autumn.



Heartland® Catalpa



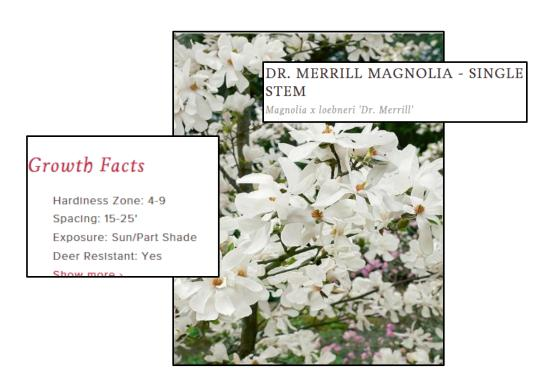


Catalpa speciosa 'Hiawatha 2'
Zone: 5 | Height: 50' | Spread: 25'
Shape: Upright narrow oval
Foliage: Dark green, large leaves
Fall Color: Yellow-green

Flower: White, in large clusters

Narrow form, upright growth habit, uniform branching, and darker green foliage recommend this improved selection of our native Northern Catalpa. Easier to grow in the nursery, it is more suitable for most landscape and street uses than seedling-grown trees of the species.





Mystic Vision™ Buckeye

Mystic Vision™ Buckeye Aesculus glabra x flava 'Deck Select'



Height & Spread 22' high by 18' spread

 Flower
 Yellow

 Fruit
 Nut

 Zone
 4

 Foliage
 Dark green

 Features
 - Dense head

- Typical yellow Buckeye flower

- Should have full sun to excel

'Deck Select' was selected by Michael Yanny from a block of about 300 open pollinated *Aesculus glabra* seedlings at Johnson's Nursery in the early 1990's



Prairie Torch Hybrid Buckeye

Prairie Torch® Hybrid Buckeye

Aesculus x 'Bergeson' (Family: Sapindaceae)

Description: A very winter-hardy hybrid buckeye selected in northwestern Minnesota. Introduced by North Dakota State University in collaboration with Bergeson Nursery, Fertile, MN. Parentage is unknown. In NDSU trials, it grew faster than most buckeye accessions for the first 10 - 15 years. This cultivar is far superior in quality to most seedlings of Ohio Buckeye - Aesculus glabra.

Hardiness: USDA hardiness zone 3-7

Mature Size

Height: 30' Spread: 30'

Form (Shape): Dense, globose form. With age it broadens, becoming more mushroom-

Growth Rate: Moderate

Foliage:

Summer: Emerging light green in spring and turning dark green in summer, typical 7 palmately compound leaflets.

Autumn: Brilliant orange-red fall color.

Texture: Medium-Course in leaf, Course in winter


Flower: Yellow-green 4-7° long panicles in early to mid May.

Fruit: Spiny golf ball sized capsules. Attracts wildlife, especially squirrels

Light Preferences: Full sun to part shade.

Soil Preferences: Moist well-drained soils, soil pH adaptable.







True North™ Kentucky coffeetree is notable for its narrow, upright-oval crown and superior branch architecture. It is a seedless, male specimen, so there are no messy seedpods to clean up. Like all Kentucky coffeetrees,True North™ is a tough, adaptable tree that can tolerate heat, drought and a range of soil pHs.

Kentucky coffeetrees lack significant diseases or pests making them an excellent alternative to ash.

- Species: Gymnocladus dioicus 'UMNSynergy'
- Introduction: 2015
- Height: 50-70 feet
- Spread: 25-35 feet
- **Zones: 4-9**





Part of the Dayze™ family of trees

Cedar-Apple Rust: Excel. Mildew: Excel.