### Madison Bicycle Center/Freewheel Bicycle Plan Keys + Program

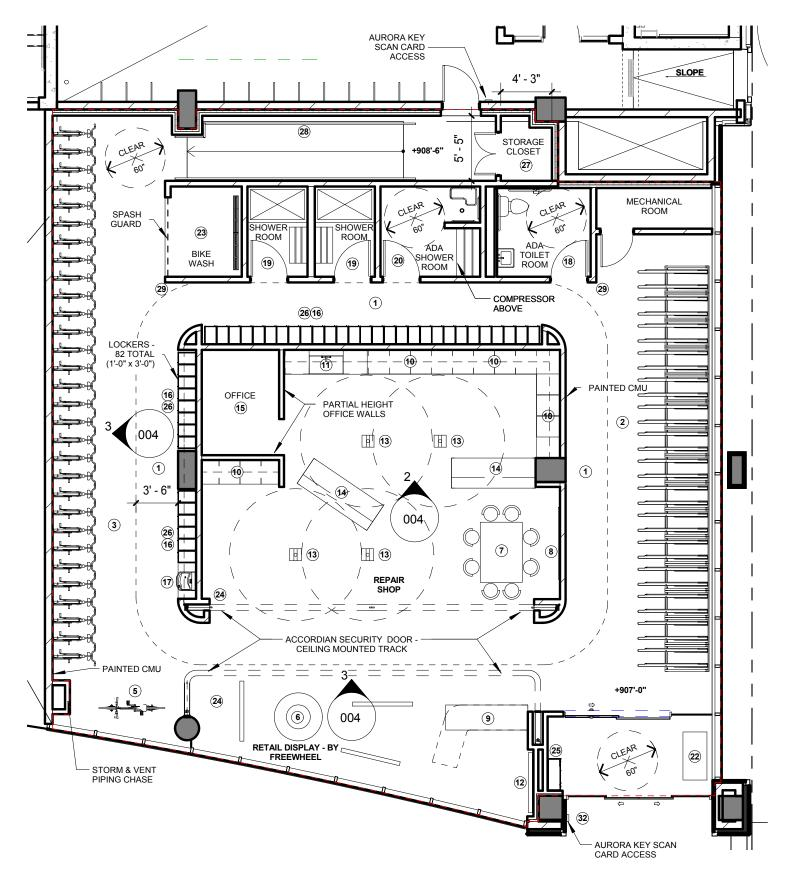
	Plan Key & Description	Proposed Amounts & Area	Requested Amounts & Area
1	Bicycle Path	3'-6" Wide / 425 SF	1
2	Bicycle 2-Tier Storage Racks Madrax 4 Bike Horizontal Storage	60 Bicycles / 210 SF	96 Bicycles
3	Bicycle Vertical Storage Saris Bike Tracs - Wall Mounted	30 Bicycles / 170 SF	Max
4	Bicycle Ceiling Storage Saris CycleGlide - Ceiling Mounted	24 Bicycles / 275 SF	Max + Bicycle Shop Storage
(5)	Public Bicycle Repair Station Madrax Repair Stand with Tools	1 / 40 SF	1
6	Retail Display / Space Provided by Freewheel	145 SF	VARIOUS
7	Seating / Meeting Area Provided by Freewheel	8 PPL / 95 SF	8 PPL Min
8	White Board & Pin Up Area Provided by Freewheel	1 / 9'-0" LF	1
9	POS Counter	7'-0" in Length	1
10	Work Station w/ Storage & Shelves Provided by Freewheel	4 - 7' Wide	2 Min- 6' Wide
11)	Industrial Sink & Storage Cabinets Provided by Freewheel	32" Wide Freestanding Industrial Sink	32" Wide Industrial Sink
12	Merchandise Shelving / Storage Provided by Freewheel	Varies	1
13)	Work Stand w/ 5' Clearance Park Tool Deluxe Double Arm Repair Stand	4 Bicycle Work Stands	4 Bicycle Work Stands
14)	Mobile Work Bench Provided by Freewheel	2	2 Min - 4 Max
(15)	Office	8'-9" x 6'-6"/ 57 SF	8' x 8'/ 64 SF
16	2-Tiered Personal Lockers	82 Individual Lockers	48 Individual Lockers
17	Drinking Fountain & Bottle Filler	1	I
18)	ADA Toilet Room	1 / 58 SF	1-2
19	Single Occupant Shower	2 / 37 SF	2
20	Single Occupant ADA Shower	1 / 62 SF	1 min / 4 Max
21)	Signage & Graphic Wall	27' in Length	1
22	Information Kiosk	1	1 / 60 SF
23)	Bike Wash	1 / 51 SF	1
24)	Folding Security Doors Dynamic Closure Side Folding Metal Doors	2	2
25)	Vending Machine	1	1



### Madison Bicycle Center/Freewheel Bicycle Plan Keys + Program

Plan Key & Description	Proposed Amounts & Area	Requested Amounts & Area
26 Storage Cabinets	16	1
27 Trash Room / Storage Closet	1 / 21 SF	1
28 Towel Hooks	19'-0" LF	1
29 Corner Mirrors	2	/
30 Projector Screen	1	1
31) Security Cameras	9	Max
32 Key Card Access System Aurora Key Scan Card Access System	8	At Entries / Toilet Room / Shower Rooms





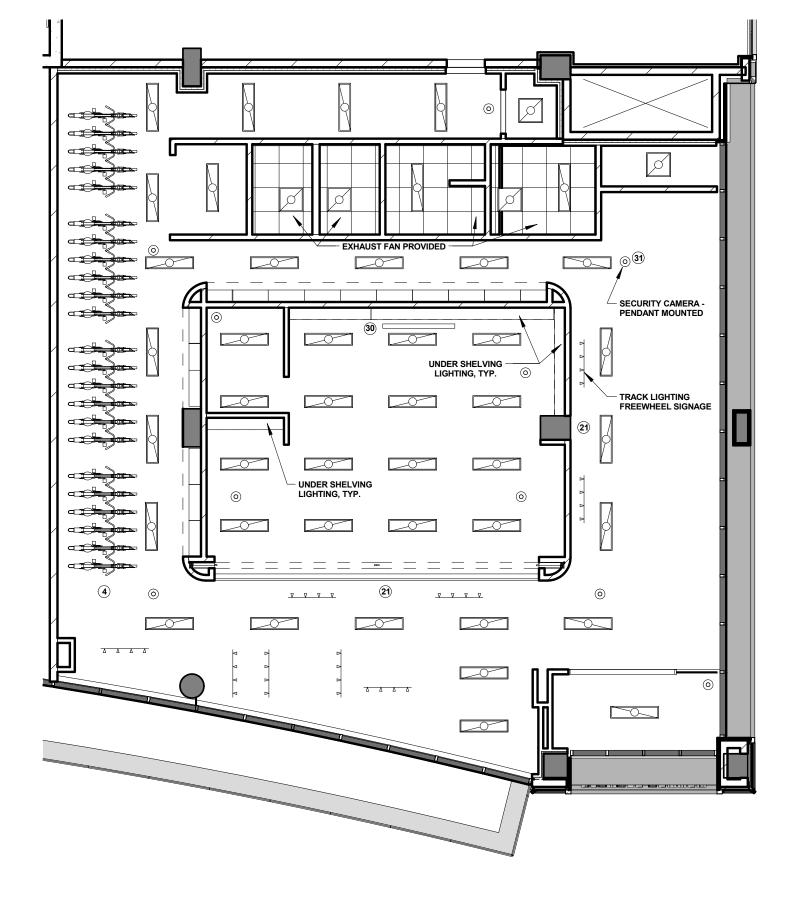
TOTAL AREA: 3,016 SF\*

\* AREA CALCULATED AS SHOWN BY DASHED RED LINE

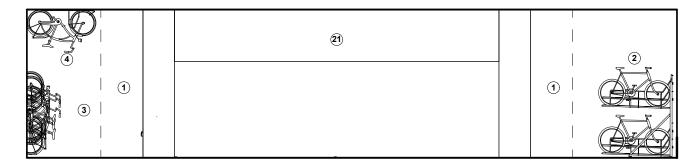


PROGRAM CONCEPT / PLANS & ELEVATIONS

002

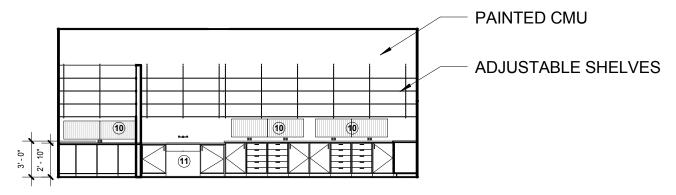






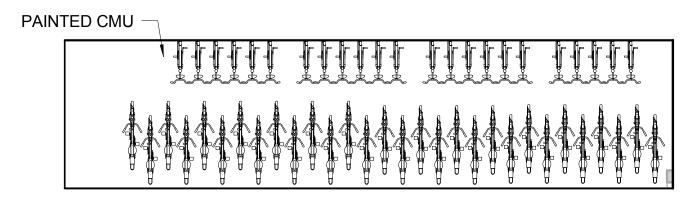
### 1 BIKE SHOP ELEVATION

SCALE: 1/8" = 1'-0"



## 2 REPAIR SHOP ELEVATION

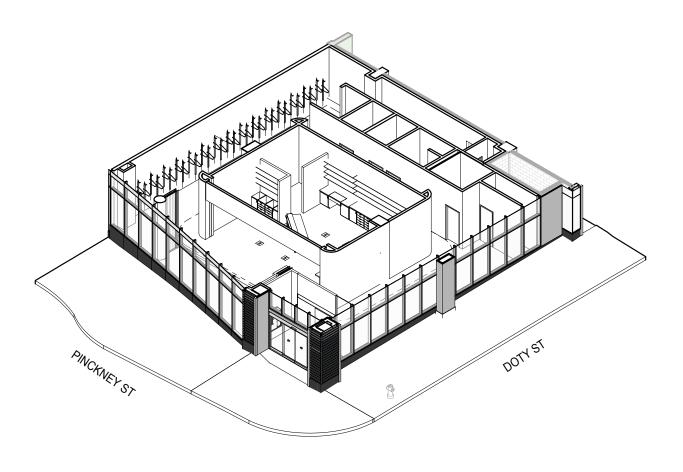
SCALE: 1/8" = 1'-0"

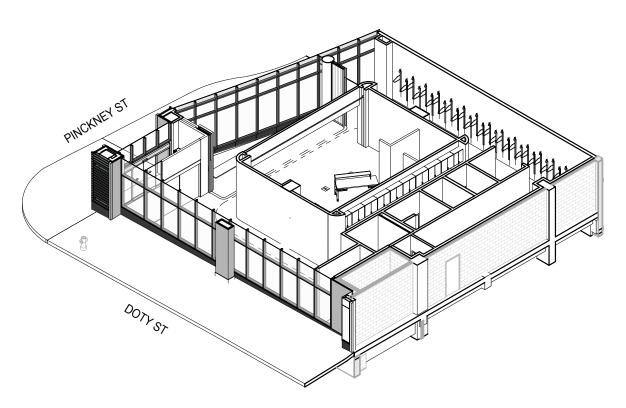


# 3 HANGING BIKE WALL ELEVATION

SCALE: 1/8" = 1'-0"

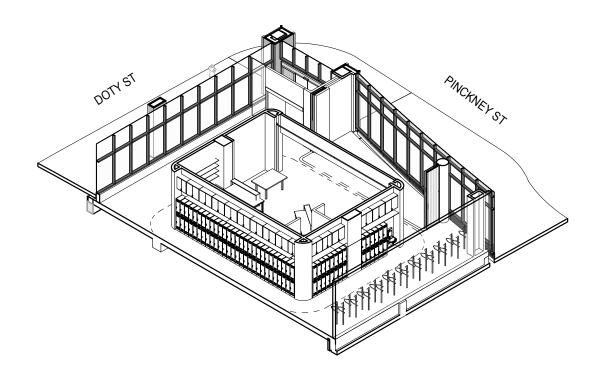


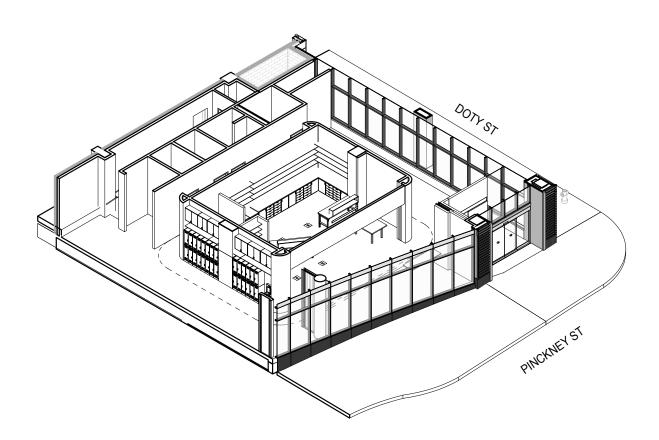




THESE ISOMETRIC DRAWINGS ARE ONLY A GENRALIZED INTERPRETATION OF THE SPACE AND HAVE BEEN CROPPED AND/OR EDITTED FOR CLARITY. THEY DO NOT DEPICT ALL SCOPE OR MATERIAL - SEE FLOOR PLANS







THESE ISOMETRIC DRAWINGS ARE ONLY A GENRALIZED INTERPRETATION OF THE SPACE AND HAVE BEEN CROPPED AND/OR EDITTED FOR CLARITY. THEY DO NOT DEPICT ALL SCOPE OR MATERIAL - SEE FLOOR PLANS

