STREETS DIVISION Annual Report



2017

STREETS DIVISION SERVICES

SOLID WASTE

Recycling

Refuse

Large item

Brush

Leaves/Yard Waste

Drop-off Site

STREET SWEEPING &

ROADSIDE CLEANUP

Street Repair

Graffiti removal

Stump removal

Street sweeping

Mowing

SNOW & ICE

Salting

Sanding

Plowing

2017 BUDGET BREAKDOWN

Total Budget: \$25,338,705.99

Madison population estimate: 250,073

Cost for all services per resident per month: \$8.44 Snow & Ice, \$5,067,250.00, 20%

Street Sweeping & Roadside Cleanup, \$2,192,544.00, 9%

> Solid Waste, \$18,078,911.99, 71%

Population estimate from Wisconsin DNR



Solid Waste & Recycling Services

SOLID Waste & Recycling

Improvements for 2019

- Refuse collection in 100 Madison Parks
- Increasing route efficiency.
 - Removing 3 automated collection trucks

Collection costs Tipping fees Transfer station operations Resource recovery fees *Cost offsets/revenue* Total \$18,078,911.99*

TONS OF REFUSE COLLECTED: 43,351.74

TONS OF RECYCLING COLLECTED: 18,757.20

TONS OF BRUSH COLLECTED: 5,515.36

TONS OF YARD WASTE COLLECTED (APPROX.): 14,372

Recycling challenges & opportunities

Chinese import restrictions

- Rigid plastic program ended
- Prices for commodities volatile & will impact budget

Organics

- Pilot ended
- New opportunities to provide this service

In 2017 59.7% of waste collected was recycled







Madison's recycling program started September 1968.

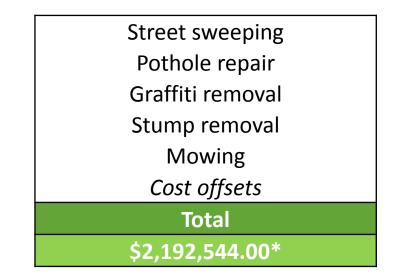
STREET Sweeping & ROADSIDE CLEANUP



STREET SWEEPING & ROADSIDE CLEANUP

Improvements for 2019


- New sweeping scheduling will increase capacity by 3000 hours
 - No new employees
 - No new equipment



STUMP REMOVAL: o 2,443 removed

SWEEPING:

- 4,551.11 tons of material swept from the streets.
- Each street swept at least 9 times
- Shared-use paths swept 8 times




SNOW & ICE Services Snow & Ice

Budget total for January 2017 to December 2017

This slide does not include budget info for January to April 2018.





2017-2018

SALT

USE ONLY

000

0

0

Winter totals	
General plows	4*
Total inches of snow	44.4
Total event days	34

and the second line

Work totals	
Days deployed	74
Shifts worked	101

Material used	
Tons of Salt	6,705.00
Tons of Sand	7,369.80
Gallons of Saltwater Brine	56,053.00

*all general plows occurred in 2018

PLOWING STREETS

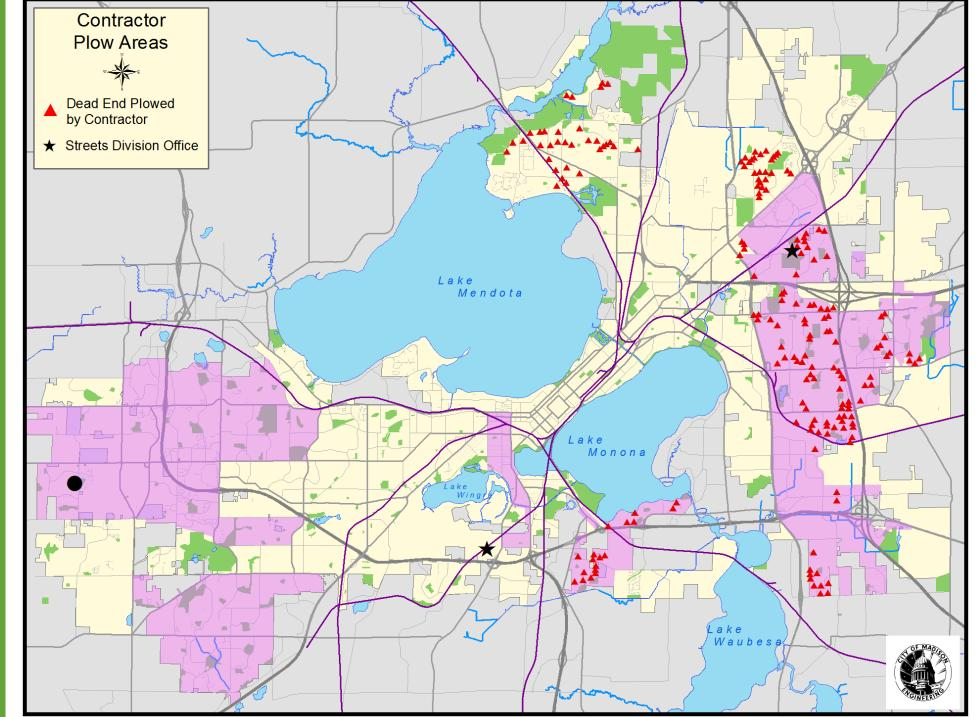


Snow plowing

- Lost major contractor in 2017/2018
- Retaining/recruiting contractors to retain current level of service is an issue

Improvements for 2018/2019

- Addressing contractor issue with multi-year contracts and other means
- Upgrading employee overtime call-in procedure to automated system



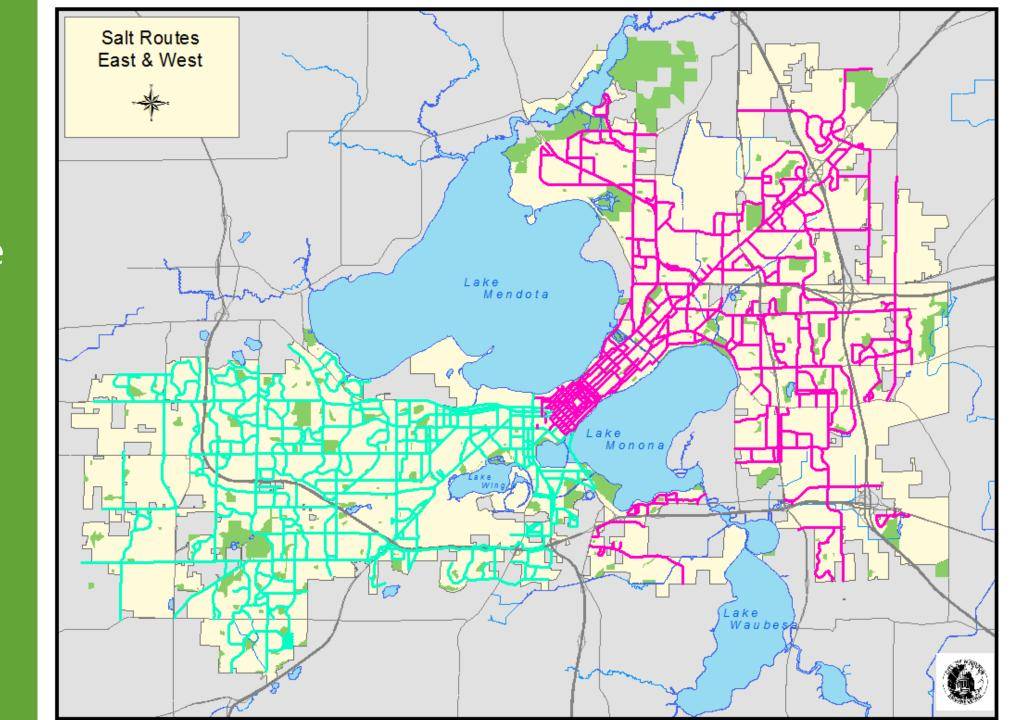
SALT USE



Salt routes

 900.2 lane miles salted

 50.6% of all lane miles in Madison



Understanding salt usage

Industry standards/best practices are known for salt application rates

• Streets Division's spreaders set to discharge a maximum of 300 pounds of salt per lane mile

How long salt stays in the roads and when to apply a second or third treatment is unknown • How streets look is the best guide

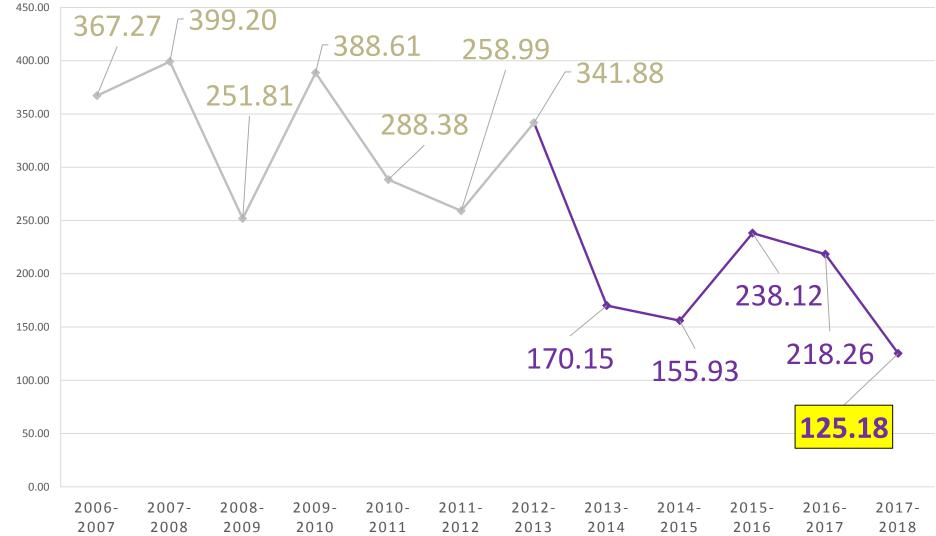
Historically, Streets referred to snowstorms as "events"

 During an event, the routes may be salted multiple times, depending on conditions & length of storm

Salt application rate 2006 - 2018

POUNDS OF SALT PER SALTED LANE PER EVENT (ASSUMES 3.5 APPLICATIONS PER EVENT)

	Snow Total	
Year	(inches)	Events
2006-2007	55.10	24
2007-2008	101.40	36
2008-2009	72.00	31
2009-2010	51.60	22
2010-2011	73.40	38
2011-2012	31.40	23
2012-2013	70.60	34
2013-2014	59.20	60
2014-2015	33.70	36
2015-2016	32.70	21
2016-2017	44.00	27
2017-2018	44.40	34



Salt reduction next steps

Adding two new salt routes to the east side

Scales at facilities will provide precise weight of salt on trucks

• At present, we know **approximately** the tonnage a salt spreader holds and operator reports **approximately** how much they use

GPS should allow for precise routing & improved monitoring

- And more manager & operator accountability
- And more appreciation of operator expertise of their routes

Continued participation in the Winter Salt Certification trainings from City Engineering

Questions?

streets@cityofmadison.com



www.cityofmadison.com/streets

Streets West: 608-266-4681

Streets East: 608-246-4532

Streets Superintendent: 608-266-4680

Recycling Coordinator: 608-267-2626

