## **URBAN DESIGN COMMISSION APPLICATION**



City of Madison **Planning Division** 126 S. Hamilton St. P.O. Box 2985 Madison, WI 53701-2985 (608) 266-4635

1. Project Information

**UDC** meeting date requested

4. Applicant, Agent, and Property Owner Information Dan Yoder

Project contact person Same as above

☐ New development

**Applicant name** 

Street address

Street address Telephone

Street address

Telephone

Telephone

Address:

Title:

3. Project Type



Complete all sections of this application, including the desired meeting date and the action requested.

If you need an interpreter, translator, materials in alternate formats or other accommodations to access these forms, please call the phone number above immediately.

2. Application Type (check all that apply) and Requested

Property owner (if not applicant) Don T. Miller Inc.

6083588686

of Madison continuing Division S. Hamilton St. Box 2985 clison, WI 53701-2985 B) 266-4635	FOR OFFICE USE ONLY:  Paid Receipt #  Date received  Received by  Aldermanic District
	Zoning District  Urban Design District  Submittal reviewed by  AGENDA ITEM # CITY OF MADISON ALD. DIST
ect Information ress: 5425 High Crossing Blvd Madison WI 5 : Don Miller Subaru	l フ: ( S Planning & Community
lication Type (check all that apply) and Requested Da meeting date requested November 8th  New development □ Alteration to an existing of Informational □ Initial approval	te & Economic Development or previously-approved development 以 Final approval
Project in an Urban Design District Project in the Downtown Core District (DC), Urban Mixed-Use District (UMX), or Mixed-Use Center District (MXC) Project in the Suburban Employment Center District (SEC), Campus Institutional District (CI), or Employment Campus District (EC) Planned Development (PD)  General Development Plan (GDP) Specific Implementation Plan (SIP)	Signage  □X Comprehensive Design Review (CDR)  □ Signage Variance (i.e. modification of signage height, area, and setback)  Other  □ Please specify
t address 126 S First St  ohone 6084372320  ect contact person Same as above et address	Company Sign Art Studio  City/State/Zip Mount Horeb, WI 53572  Email Dan@signartmadison.com  Company  City/State/Zip Email
erty owner (if not applicant) Don T. Miller Inc.	City/State/Zip Madison WI 53713

Email \_\_dtmiller@donmiller.com

5. Re	quired Submittal Materials		
	Application Form	)	
	Letter of Intent		Each submittal must include fourteen (14)
	<ul> <li>If the project is within an Urban Design District development proposal addresses the district criteria</li> </ul>	ct, a summary of how the a is required	11" x 17" collated paper copies. Landscape and
	<ul> <li>For signage applications, a summary of how the provided the applicable CDR or Signage Variance review</li> </ul>	oposed signage is consistent criteria is required.	Lighting plans (if required) must be full-sized. Please
	Development plans (Refer to checklist provided below	for plan details)	refrain from using plastic
	Filing fee	,	covers or spiral binding.
	Electronic Submittal*		
be	th the paper copies and electronic copies <u>must</u> be submit scheduled for a UDC meeting. Late materials will not be ac pearance.	ted prior to the application dead ccepted. A completed application	line before an application will form is required for each UDC
Coi	projects also requiring Plan Commission approval, applica mmission consideration prior to obtaining any formal act ible when reduced.	ants must also have submitted an tion (initial or final approval) fror	accepted application for Plan n the UDC. All plans must be
con pro not	ectronic copies of all items submitted in hard copy are re npiled on a CD or flash drive, or submitted via email to <u>ud</u> ject address, project name, and applicant name. Electroni allowed. Applicants who are unable to provide the mater 5-4635 for assistance.	lcapplications@cityofmadison.cor ic submittals via file hostina servic	n. The email must include the
6. Ap	plicant Declarations		
1.	Prior to submitting this application, the applicant is r Commission staff. This application was discussed wi 10/04/2017	required to discuss the proposed ithJanine Glaeser	d project with Urban Design
2.	The applicant attests that all required materials are incinformation is not provided by the application deadline, that agenda for consideration.	cluded in this submittal and und ne application will not be placed on	erstands that if any required an Urban Design Commission
Арр	olicant name Dan Yoder		uthorized agent
Aut	horized signature of <u>Property Owner</u>	11/egu	Date 10/09/17
	X SEE AUTHORIT		4 190 x 7=70 A
7. App	olication Filing Fees	7-10-11	
of t Con	s are required to be paid with the first application for eithe he combined application process involving the Urban Des nmon Council consideration. Make checks payable to City n \$1,000.	sign Commission in conjunction v	vith Plan Commission and/or
Plea	ase consult the schedule below for the appropriate fee fo	r your request:	
	Urban Design Districts: \$350 (per §35.24(6) MGO).	A filing fee is not required for	cho following project
	Minor Alteration in the Downtown Core District (DC) or Urban Mixed-Use District (UMX): \$150 (per §33.24(6)(b) MGO)	applications if part of the cominvolving both Urban Design C Commission:	bined application process
	Comprehensive Design Review: \$500 (per §31.041(3)(d)(1)(a) MGO)	Project in the Downtown Co Mixed-Use District (UMX), or	ore District (DC), Urban Mixed-Use Center District (MXC)
	Minor Alteration to a Comprehensive Sign Plan: \$100 (per §31.041(3)(d)(1)(c) MGO)	Project in the Suburban Em	• • •
	All other sign requests to the Urban Design Commission, including, but not limited to: appeals from the decisions of the Zoning Administrator,	Campus District (EC)  — Planned Development (PD	): General Development

requests for signage variances (i.e. modifications of

signage height, area, and setback), and additional sign code approvals: \$300 (per §31.041(3)(d)(2) MGO)

Plan (GDP) and/or Specific Implementation Plan (SIP)

Planned Multi-Use Site or Residential Building Complex

#### October 3rd 2017

Urban Design Commission
Department of Planning and Development
215 Martin Luther King, Jr. Blvd.
Madison, WI 53701

Re: Comp Design Review
Don Miller Subaru East
5425 High Crossing Blvd
Madison, WI 53718

**Project Name:** Don Miller Subaru East

Madison, WI 53704 Parcel# 081023301047

Owner: Don T Miller

Don Miller Inc. 5822 Odana Rd Madison, WI 53719

General Contractor: KF Sullivan

1314 Emil St

Madison, WI 53713

Signage Subcontractor: Sign Art Studio

126 S. First Street

Mount Horeb, WI 53572

To Whom It May Concern,

Within the enclosed attachments you will find our formal sign package proposal for 5401 High Crossing Blvd

The sign package includes a total of 5 wall signs on the west elevation and a total of 1 sign on the south elevation. Additionally the sign package includes 1 pole sign along High Crossing Blvd and one directional ground sign that does not require a sign permit as it is 3sq.ft. and contain parking lot directional information.

For the west elevation we are asking for exceptions to the sign code and they are as follows:

- We are asking for an additional signable area for the Subaru logo (NO3).
   This sign is sized well under what would be normally allowed by code if it were in a code compliant signable area.
- 2) We are asking for an exception to exceed the 30% of the signable area for SUBARU letters (NO4) and Don Miller letters (NO5).

All other signs on the west elevation would be complaint under the provisions for accessory signs allowed in Chapter 31 sign code.

The wall sign on the south elevation is code compliant as well as the main pole sign along High Crossing and drive entry parking lot directional sign.

Thank you for your consideration,

Dan Yoder Sign Art Studio 608-437-2320 Sec. 31.043(4) (b) Comprehensive Design Review Criteria. The UDC shall apply the following criteria upon review of an application for a Comprehensive Sign Plan:

1. The Sign Plan shall create visual harmony between the signs, building(s), and building site through unique and exceptional use of materials, design, color, any lighting, and other design elements; and shall result in signs of appropriate scale and character to the uses and building(s) on the zoning lot as well as adjacent buildings, structures and uses.

We feel that the attached sign plan is of an appropriate scale to the building and the dealerships branding needs. The building implements some very aesthetically pleasing architectural features such as the vertical masonry column next to a very well designed entry feature. The proposed sign locations compliment the building features to create an effective yet classy overall appearance. Additionally the proposed sign package is consistent in scope with other car dealerships in the area such as Toyota East and Zimbrick East.

The proposed sign package also mimics, in scope, the previously approved Don Miller East sign package which was approved in 2011

2. Each element of the Sign Plan shall be found to be necessary due to unique or unusual design aspects in the architecture or limitations in the building site or surrounding environment; except that when a request for an Additional Sign Code Approval under Sec. 31.043(3) is included in the Comprehensive Design Review, the sign(s) eligible for approval under Sec. 31.043(3) shall meet the applicable criteria of Sec. 31.043(3), except that sign approvals that come to Comprehensive Design Review from MXC and EC districts pursuant to 31.13(3) and (7) need not meet the criteria of this paragraph.

We feel that the proposed signage plan is necessary due to the surrounding dealerships who have sign packages similar in size and scope.

3. The Sign Plan shall not violate any of the stated purposes described in Secs. 31.02(1) and 33.24(2).

The proposed sign plan does not violate these sated purposes

- 4. All signs must meet minimum construction requirements under Sec. 31.04(5). All signs meet and exceed the minimum construction requirements under Sec. 31.04(5)
  - 5. The Sign Plan shall not approve Advertising beyond the restrictions in Sec. 31.11 or Off-Premise Directional Signs beyond the restrictions in Sec. 31.115.

The sign plan does not include any advertising signs or off premise directional signs

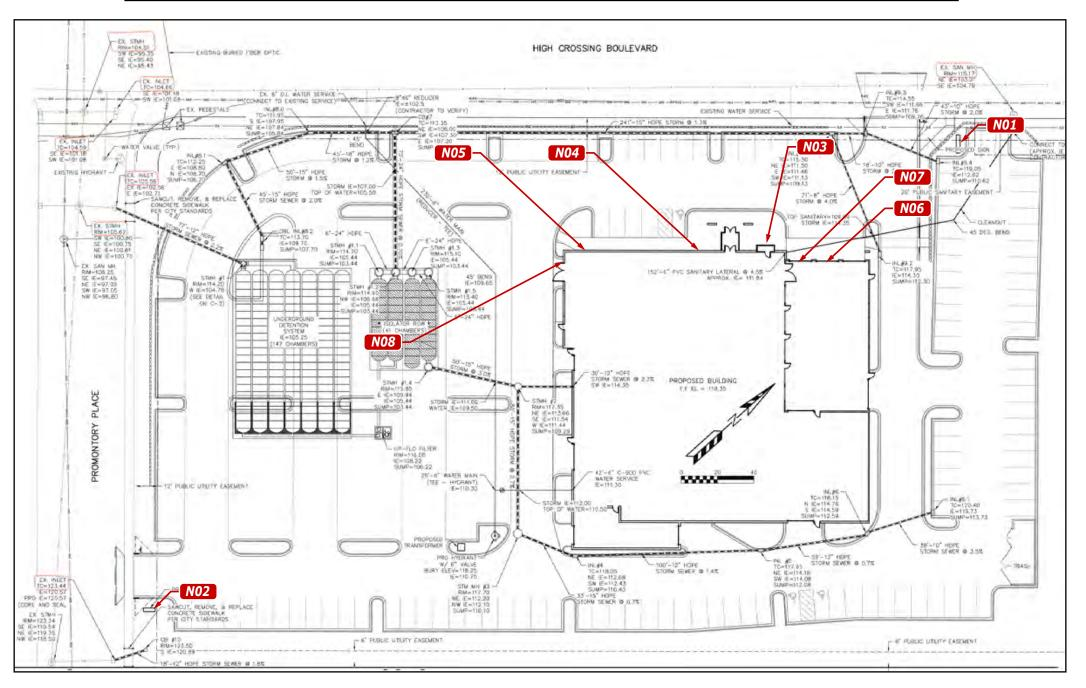
- 6. The Sign Plan shall not be approved if any element of the plan:
  - a. presents a hazard to vehicular or pedestrian traffic on public or private property,
  - b. obstructs views at points of ingress and egress of adjoining properties,
  - c. obstructs or impedes the visibility of existing lawful signs on adjacent property, or
  - d. negatively impacts the visual quality of public or private open space.

The proposed sign plan complies with all items in this section.

7. The Sign Plan may only encompass signs on private property of the zoning lot or building site in question, and shall not approve any signs in the right of way or on public property.

All proposed signage is on private property


SIGN#	D/F or S/F	ILL or N-ILL	DESCRIPTION	DIMENSIONS
N01	D/F	ILL	P30 Pylon	4′ 4″h x 7′ 10″w
N02	D/F	N-ILL	Custom Directional	18"h x 24"w
N03	S/F	ILL	SUB.LOGO.53	53"h x 8' 0"w
N04	S/F	ILL	CLB.36.ILLUM.LETTERS	36"h x 25'7-3/4"w
N05	S/F	ILL	DEALER NAME LETTERS	24"h x 19' 8-7/8"w
N06	S/F	ILL	SERVICE LETTERS	24"h x 13' 9-1/4"w
N07	S/F	ILL	CUSTOM EXPRESS LETTERS	18"h x 10'0"w
N08	S/F	ILL	LOGO & LETTERS	36"h x 62-1/2"w & 24"h x 17' 1-1/4"w
N09	S/F	N-ILL	BRUSHED FABRICATED LOGO	48"h x 7' 5-7/16"w





TITLE		DWG BY	DATE 00 05 47	DATE	REVISION BY	THIS
	Subaru	AFR	09.25.17	09.29.17	Revised N01	DRAW
ADDRESS	CUROZOVA O D. MANIL C. L. E		DWG NUM	10.05.17	Permit changes made	USE II
	SUB07261.2 Don Miller Subaru East		B75650			BEING
	5425 High Crossing Boulevard		5,0000			I II IS
	3423 riigii Crossing boulevard		SHEET			OUTS
	Madison, WI 53718		1			IS IT

## **PROPOSED PLAT**





TITLE		DWG BY	DATE		DATE	REVISION	BY	Т
	Subaru	AFR		09.25.17	09.29.17	Revised N01	JHH	D
					10.05.17	Permit changes made	.AFR	15
ADDRESS	SUB07261.2 Don Miller Subaru East		DWG NUM	B75650	10.05.17	remit changes made	AFK	BI
	5425 High Crossing Boulevard		SHEET		1			0
	Madison, WI 53718		JIILLI	2				IS
	1414413011, 441 337 10			_				1 0

## **NEW/ RENOVATED DEALER PHOTOS**









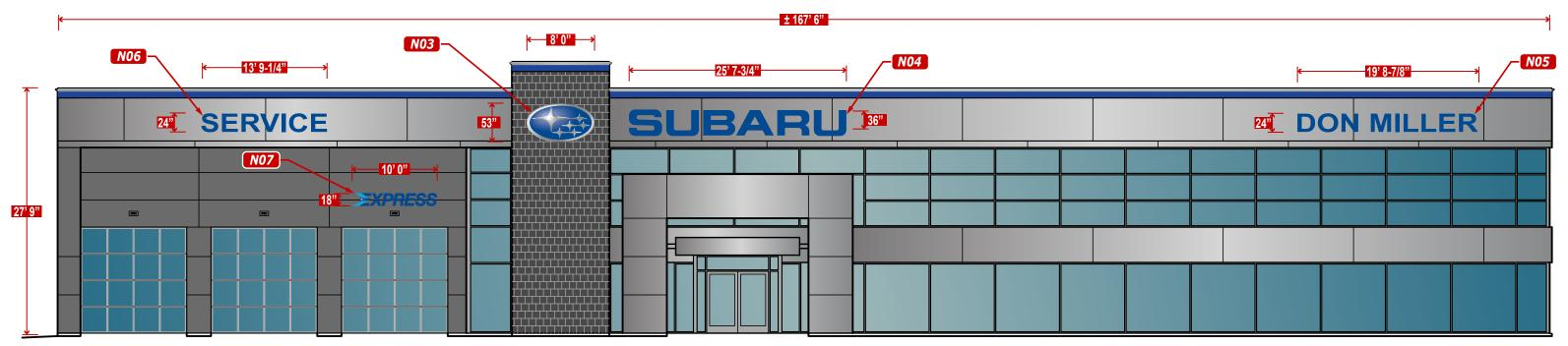


ITLE	Subaru	DWG BY	FR	DATE	09.25.17
DDRESS	SUB07261.2 Don Miller Subaru East			DWG NUM	B75650
	5425 High Crossing Boulevard Madison, WI 53718			SHEET	3

DATE	REVISION	Y
09.29.17	Revised N01JH	Н
10.05.17	Permit changes made	-R

THIS IS AN ORIGINAL UNPUBLISHED DRAWING CREATED BY P.S.C.O. IT IS SUBMITTED FOR YOUR PERSONAL USE IN CONJUNCTION WITH A PROJECT BEING PLANNED FOR YOU BY P.S.C.O. IT IS NOT TO BE SHOWN TO ANYONE OUTSIDE YOUR ORGANIZATION NOR IS IT TO BE USED, COPIED, REPRODUCED, OR EXHIBITED IN ANY FASHION.

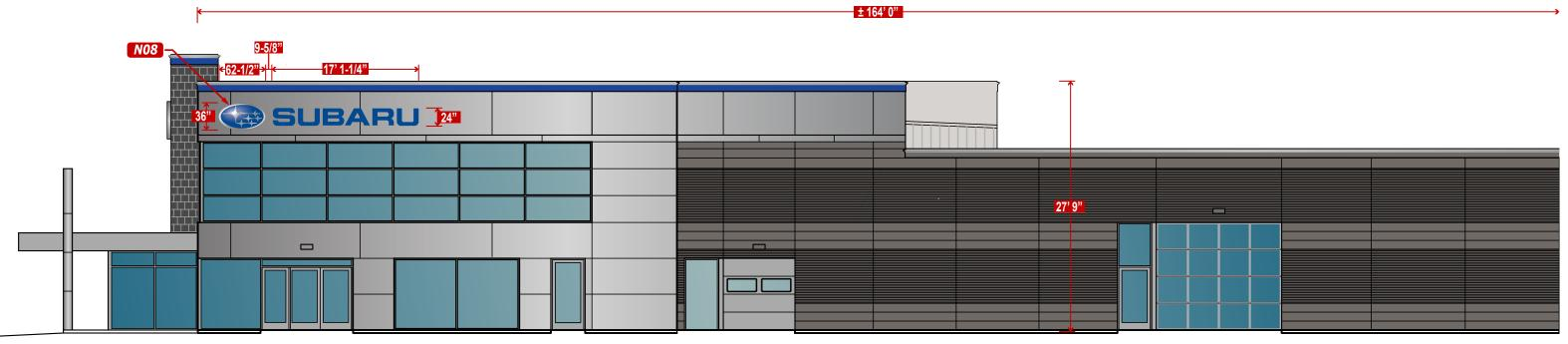
N03 53" Illum Logo - 8' 0"w (35.3 Sq Ft)
 N04 36" Illum Blue Channel Letters "SUBARU" - 25' 7-3/4" OAL (76.9 Sq Ft)
 N05 24" Illum Blue Channel Letters "DON MILLER" - 19' 8-7/8" OAL (39.5 Sq Ft)
 N06 24" Illum Blue Channel Letters "SERVICE" - 13' 9-1/4" OAL (27.5 Sq Ft)
 N07 18" Illum Blue Channel Letters "EXPRESS" - 10' 0" OAL (15.0 Sq Ft)



West Elevation Scale: 3/32" = 1/8"

PHILADELPHIA <b>SIGN</b>
BRINGING THE WORLD'S BRANDS TO LIFE

TITLE		DWG BY	DATE	00.05.45	DATE	REVISION BY	THIS
	Subaru	AFR		09.25.17	09.29.17	Revised N01 JHH	DRAW IS SUI
ADDRESS	CUROZOVA O D. NAVII. C. I		DWG NUM		10.05.17	Permit changes made	USE II
/ IDDITESS	SUB07261.2 Don Miller Subaru East		BWG ROW	B75650			BEING
	5425 High Crossing Boulevard			B7 3030			IT IS I
			SHEET				OUTS IS IT
	Madison, WI 53718			4			OR EX



**South Elevation** 

Scale: 3/32" = 1/8"



TLE	Subaru	DWG BY	AFR	DATE	09.25.17
ODRESS	SUB07261.2 Don Miller Subaru East 5425 High Crossing Boulevard			DWG NUM	B75650
	Madison, WI 53718			SHEET	5

REVISION	BY
Revised N01	JHH
Permit changes made	AFR

THIS IS AN ORIGINAL UNPUBLISHED DRAWING CREATED BY P.S.C.O. IT IS SUBMITTED FOR YOUR PERSONAL USE IN CONJUNCTION WITH A PROJECT BEING PLANNED FOR YOU BY P.S.C.O. IT IS NOT TO BE SHOWN TO ANYONE OUTSIDE YOUR ORGANIZATION NOR IS IT TO BE USED, COPIED, REPRODUCED, OR EXHIBITED IN ANY FASHION.

DATE 09.29.17 10.05.17







TITLE	Subaru	DWG BY	AFR	DATE	09.25.17
ADDRESS	SUB07261.2 Don Miller Subaru East 5425 High Crossing Boulevard			DWG NUM	B75650
	Madison, WI 53718			SHEET	6

THIS IS AN ORIGINAL UNPUBLISHED DRAWING CREATED BY P.S.C.O. IT IS SUBMITTED FOR YOUR PERSONAL USE IN CONJUNCTION WITH A PROJECT BEING PLANNED FOR YOU BY P.S.C.O. IT IS NOT TO BE SHOWN TO ANYONE OUTSIDE YOUR ORGANIZATION NOR IS IT TO BE USED, COPIED, REPRODUCED, OR EXHIBITED IN ANY FASHION.

DATE

09.29.17

10.05.17


## **CODE COMPLIANT PAGE**

**SIGNABLE AREA** 

68"h x 106' 6"w = 603 sq ft

**SIGNS** 

36"h x 723"w = 180.75 sq ft

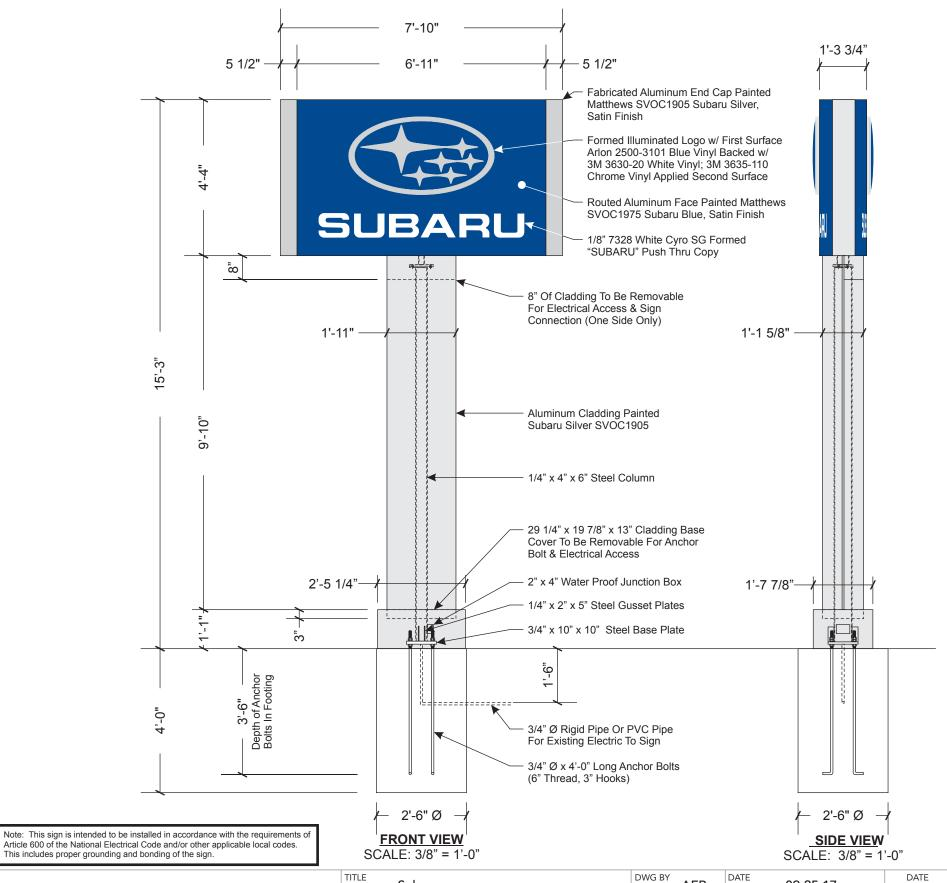


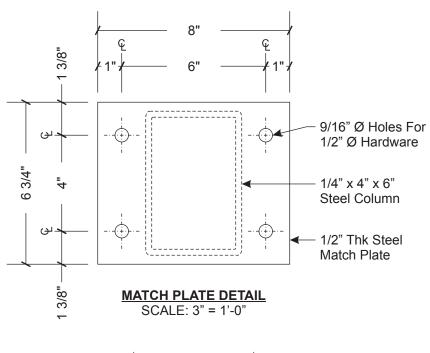
**West Elevation** Scale: 3/32" = 1/8"

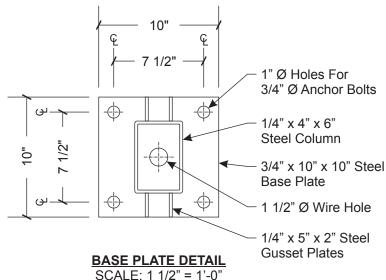


TITLE	Subaru	DWG BY	AFR	DATE	09.25.17	DATE 09.29.17	REVISION Revised N01
ADDRESS	SUB07261.2 Don Miller Subaru East 5425 High Crossing Boulevard Madison, WI 53718			DWG NUM SHEET	B75650	10.05.17	

..JHH







**Electrical Load** 1.74 Amps @ 120 Volts **Electrical Reg'mts** 

HARDWARE LIST								
Description	Hardware	Qty						
Match Plate Hardware	1/2" Ø x 2 1/2" Lg Hex Bolts w/ Nuts & (2) Flat (1) Lock Washer Per Bolt	4						
Anchor Bolt Hardware	3/4" Ø x 4'-0" Lg Bolt 6" Thread / 3" Hook (3) Nuts (2) Flat Washers Per Bolt	4						

Note: Unless Otherwise Noted

- All Hardware to be SAE J429 Grade 2
- All Anchor Bolts to be ANC F1554-GR55 Grade 55
- All Anchor Bolt Nuts to be Heavy Hex Nuts A563A
- All Anchor Bolt Washers to be F844

(1) 20 Amp/120 Volt Circuits

1.	Sufficient Primary Circuit In Vicinity Of Si	ign
	By Others.	-

- Final Primary Hook-up By Sign Installer, Where Allowed By Local Codes.
- 3. Sign Shall Be U.L. Listed.

**STANDARD PYLON NOTES:** 

- Soil Assumed To Be Medium Clay, Or Better, With Minimum Soil Bearing Capacity Of 2,500 PSF.
- 5. Concrete 2,500 PSI @ 28 Days.
- 6. Reinforcing Steel Shall Be ASTM A615 GR-40.
- 7. Structural Steel Shall Be ASTM A36.
- 8. All Welds Shall Conform To A.W.S Standards.



TITLE	Subaru	DWG BY	AFR	DATE	09.25.17	
ADDRESS	SUB07261.2 Don Miller Subaru East 5425 High Crossing Boulevard			DWG NUM	B75650	
	Madison, WI 53718			SHEET	8	

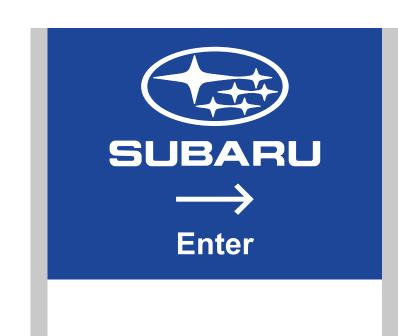
REVISION Revised N01 JHH. Permit changes made

THIS IS AN ORIGINAL LINPUBLISHED DRAWING CREATED BY P.S.C.O. IT
IS SUBMITTED FOR YOUR PERSONAL JSE IN CONJUNCTION WITH A PROJECT BEING PLANNED FOR YOURY P.S.C.O. T IS NOT TO BE SHOWN TO ANYONE OUTSIDE YOUR ORGANIZATION NOR IS IT TO BE USED, COPIED, REPRODUCED OR EXHIBITED IN ANY FASHION.

09.29.17

10.05.17





Side A Side B

36"

18"

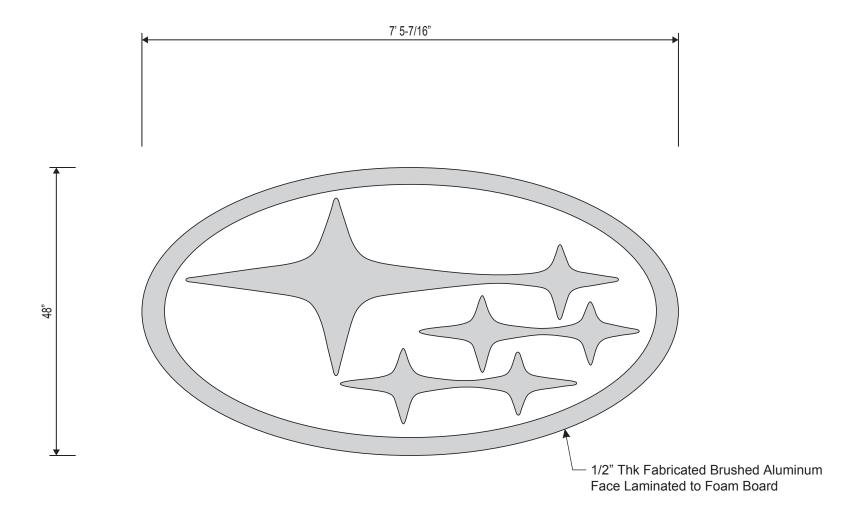


TITLE	Cult and	DWG BY	DATE	09.25.17	DATE	REVISION
	Subaru	AFK		09.25.17	09.29.17	Revised N01
ADDRESS	SUB07261.2 Don Miller Subaru East		DWG NUM <b>B75650</b>	10.05.17	Permit changes made	
	5425 High Crossing Boulevard Madison, WI 53718		SHEET	9		

THIS IS AN ORIGINAL UNPUBLISHED DRAWING CREATED BY P.S.C.O. IT IS SUBMITTED FOR YOUR PERSONAL USE IN CONJUNCTION WITH A PROJECT BEING PLANNED FOR YOU BY P.S.C.O. IT IS NOT TO BE SHOWN TO ANYONE OUTSIDE YOUR ORGANIZATION NOR IS IT TO BE USED, COPIED, REPRODUCED, OR EXHIBITED IN ANY FASHION.

JHH.

- 1/2" thk Stars/Ring Consisting of Brushed Aluminum Face Laminated to Foam Board
- Interior Location TBD




## NON-ILLUMINATED BRUSHED ALUMINUM LOGO

Scale: 3/4" = 1' 0"

PHILADELPHIA <b>SIGN</b>
BRINGING THE WORLD'S BRANDS TO LIFE

TITLE		DWG BY	DATE		DATE	REVISION	THIS IS
	Subaru	AFR	09.25	5.17	09.29.17	Revised N01 JHH	DRAW
							IS SUB
ADDRESS	CUDOZOZA O D. MAILL C. L. E		DWG NUM		10.05.17	Permit changes made	USE IN
	SUB07261.2 Don Miller Subaru East		B7565	50			BEING
	EAGE III als Consider Devilored		D/30.	30			IT IS N
	5425 High Crossing Boulevard		SHEET				OUTSI
	Madison, WI 53718		3ПЕЕТ				IS IT T
	Madison, Wi 337 to		10				OR FX

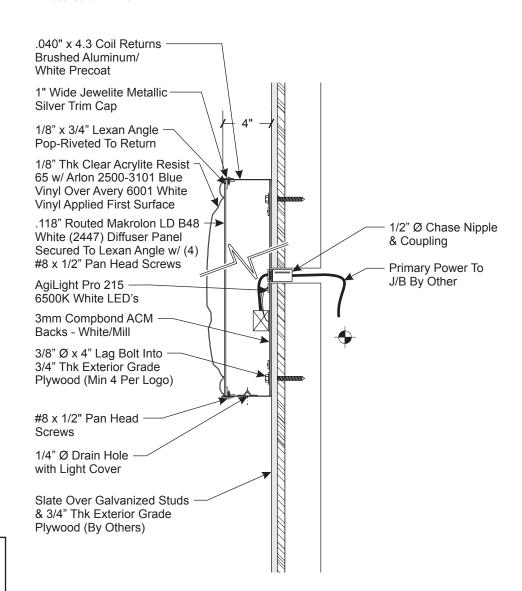


**N03** - 53" ILLUM LOGO

Scale: %" = 1'0"

**N04** - 36" ILLUM CHANNEL LETTERS

Scale:  $\frac{3}{8}$ " = 1'0"



.040" x 4.3 Coil Returns Brushed Aluminum/ White Precoat 1" Wide Jewelite Metallic Silver Trim Cap 3/16" #2447 White Acrylic w/ -1/2" Ø Chase 3M 3635-8057 Perforated Day Nipple & Coupling Night Vinyl Laminated To Face (Blue By Day, White By Night) Low Voltage 3mm beBond ACP Secondary Backs - White/Mill Wiring: 3-Wire (PLTC) 14 GA AgiLight Pro 215 -6500K White LED's Supply Wire 1/4" Ø x 1 1/2" Sheet Metal Screws Into Wall Panels **LED Power Supply** (Minimum 4 Per Letter) In Enclosure w/ Shut-off Switch #8 x 1/2" Pan Head Screws 1/4" Ø Drain Holes w/ 1/2" Ø Flexible Light Shield Cover Conduit For (Min 1 Per Letter Stroke) Primary Hook-up Silver Alucobond Aluminum Wall Panels Over Existing Lockable Disconnect Switch To Be Supplied Dealership Fascia By Others w/ Primary Power

> **LETTER CROSS SECTION** SCALE: 1 1/2" = 1'-0"

3.0 Amps @ 120 Volts **ELECTRICAL REQ'MTS** 

(1) 20 Amp/120 Volt Circuit

**ELECTRICAL LOAD** 

### STANDARD LETTER NOTES:

- 1. Sufficient Primary Circuit In Vicinity Of Sign By Others.
- 2. Letter To Letter Wiring & Final Primary Hook-up By Sign Installer, Where Allowed By Local Codes.
- 3. Sign Shall Be U.L. Listed.
- 4. Mounting Hardware By Sign Installer.
- 5. Full Size Drilling Template Furnished With Sign.
- 6. This Sign has been Designed with the Criteria as set forth in the IBC 2003 & IBC 2006. The Design Meets or Exceeds those Requirements
- for the Geographical Location in Which it is to be Erected.

## **LOGO CROSS SECTION**

SCALE: 1 1/2" = 1'-0"



**ELECTRICAL LOAD** 

2.0 Amps @ 120 Volts

**ELECTRICAL REQ'MTS** 

(1) 20 Amp/120 Volt Circuit

3. Sign Shall Be U.L. Listed.

By Others.

STANDARD WALL SIGN NOTES:

1. Sufficient Primary Circuit In Vicinity Of Sign

2. Final Primary Hook-up By Sign Installer,

Where Allowed By Local Codes.

4. Mounting Hardware By Sign Installer.

TITLE		DWG BY	DATE		DATE	REVISION	BY	THIS IS A
	Subaru	AFR		09.25.17				DRAWING
	Sabara	7 (1)		07.20.17	09.29.17	Revised N01	JHH	IS SUBMI
ADDRESS			DWG NUM		10.05.17	Permit changes made	AFR	USE IN CO
ADDRESS	SUB07261.2 Don Miller Subaru East		DVVG INUIVI	D75/50				BEING PL
				B75650				
	5425 High Crossing Boulevard				-			IT IS NOT OUTSIDE
			SHEET					IS IT TO
	Madison, WI 53718			11				IS IT TO OR EXHIB
	•			• • •				OK EVUID

IS AN ORIGINAL UNPUBLISHED WING CREATED BY P.S.C.O. IT
UBMITTED FOR YOUR PERSONAL N CONJUNCTION WITH A PROJECT G PLANNED FOR YOURY P.S.C.O. NOT TO BE SHOWN TO ANYONE SIDE YOUR ORGANIZATION NOR TO BE USED, COPIED, REPRODUCED EXHIBITED IN ANY FASHION. 19' 8-7/8"

# DON MILLER

N05 - 24" ILLUM CHANNEL LETTER

Scale: 3/8'' = 1'0''



N06 - 24" ILLUM CHANNEL LETTER

Scale: 3/8'' = 1'0''



NO7 - 18" ILLUM CHANNEL LETTER

Scale: 1/2" = 1'0"

#### **STANDARD LETTER NOTES:**

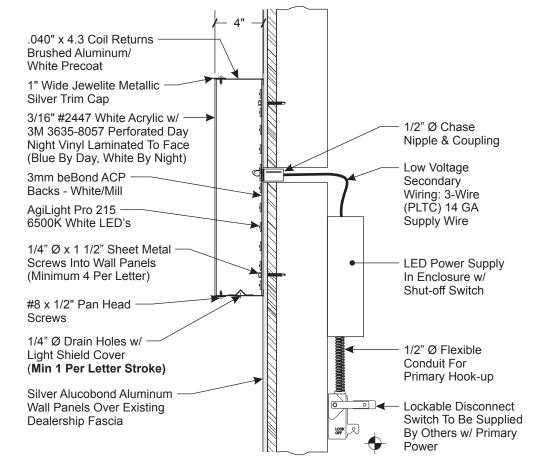
- 1. Sufficient Primary Circuit In Vicinity Of Sign
- 2. Letter To Letter Wiring And Final Primary Hook-up By Sign Installer, Where Allowed By Local Codes.
- 3. Sign Shall Be U.L. Listed.
- 4. Mounting Hardware By Sign Installer.
- 5. Full Size Drilling Template Furnished With Sign.

**ELECTRICAL LOAD** 2.0 Amps @ 120 Volts

**ELECTRICAL REQ'MTS** (1) 20 Amp/120 Volt Circuit



_							
_				1		1	
	TITLE	Subaru		DWG BY	AFR	DATE	09.25.17
	ADDRESS		on Miller Subaru East ssing Boulevard			DWG NUM	B75650
		Madison, WI 5				SHEET	12



LETTER CROSS SECTION SCALE: 1 1/2" = 1'-0"

> THIS IS AN ORIGINAL LINPLIBLISHED DRAWING CREATED BY P.S.C.O. IT
> IS SUBMITTED FOR YOUR PERSONAL BEING PLANNED FOR YOU BY P.S.C.O. OUTSIDE YOUR ORGANIZATION NOR IS IT TO BE USED, COPIED, REPRODUCED OR EXHIBITED IN ANY FASHION.

JHH

REVISION

Revised N01

Permit changes made

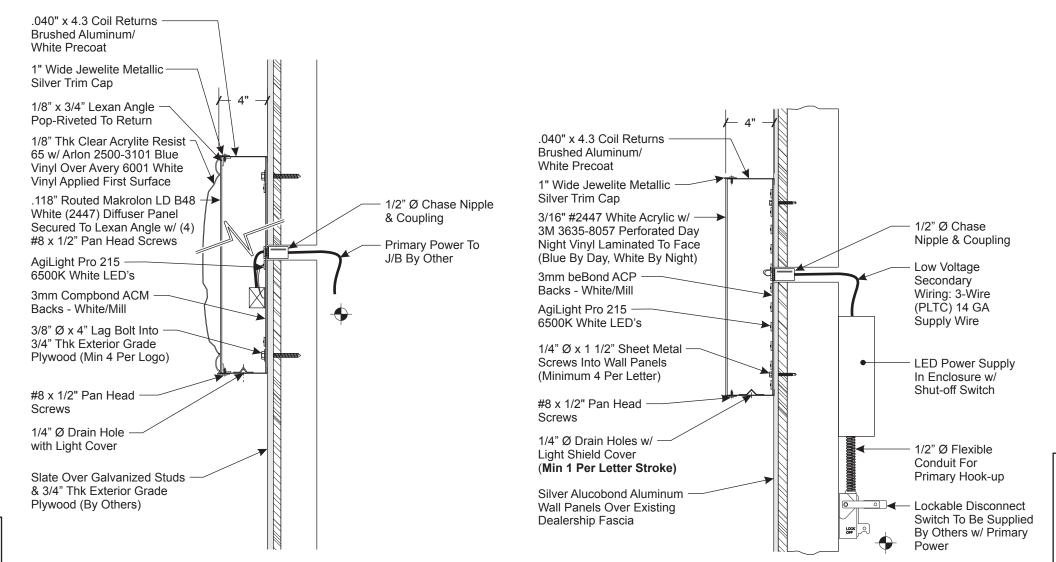
DATE

09.29.17

10.05.17

#### NO8 - 36" ILLUM LOGO & 24" CHANNEL LETTERS

Scale:  $\frac{1}{2}$ " = 1'0"



**LOGO CROSS SECTION** 

**LETTER CROSS SECTION** SCALE: 1 1/2" = 1'-0"

**ELECTRICAL LOAD** 3.0 Amps @ 120 Volts

**ELECTRICAL REQ'MTS** (1) 20 Amp/120 Volt Circuit

#### **STANDARD LETTER NOTES:**

- 1. Sufficient Primary Circuit In Vicinity Of Sign By Others.
- 2. Letter To Letter Wiring & Final Primary Hook-up By Sign Installer, Where Allowed By Local Codes.
- 3. Sign Shall Be U.L. Listed.
- 4. Mounting Hardware By Sign Installer.
- 5. Full Size Drilling Template Furnished With Sign.
- 6. This Sign has been Designed with the Criteria as set forth in the IBC 2003 & IBC 2006. The Design Meets or Exceeds those Requirements for the Geographical Location in Which it is to be Erected.

### **STANDARD WALL SIGN NOTES:**

- 1. Sufficient Primary Circuit In Vicinity Of Sign By Others.
- 2. Final Primary Hook-up By Sign Installer. Where Allowed By Local Codes.
- 3. Sign Shall Be U.L. Listed.

**ELECTRICAL LOAD** 

2.0 Amps @ 120 Volts

**ELECTRICAL REQ'MTS** 

(1) 20 Amp/120 Volt Circuit

4. Mounting Hardware By Sign Installer.

# SCALE: 1 1/2" = 1'-0"

PHILADELPHIASIGN BRINGING THE WORLD'S BRANDS TO LIFE

						L		
TITLE	Subaru	DWG BY AFR	DATE	09.25.17	DATE 09.29.17	REVISION Revised N01	BY JHH	THIS IS DRAWIN IS SUBM
ADDRESS	SUB07261.2 Don Miller Subaru East		DWG NUM	B75650	10.05.17	Permit changes made	AFR	USE IN ( BEING P IT IS NO
	5425 High Crossing Boulevard Madison, WI 53718		SHEET	13				OUTSIDI IS IT TO OR EXHI

IS IS AN ORIGINAL UNPUBLISHED AWING CREATED BY P.S.C.O. IT SUBMITTED FOR YOUR PERSONAL IN CONJUNCTION WITH A PROJECT NG PLANNED FOR YOURY P.S.C.O. NOT TO BE SHOWN TO ANYONE TSIDE YOUR ORGANIZATION NOR T TO BE USED, COPIED, REPRODUCED EXHIBITED IN ANY FASHION.