City of Madison Landmarks Commission

APPLICATION

City of Madison Planning Division, 215 Martin Luther King Jr. Blvd., Suite LL.100, P.O. Box 2985, Madison, WI 53701-2985

| 4 | OF | MADI | 0 |
|-----|------|---------|----|
| 5 | | | 92 |
| 1.1 | 湎 | 1 | |
| 1 | Asc. | will be | 7/ |

| Project Address: 1706 | Regent St | | _ Aldermanic District: _ | SCONSIL |
|--|--|----------------------------------|-------------------------------------|-------------------------------|
| 2. PROJECT Project Title / Description: with was demo | | navage - d. | etacheel- | |
| This is an application for: (ch | | | | |
| ☐ Alteration / Addition to | | | | |
| ☐ Land Division/Combinat | tion of Designated Landma | rk site | | Legistar # |
| | a building adjacent to a De | | > L | |
| | a building in a Local Histor | _ | 0 | |
| □ Mansion Hill □ University Height | ☐ Third Lake Ridge | ☐ First Settlement | N USE | |
| □ Land Division/Combinat□ Mansion Hill□ University Height | tion in a Local Historic Distr Third Lake Ridge ts | ☐ First Settlement | G DIVISIO | |
| ☑ New Construction in a Lo ☐ Mansion Hill ☑ University Height | ocal Historic District (specifing Third Lake Ridge) ts | ☐ First Settlement | PLANNIN | |
| □ Demolition | | | | |
| ☐ Variance from the Histo | ric Preservation Ordinance | (Chapter 41) | | F MADISON |
| ☐ Referral from Common | Council, Plan Commission, | or other referral | CITY | 1 Minor |
| (Please contact the Hist | Rescission or Historic Distri toric Preservation Planner for spec | - | APF | |
| Other (specify): 3. APPLICANT Natalie Applicant's Name: Christian Address: 1706 Regent Telephone: (608) 772 - | e Rudolph n Wolf St Madison, WI 9665 | Company: 53426 E-mail: Siemens | & Eco | ning & Commu nomic Develor |
| Property Owner (if not applice Address: | ant): | | <u> </u> | |
| Property Owner's Signature: | : Chirch hol | Natalie (h | (10/16/10 Date: 03- | 11-7014 |
| NOTICE REGARDING LOBBYING ORDIN residential development of over 10 dw | | tance from the City with a value | e of \$10,000 (including grants, lo | ans, TIF or similar |

4. APPLICATION SUBMISSION REQUIREMENTS (see checklist on reverse)

consult the City Clerk's Office for more information. Failure to comply with the lobbying ordinance may result in fines.

All applications must be filed by 4:30 p.m. on the submission date with the Preservation Planner, the Department of Planning & Community & Economic Development, Planning Division, located in Suite LL-100, of the Madison Municipal Building, 215 Martin Luther King, Jr. Blvd. Applications submitted after the submittal date or incomplete applications will be postponed to the next scheduled filing time.

Letter of Intent

Natalie Rudolph & Christian Wolf 1706 Regent St Madison, WI 53726-4118

(608) 772-9665 Chriswolf1977@gmail.com

Dear Committee,

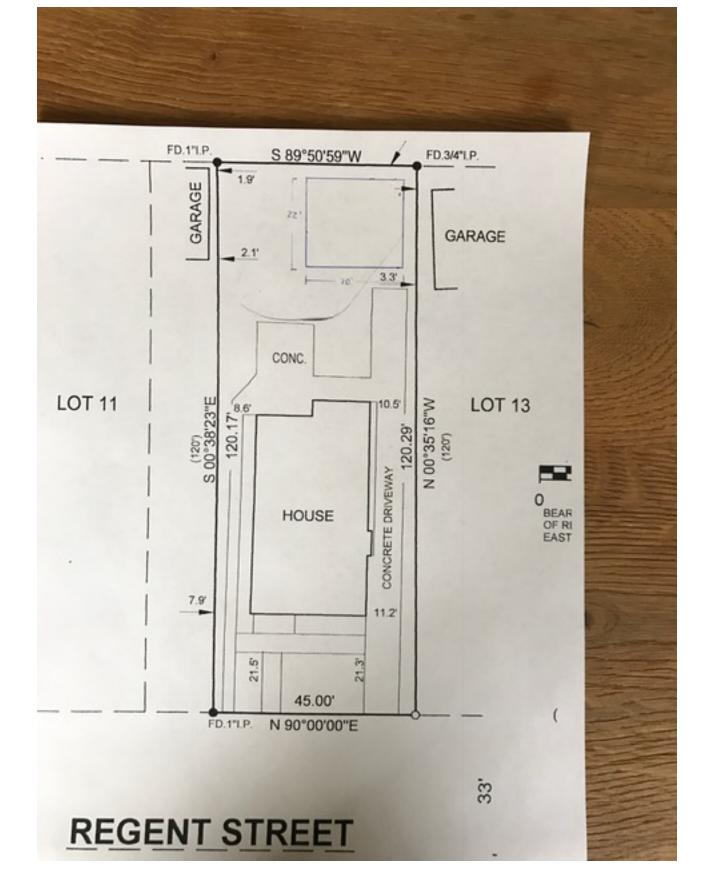
We live in a craftsman style house in the University Heights / Regent St Neighborhood. The original garage was demolished in 1955 and has since been replaced by a plastic shed sometime between 1990 and 2015 by the previous owner.


In the process of remodeling the house and property, we would like to re-build a garage in our backyard that should fit two cars. We further want to update it to current standards by adding electricity for an electric plug in vehicle charger, light and the garage door. Electric will run from the house under soil to the garage. We have been talking with all our neighbors and they have no objections against the rebuild. I have also informed our city alder and sent her the documents.

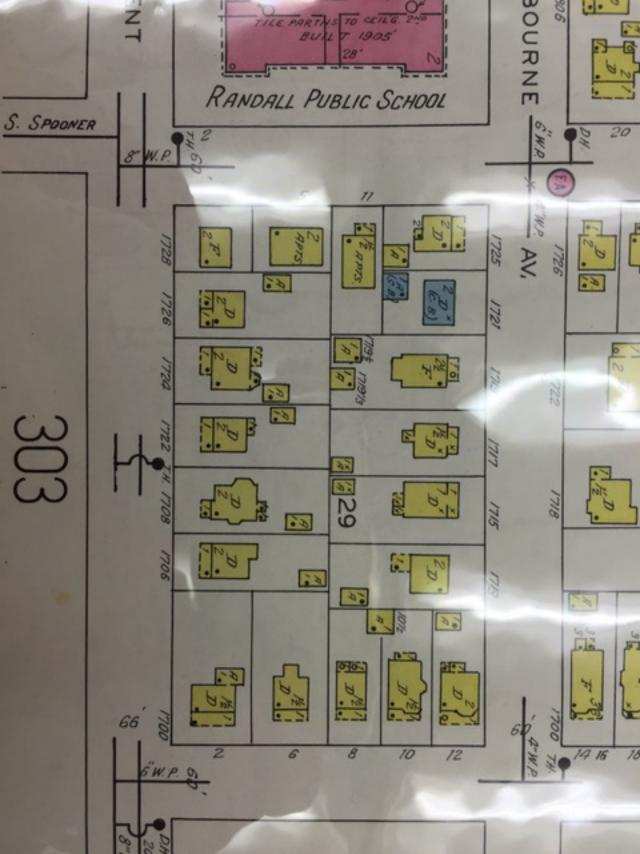
In general we'd like to keep the garage in compliance with the house. However, since we plan to refresh the exterior to grey and white tones in the near future, we would like to already build the garage with these colors. The garage will again be located in the rear right corner (where the old one used to be) with the zoning required setbacks of 3 feet. The roof will be a gable roof with shingles as it had been previously and fitting the house, but with the gable facing the street. The garage door will be a regular pull up garage door with no windows - simple and functional. The windows will mimic the Muntin pattern we have in our 2^{nd} floor. Back and right walls will have no windows, as they would face a five-foot fence or a solid wall east of the lot line.

We hope you agree to the re-build with the matching look and style of the house and old garage as well as our planned updates. All improvements will be up to code and increase the curb appeal. Due to extensive remodeling we haven't found the time to take care of the lawns but after erecting the garage we will work on the landscaping as well. Overall James Sjolander can attest that we're working thoroughly to keep up the property and embrace the craftsman style of the house.

Thanks, Natalie Rudolph & Christian Wolf





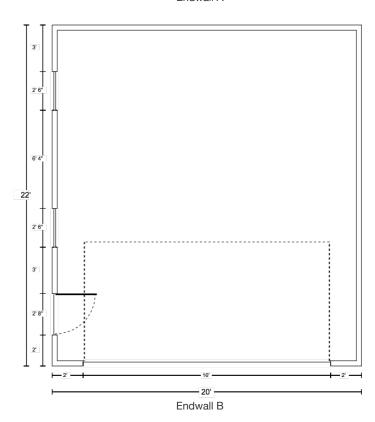




Garage Floor Plan

**Illustration may not depict all selections.

Endwall A



Sidewall D

Design Name: Garage Design Design ID: 305853490046

Estimate ID: 61429

Sidewall

С

Estimated Total Price: \$4985.56*

*Today's estimated price, future pricing may go up or down. Tax, labor, and delivery not included. Price does not reflect mail-in rebates.

Floor type (concrete, dirt, gravel) is NOT included in estimated price. The floor type is used in the calculation of materials needed. Labor, foundation, steel beams, paint, electrical, heating, plumbing, and delivery are also NOT included in estimated price. This is an estimate. It is only for general price information. This is not an offer and there can be no legally binding contract between the parties based on this estimate. The prices stated herein are subject to change depending upon the market conditions. The prices stated on this estimate are not firm for any time period unless specifically written otherwise on this form. The availability of materials is subject to inventory conditions.

MENARDS IS NOT RESPONSIBLE FOR ANY LOSS INCURRED BY THE GUEST WHO RELIES ON PRICES SET FORTH HEREIN OR ON THE AVAILABILITY OF ANY MATERIALS STATED HEREIN. All information on this form, other than price, has been provided by the guest and Menards is not responsible for any errors in the information on this estimate, including but not limited to quantity, dimension and quality. Please examine this estimate carefully.

MENARDS MAKES NO REPRESENTATIONS, ORAL, WRITTEN OR OTHERWISE THAT THE MATERIALS LISTED ARE SUITABLE FOR ANY PURPOSE BEING CONSIDERED BY THE GUEST. BECAUSE OF WIDE VARIATIONS IN CODES, THERE ARE NO REPRESENTATIONS THAT THE MATERIALS LISTED HEREIN MEET YOUR CODE REQUIREMENTS. THE PLANS AND/OR DESIGNS PROVIDED ARE NOT ENGINEERED. LOCAL CODE OR ZONING REGULATIONS MAY REQUIRE SUCH STRUCTURES TO BE PROFESSIONALLY ENGINEERED AND CERTIFIED PRIOR TO CONSTRUCTION.





Wall Configurations

*Illustration may not depict all options selected.



ENDWALL B

(1) - Ideal Door® 16 ft. x 8 ft. 5-Star White Raised Pnl. ...



SIDEWALL D



SIDEWALL C

- (2) JELD-WEN® Builders Series Vinyl Clear Single H...
- (1) Commander® Primed Steel Flush Prehung Entry \dots



ENDWALL A



Design Name: Garage Design

Design ID: 305853490046

Estimate ID: 61429



Design Summary

Here is a summary of all your customized selections.

Building Info:

Type: CommonPitch: 4/12 PitchFraming Size: 2" x 4"

Width: 20'Length: 22'Height: 9'

Gable Overhang: 1'Eave Overhang: 1'Block Option: None

Roof Info:

- Garage Roof Sheathing: 4' x 8' OSB
- Roofing Material Type: Architectural Shingle
- Garage Roofing: Owens Corning® TruDefinition® Duration® Architectural Shingles (32.8 sq. ft.)
- Roof Underlayment: #15 Felt Roof Underlayment ASTM D226 3' x 144'
 (432 sq. ft.)
- Ice and Water Barrier: Owens Corning® WeatherLock® G Granulated
 Self-Sealing Ice and Water Barrier 3...
- Garage Fascia: 6" Aluminum Rustic Fascia
- Garage Soffit: Sell-Even 16" x 12' Aluminum Vented Soffit

Additional Options:

- · Wall Finish: None
- Truss Fastener: TimberLOK® 6" Heavy-Duty Wood Screw 50 Pieces per Box
- Ceiling Finish: NoneWall Insulation: NoneCeiling Insulation: None

Wall Info:

- Siding Material Types: LP® Engineered Wood
- Siding: LP® SmartSide® 3/8" x 8" x 16' Textured Strand Lap Siding
- House Wrap: Kimberly-Clark BLOCK-IT® 9' x 75' House Wrap
- Walls Sheathing: 4' x 8' OSB

Openings:

- Ideal Door® 16 ft. x 8 ft. 5-Star White Raised Pnl. Insul. EZ-SET® Garage Door: 1
- JELD-WEN® Builders Series Vinyl Clear Single Hung Window with Nailing Flange: 2
- Commander® Primed Steel Flush Prehung Entry Door: 1

What's Next

Finalized your Garage design? Great! Now it's time to set-up shipping!



If you have already set up your shipping/delivery options, please disregard this

Set Up Shipping

- 1. If you completed the order online, check your email for a confirmation receipt and follow the directions included in it.
- 2. Take this printout to the Menards store location you selected (shown above).
- 3. Find a team member from the Building Materials department and show them your receipt and this print-out
- 4. Set up a time and location for delivery.



Design Name: Garage Design

Design ID: 305853490046

Estimate ID: 61429



Design Material List

Please take this to your Building Materials Department at your local Menards store and ask about how you can get your materials.

| Sku Description | Quantity | Usage |
|--|----------|----------------------------|
| 1021101 2" x 4" x 8' Framing Lumber | 2 | Top Plate |
| 1021101 2" x 4" x 8' Framing Lumber | 1 | Lateral Brace |
| 1021143 2" x 4" x 16' Framing Lumber | 2 | Gable Overhang Framing |
| 1021143 2" x 4" x 16' Framing Lumber | 10 | Top Plate |
| 1021143 2" x 4" x 16' Framing Lumber | 1 | Lateral Brace |
| 1021305 2" x 4" x 104-5/8" Pre-Cut Stud Framing Lumber | 99 | Wall Stud |
| 1021758 2" x 6" x 8' Lumber | 4 | Windows Eave Header |
| 1021758 2" x 6" x 8' Lumber | 2 | Entry Door Eave Header |
| 1021936 2" x 8" x 18' Framing Lumber | 2 | Overhead Door Gable Header |
| 1110850 2" x 4" x 16' Ground Contact AC2® Green Pressure Treated Lumber | 5 | Bottom Plate |
| 1242728 7/16" x 4' x 8' OSB | 18 | Roof Sheathing |
| 1242809 1/2" x 4' x 8' OSB | 23 | Wall Sheathing |
| 1422204 LP® SmartSide® 3/8" x 8" x 16' Textured Strand Lap Siding | 81 | Siding |
| 1423127 LP® SmartSide® 1" x 4" x 10' Textured Engineered Wood Outside Corner Trim | 4 | Outside Corner |
| 1511792 #15 Felt Roof Underlayment ASTM D226 3' x 144' (432 sq. ft.) | 2 | Roof Felt |
| 1511827 Owens Corning® WeatherLock® G Granulated Self-Sealing Ice and Water Barrier 3' x 66.7" (200 sq. ft | .) 2 | Ice & Water Barrier |
| 1511910 Owens Corning Starter Strip Plus Shingles (100 lin. ft. per bundle) | 1 | Shingle Starter |
| 1512369 Owens Corning® ProEdge® Hip and Ridge Shingles (33.7 lin. ft.) | 1 | Hip and Ridge Shingles |
| 1513178 Owens Corning® TruDefinition® Duration® Architectural Shingles (32.8 sq. ft.) | 18 | Shingles |
| 1571398 12' Aluminum Style D Roof Edging | 8 | Roof Edge |
| 1571403 12' Aluminum Frieze Runner F-Channel | 8 | Soffit J-Trim |
| 1571487 Sell-Even 16" x 12' Aluminum Vented Soffit | 6 | Soffit |
| 1571567 6" Aluminum Rustic Fascia | 8 | Fascia |
| 1571664 Grip Fast 1-1/4" White Aluminum Trim Nail - 1 lb. Box | 1 | Soffit Fasteners |
| 1611602 Plymouth Foam 3-1/2" x 50' Standard Foam Sill Sealer | 2 | Sill Seal |
| 1612996 Kimberly-Clark BLOCK-IT® 9' x 75' House Wrap | 2 | House Wrap |
| 1613222 Intertape Polymer Group 1.88 inches wide x 54.6 yards long Red Sheathing Tape | 1 | House Wrap Tape |
| 1885907 20-0-0 Common 4.0/12 | 10 | Truss |
| 1885949 20-0-0 End Truss 4.0/12 | 2 | End Truss |
| 2082165 Grip Fast® 1-1/4" Electro-Galvanized Coil Roofing Nails -7,200 Count | 1 | Roofing Nails |
| 2271316 USP Structural Connectors 7/16" Steel Plywood Clips - 25 ct. | 3 | Roof Sheathing Clips |

| Design-It | Center (1) |
|-----------|------------|
| GARAGE | |

Design Name: Garage Design

Design ID: 305853490046

Estimate ID: 61429



| Sku [| Description | | Quantity | Usage | |
|-------------------------|---|--|----------------------------|-------|------------------------------|
| 2291972 (| Grip Fast 8D HDG Siding Nail - 5 lb. Box | 1 | Siding Fasteners | | |
| 2295347 (| Grip Fast 8D Vinyl-Coated Sinker Nail - 5 lb. Box | | | 5 | Sheathing Fasteners |
| 2295363 (| Grip Fast 16D Vinyl-Coated Sinker Nail - 5 lb. Box | | | 5 | Framing Nails |
| 2300042 F | FastenMaster TimberLOK Heavy Duty Wood Screw | 6" 50pc | | 1 | Truss Fastener |
| 2312194 [| Duo-Fast 5010C - 5/16" x 20-Gauge 1/2" Crown Ga | Ivanized Staple | | 1 | House Wrap Staples |
| | JELD-WEN® Builders Series 30" W x 42" H White V Flange | inyl Clear Insulated Glass Single Hung | g Window with Nailing | 2 | Window |
| 4141033 (| Commander® 32" x 80" Primed Steel Flush Prehung | g Entry Door - Left Inswing | | 1 | Service Door |
| 4171664 F | Royal Mouldings 7/16" x 2" x 16 ft. White Vinyl Gara | ge Door Stop | | 2 | Door Stop Vertical |
| 4171664 F | Royal Mouldings 7/16" x 2" x 16 ft. White Vinyl Gara | ge Door Stop | | 1 | Door Stop Horizontal |
| 4179747 F | Royal Mouldings 1-1/4" x 2" x 17 ft. White Vinyl Bric | kmould | | 2 | Brick Moulding Vertical |
| 4179747 F | Royal Mouldings 1-1/4" x 2" x 17 ft. White Vinyl Bric | kmould | | 1 | Brick Moulding Horizontal |
| 4251075 l | deal Door® Keyed Lockset Kit for Residential Overl | nead Garage Door | | 1 | Overhead Door Lock |
| 4254695 I | deal Door® 5-Star 16 ft. x 8 ft. White Premium Insu | 1 | Overhead Door | | |
| 5634342 V | White Lightning™ Window & Door Silicone Rubber 0 | 1 | Opening Caulk | | |
| Design Garage | n-It Center (1 | Design Name: Garage Design | Design ID : 3058534 | 90046 | Estimate ID: 61429 |

Midwest Manufacturing Address 1

Address 2 City, State Zip

OHR

10-0-0

Truss: C11020 JobName: RESSTOCK Date: 02/22/17 09:25:09

SPACING

WGT/PLY

1 of 1

PLYS

20-0-0

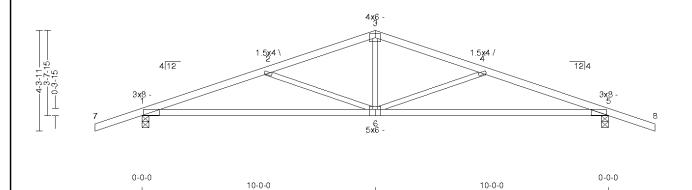


CANT L

14-7-2

CANT R

20-0-0



All plates shown to be Eagle 20 unless otherwise noted.

PITCH

SPAN

QTY

5-4-14

OHL

| Loading (psf) | General | | CSI | Summary | Deflection | on | L/ | (loc) | Allowed |
|--------------------|------------------|------------|------|------------|------------|---------|-------|-------|---------|
| TCLL: 42 | Bldg Code : | IRC 2015/ | TC: | 0.67 (1-2) | Vert TL: | 0.38 in | L/611 | (5-6) | L/180 |
| Snow(Ps/Pg): 42/60 | ľ | TPI 1-2007 | BC: | 0.99 (6-1) | Vert LL: | 0.17 in | L/999 | 6 | L/240 |
| TCDL: 10 | Rep Mbr Increase | : Yes | Web: | 0.77 (4-6) | Horz TL: | 0.08 in | | 5 | |
| BCLL: 0 | Lumber D.OL.: | 115 % | 1 | | I | | | | |
| BCDL: 10 | | | 1 | | | | | | |

Reaction Summary

| JT | Brg Combo | Brg Width | Rqd Brg Width | Max React | Max Grav Uplift | Max MWFRS Uplift | Max C&C Uplift | Max Uplift | Max Horiz |
|----|-----------|-----------|---------------|-----------|-----------------|------------------|----------------|------------|-----------|
| 1 | 1 | 3.5 in | 2.27 in | 1,448 lbs | | | -248 lbs | -248 lbs | 8 lbs |
| 5 | 1 | 3.5 in | 2.27 in | 1,448 lbs | | | -248 lbs | -248 lbs | |

10-0-0

Material Summary

SPF #2 2 x 4 TC BC SPF#2 2 x 4 Webs SPF Stud 2 x 3

Bracing Summary

Sheathed or Purlins at 3-1-0, Purlin design by Others. TC Bracing: BC Bracing Sheathed or Purlins at 10-0-0, Purlin design by Others.

Loads Summary

1) This truss has been designed for the effects of balanced and unbalanced snow loads for hips/gables in accordance with ASCE7 - 10 with the following user defined input: 60 psf ground snow load, Terrain Category B, Exposure Category Fully Exposed (Ce = 0.9), Risk Category II (I = 1.00), Thermal Condition Cold ventilated (Ct = 1.1), DOL = 1.15. Unventilated. If the roof configuration differs from hip/gable, Building Designer shall verify snow loads.

- 2) This truss has been designed to account for the effects of ice dams forming at the eaves.
 3) This truss has been designed for the effects of wind loads in accordance with ASCE7 10 with the following user defined input: 115 mph (Factored), Exposure B, Enclosed, Gable/Hip, Risk Category II, Overall Bldg Dims 25 ft x 60 ft, h = 15 ft, End Zone Truss, Both end webs considered. DOL=1.60
 4) Minimum storage attic loading has been applied in accordance with IRC 301.5

| Men | nber | Forces | Summar | у т | able ind | licates: Membe | r ID, max CSI, | max axial forc | e, (max | compr. force | if different from max axial f | orce). Only forces greater than 300 lbs are shown in th | nis table. |
|------|------|--------|------------|------------|----------|----------------|----------------|----------------|---------|--------------|-------------------------------|---|------------|
| TC | 1-2 | 0.674 | -2,833 lbs | | 3-4 | 0.469 | -2,077 lbs | | l | | | 1 | |
| | 2-3 | 0.469 | -2,077 lbs | | 4-5 | 0.674 | -2,833 lbs | | | | | | |
| BC | 5-6 | 0.985 | 2,625 lbs | (-295 lbs) | 6-l | 0.985 | 2,625 lbs | (-295 lbs) | | | | | |
| Webs | 2-6 | 0.774 | -1,003 lbs | | 3-6 | 0.449 | 746 lbs | | 4-6 | 0.774 | -1,003 lbs | | |

JSI Summary 1 = 0.87, 2 = 0.83, 3 = 0.98, 4 = 0.83, 5 = 0.87, and 6 = 0.75

- 1) Unless noted otherwise, do not cut or alter any truss member or plate without prior approval from a Professional Engineer.
 2) When this truss has been chosen for quality assurance inspection, the Double Polygon Method per TPI 1-2007/Chapter 3 shall be used.
 3) The fabrication tolerance for this roof truss is 0 % (Cq = 1.00).
 4) Brace bottom chord with approved sheathing or purlins per Bracing Summary.
 5) Creep has been considered in the analysis of this truss.
 6) Listed wind uplift reactions based on MWFRS & C&C loading.

Midwest Manufacturing Address 1

Address 2 City, State Zip OHR

Truss: C11120 JobName: RESSTOCK ENDS Date: 02/22/17 09:34:54

SPACING

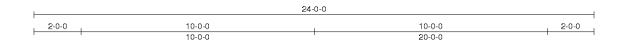
24 in

WGT/PLY

66 lbs

1 of 1

PLYS

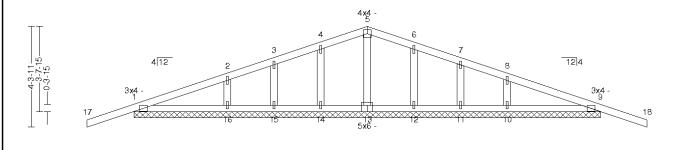


CANT L

0-0-0

CANT R

0-0-0





All plates shown to be Eagle 20 unless otherwise noted

PITCH

SPAN 20-0-0 QTY

OHL

2-0-0

| Loading (psf) | General | CSI Summary | Deflection | L/ | (loc) | Allowed |
|--------------------|----------------------|-----------------|------------------|-------|--------|---------|
| TCLL: 42 | Bldg Code: IRC 2012/ | TC: 0.77 (9-18) | Vert TL: 0.01 in | L/999 | (9-10) | L/180 |
| Snow(Ps/Pg): 42/60 | TPI 1-2007 | BC: 0.10(10-11) | Vert LL: 0 in | L/999 | 10 | L/240 |
| TCDL: 10 | Rep Mbr Increase: No | Web: 0.08(8-10) | Horz TL: 0 in | | | |
| BCLL: 0 | Lumber D.O.L.: 115 % | 1 ' ' | | | | |
| BCDL: 10 | | | | | | |

Reaction Summary

| Brg Combo | Brg Width | MaxReact | Ave React | Max Grav Uplift | Max MWFRS Uplift | Max C&C Uplift | Max Uplift | Max Horiz |
|-----------|-----------|----------|-----------|-----------------|------------------|----------------|------------|-----------|
| 1 | | 559 lbs | 170 nH | -34 lbs | -10 lbs | -154 lbs | -154 lbs | 109 lbs |

Material Summary

SPF #2 2 x 4 SPF #2 2 x 4 TC BC Webs SPF Stud 2 x 4

Bracing Summary

TC Bracing: BC Bracing: Sheathed or Purlins at 6-3-0, Purlin design by Others. Sheathed or Purlins at 10-0-0, Purlin design by Others.

Loads Summary

1) This truss has been designed for the effects of balanced and unbalanced snow loads for hips/gables in accordance with ASCE7 - 10 with the following user defined input: 60 psf ground snow load, Terrain Category B, Exposure Category Fully Exposed (Ce = 0.9), Risk Category II (I = 1.00), Thermal Condition Cold vertilated (Ct = 1.1), DOL = 1.15. Ventilated. If the roof configuration differs from hip/gable, Building Designer shall verify snow loads.

2) This truss has been designed to account for the effects of ice dams forming at the eaves.
3) This truss has been designed for the effects of wind loads in accordance with ASCE7 - 10 with the following user defined input: 115 mph (Factored), Exposure B, Enclosed, Gable/Flip, Risk Category II, Overall Bldg Dims 25 ft x 60 ft, h= 15 ft, End Zone Truss, Both end webs considered. DOL=1.60

| Men | nber I | Forces | Summary | Table indicates: Member ID, max CSI, max axial force, (max compr. force if different from max axial force) Only forces greater than 300 lbs are shown in this table. |
|------|------------|--------|----------|--|
| BC | 2-16 | 0.077 | -345 lbs | |
| Webs | 8-10 | 0.077 | -345 lbs | |

JSI Summary

 $\bar{1} = 0.48, 2 = 0.76, 3 = 0.55, 4 = 0.55, 5 = 0.47, 6 = 0.55, 7 = 0.55, 8 = 0.76, 9 = 0.48, 10 = 0.79, 11 = 0.57, 12 = 0.57, 13 = 0.19, 14 = 0.57, 15 = 0.57, and 16 = 0.79$

- Unless noted otherwise, do not cut or alter any truss member or plate without prior approval from a Professional Engineer.
 Gable requires continuous bottom chord bearing.

- 3) Gable webs placed at 24 " OC, U.N.O. 4) Attach gable webs with 1x4 20ga plates, U.N.O.
- 5) Bracing show is for in-plane requirements. For out-of-plane requirements, refer to BCSI-B3 published by the SBCA.
 6) When this truss has been chosen for quality assurance inspection, the Double Polygon Method per TPI 1-2007/Chapter 3 shall be used.
 7) The fabrication tolerance for this roof truss is 10 % (Cg = 0.90).
 8) Creep has been considered in the analysis of this truss.

- 9) Due to negative reactions in gravity load cases, special connections to the bearing surface at joints 10, 16 may need to be considered.

 10) Listed wind uplift reactions based on MWFRS & C&C loading.