Brocach Façade Alterations Application

TABLE OF CONTENTS

- 1. Project narrative
- 2. Project locator map
- 3. Proposed front elevation with details
- 4. Side elevations for new windows inside East front door vestibule
- 5. Cross section of front elevation
- 6. Photometrics plan for proposed façade lighting scheme
- 7. Façade light fixture cut sheet
- 8. First Floor floorplan to locate vestibule windows
- 9. Photograph of existing façade
- 10.Logo for new signage front elevation quality is poor

Dear Mr. Martin & Urban Design Commission members –

We are pleased to submit our proposed changes to the façade & signage at Brocach on the Capitol Square. We are undertaking a full renovation of the interior space and our façade improvements are a critical component to this project.

Brocach was founded in 2004 and was designed to offer an authentic and traditional Irish Pub look, feel and experience. The design features bold exterior colors with an ornate, Victorian feel. The interior Irish Pub finish features dark woods and faux-finishes, segmented and cordoned off "semi private" dining spaces, Gaelic artwork and antique furniture designs. The 1990s and early 2000s featured exponential growth in traditional Irish Pub locations across the US in large markets such as Chicago and New York as well as smaller markets such as Madison. Along with Brocach, two other large Irish-themed establishments were founded in the Madison area in 2004.

Over the course of our time in Madison, the Capitol Square has become significantly more developed and competitive – new entries such as Graze, The Cooper's Tavern, The Old Fashioned, Graft, The Merchant, Tavernakava, Francesca's Al Lago, D-Lux, Rare etc. have created a fantastic array of dining and drinking options for residents and visitors. The Capitol Square is a great place to be in business but these new competitors have eroded the Brocach business significantly. Customer tastes have changed since 2004 and open, bright, clean and simple designs are now the preference. Global growth in traditional Irish Pub locations has halted and many markets, such as Madison, have seen contraction. Landmark Irish pub locations in markets such as Boston, New York, Chicago and even Dublin have taken on renovation projects to bring their spaces into line with modern customer preferences. This is exactly why our façade renovation is so critical.

We intend to continue to operate as Brocach but we will be making significant improvements to create a more open, clean, bright and elegant feeling interior space. We will eliminate the dark faux finishes and Gaelic art in exchange for brighter and cleaner looking colors. We will eliminate the dark and antique looking furniture for more modern and clean booth and table seating. Our second floor space will be transformed into a state of the art banquet/function space. We will be partnering with a local designer, Eric Heid of Martin-Heid Design as well as a local General Contracting firm, Ideal Builders, to create an impactful, mature and unique design worthy of our exclusive Capitol Square address.

The renovation/updates to our façade will play a critical role in reviving our business. Removing the more gaudy and ornate antique elements and replacing with a simpler and more understated/modern feel not only will connect the interior design changes to the outside look but will also communicate to the market that Brocach is changing and that our product is deserving of another try.

We are excited and completely confident that the façade improvements – simpler, cleaner, honest materials, high quality light fixtures – will contribute to the overall beauty/attractiveness of our great Capitol Square area. We greatly appreciate the consideration that was given to our initial façade plan in 2004 and we're confident that, in this new and vastly more competitive market, our proposed updates will be well received and easy to understand.

Thank you in advance for your consideration and support.

On Behalf of the Brocach Management Group Don Gautreau

Wall

Remote or Integral Power Supply

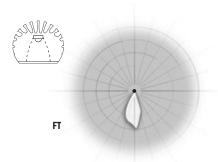


Styk Exterior Linear LED

Styk was built to provide the most lumens with the smallest luminaire package, while optimizing life. Not limited to decorative lighting, effective functional lighting is provided through the optimal light control in this minimal package.

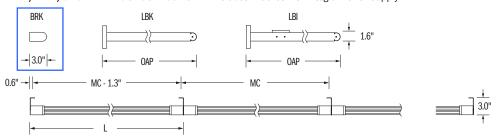
Styk boasts two white LED color temperatures, RGB and four color offerings. Styk is a durable exterior linear LED fixture. Styk's patent pending optical offerings enable tremendous flexibility offering wall washing, wall grazing, indirect pendants, and asymmetric lighting solutions.

Optical Distributions



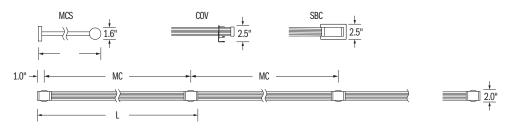
Run Sections and Suspensions

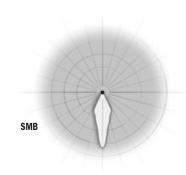
BRK, LBK, and LBI Bracket Mount LBI Includes Bracket with Integral Power Supply



SMA

Mini Canopy and Stem Also Available with Cove Mount (COV) and Switch-Box snd Stem (SBC)





Dimensions

	MOUNTING CENTER	SINGLE FIXTURE LENGTH (L)				H (L)
MODULE	MC	BRK I	LBK,LBI	MCS	COV	SBC
016	16.3"	16.3"	19.1"	20.0"	13.3"	20.2"
028	28.0"	28.0"	30.8"	31.7"	24.8"	32.0"
039	39.8"	39.8"	42.6"	43.5"	36.5"	44.8"
051	51.3"	51.3"	54.1"	55.0"	48.0"	55.3"
063	63.3"	63.3"	66.1"	67.0"	60.0"	67.3"
077	77.0"	77.0"	79.8"	80.7"	72.0"	81.0"
089	89.0"	89.0"	91.8"	92.7"	84.0"	93.0"
101	101.0"	101.0"	103.8"	104.7'	96.0"	105.0"

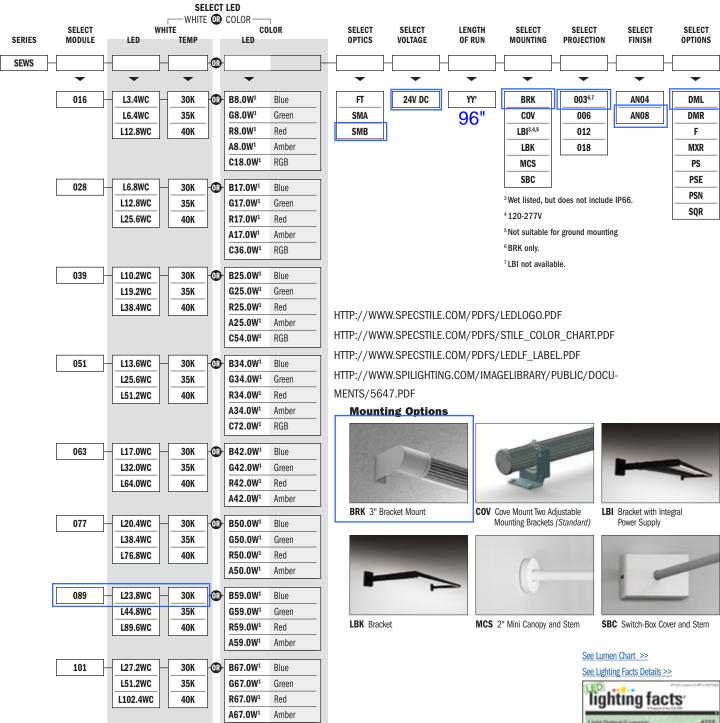
Specifications:

- IP66 rated fixture per International Electrotechnical Commission (IEC) certifies fixture as dust tight and protected against powerful water jets.
- Available in anodized finishes with some parts painted to match.
 Anodized finish provides optimal thermal effectiveness and durable corrosion protection.
- Stem mount versions include (2) 5/8" aluminum stem(s) painted to match anodized finish.
- Each module requires connection to a 24V constant voltage power supply. Modules over 68W may require multiple power supplies/feeds.
- Stile uses strict quality guidelines in LED selection to ensure the white LEDs we use meet or exceed ANSI Binning Standards (ANSI C78.377).
- Black power cord standard unless otherwise specified.
- Patent Pending.

Technical Notes:

- INSTALLATION NOTES: During installation the contractor is responsible to use actual fixtures to ensure accurate mounting centers from one fixture to the next along the length of the linear run.
- RELATED LINKS:
 LED Power Supplies (24V DC)
 "Designed to be LED"

SEWS



¹ Not available with LBI.

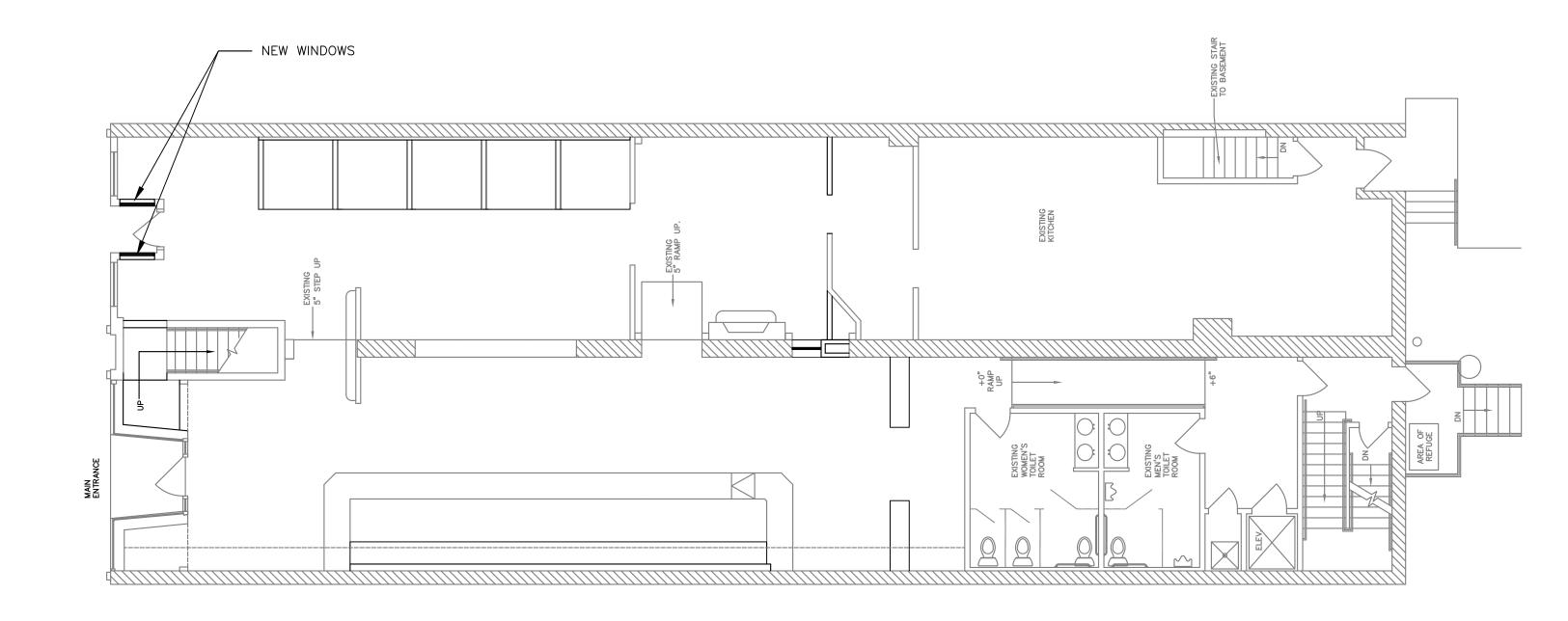
Code Definitions ² Color LED not available with the FT optic.

OPTICS		MOUNTING		PROJECTION		OPTIONS	
SMA	Symmetric 60° Beam -	BRK	3" Bracket Mount	003	3.0" (BRK only)	DML	0-10V Dimming
	120° Spread	COV	Cove Mount	006	6.0"	DMR	RGB 0-10V Dimming
SMB	Symmetric 30° Beam -	MCS	2" Mini Canopy and Stem	012	12.0"	F	Fusing
	60° Spread	LBI	Bracket with Integral	018	18.0"	MXR	RGB DMX Dimming
FT	Forward Throw		Power Supply			PS	Remote Power Supply
		LBK	Bracket	FINIS	SHES (See Color Chart for Details)	PSE	Power Supply Enclosure
		SBC	Switch-Box Cover and Stem	ANO4	Anodized Aluminum (Clear)	PSN	No Power Supply
				ANOS	Black Anodized	SQR	RGB Sequencer



EXISTING ELEVATION

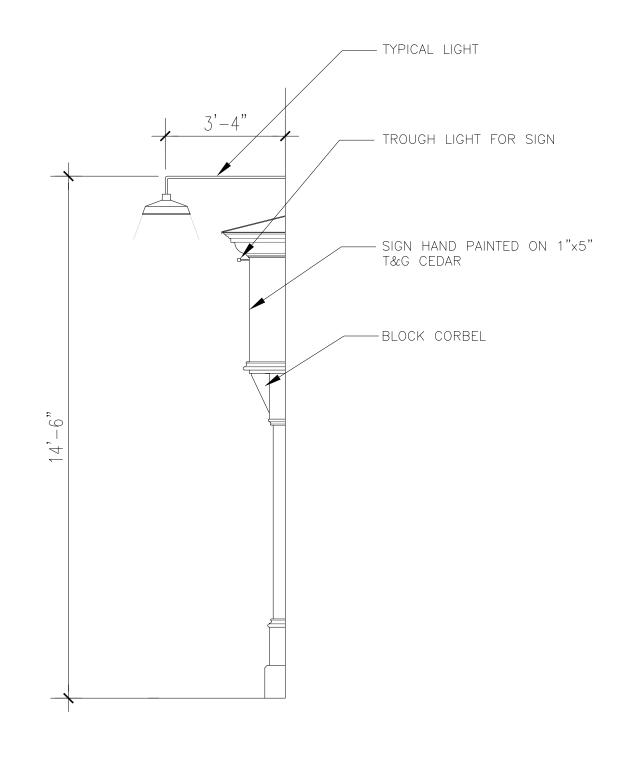
NO SCALE



FIRST FLOOR PLAN

SCALE 1/8"=1'-0"

BROCACH REMODELING

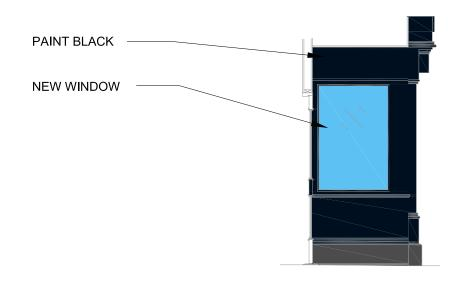


SECTION AT FRONT

SCALE 3/8"=1'-0"

BROCACH REMODELING


APRIL 27, 2016





WEST ELEVATION

EAST ELEVATION



NEW LIGHTS TYP 4-

PAINT TRIM BLACK

NEW TROUGH LIGHT PAINTED BLACK

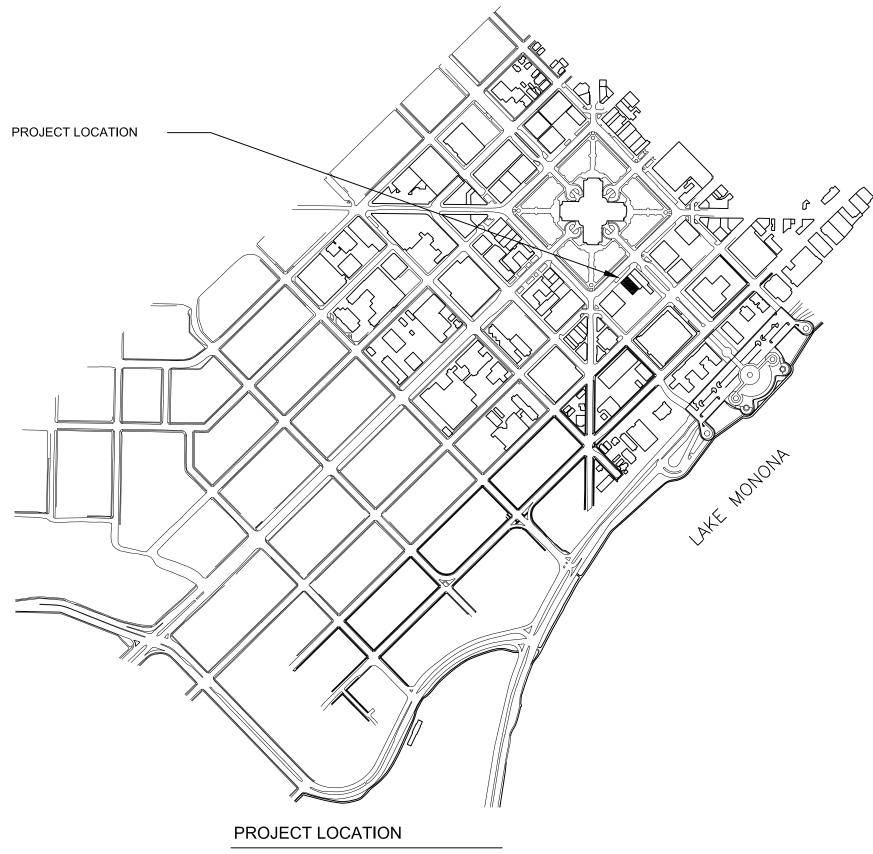
PAINTED LETTERS ON 1"x5" CEDAR BOARDS

SIMPLIFY TRIM — AND PAINT BLACK

NORTH ELEVATION

BROCACH REMODELING

APRIL 27, 2016

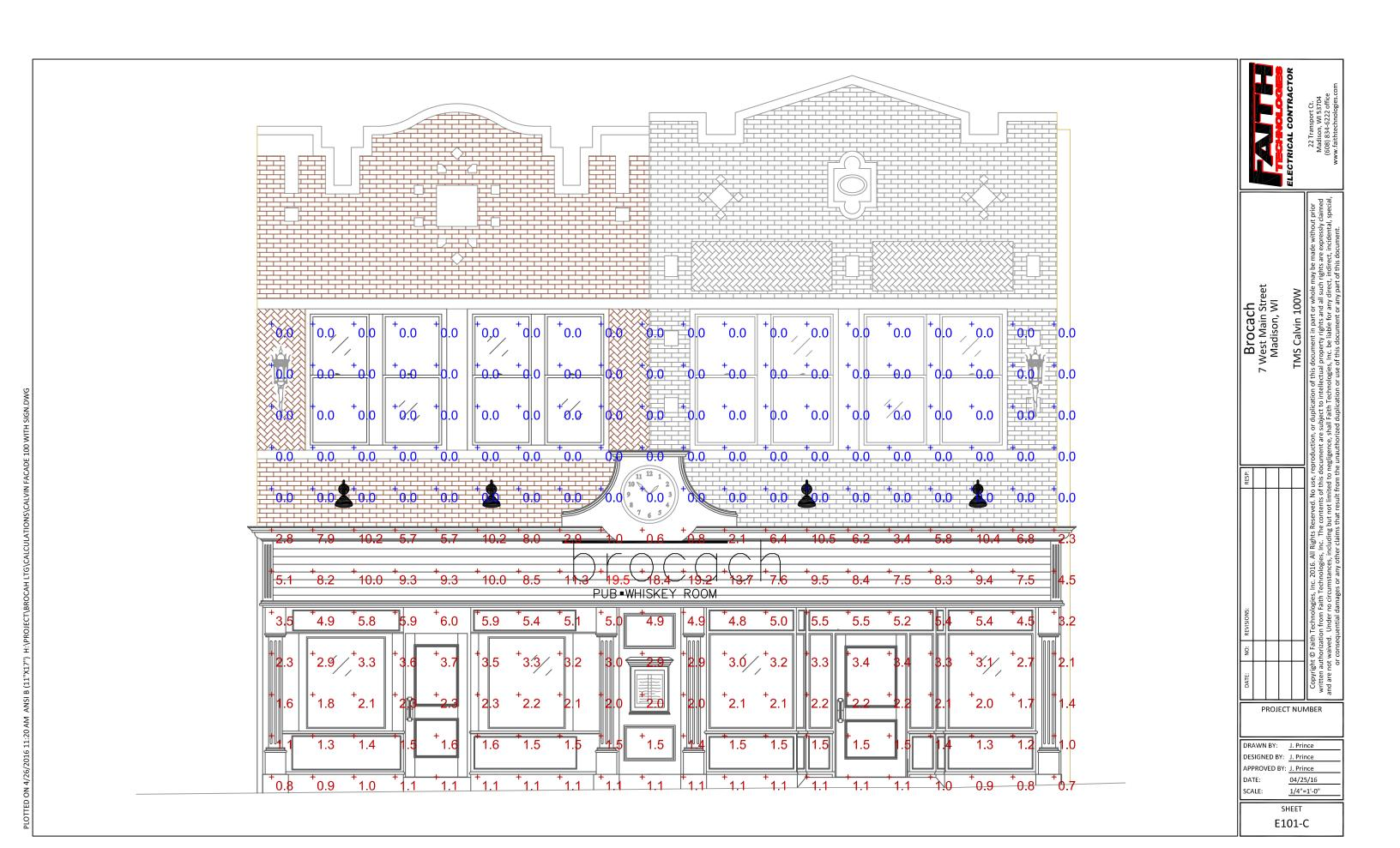


NO SCALE

BROCACH REMODELING



SHEET **E101-C**







Features

- Provides excellent coverage and uniformity, suitable for general and localized lighting
- Versatile with several lamp types and finishes
- Quality components for extended lamp and component life
- Maintenance is simple; easy to clean and re-lamp

Applications

The Calvin wall-mount luminaire is ideal for illuminating areas where localized distribution is necessary, such as doorways and entrances, laneways, patios and could provide adequate night time security lighting. It lends itself to commercial, and industrial applications that could benefit from materials and maintenance cost reductions. Calvin could either augment the existing lighting, or illuminate a small to medium-sized area. Calvin is also available as a pendant-style model.



ESTABLISHED 1923

Construction

High grade aluminum, with stainless steel mounting hardware.

Lamp

The Calvin Wall is designed to operate with compact fluorescent (42W max.), incandescent (150W max.), metal halide (100W max.), or Cree™ 19W LED light sources.

Incandescent and metal halide models use a medium base socket (E26).

Specify 3000°K, 3500°K or 4000°K CCT LED.

Ballast/LED Driver

Ballast are integral and electronic. They are efficient with a high power factor greater than 90%, and quiet with an "A" sound rating.

The LED source is controlled by an advanced electronic driver that delivers consistent power.

Options

Globe: Clear and prismatic, glass globes are available.

Wire Guard: A chrome-plated wire guard is available for indoors, a silver powder coat for outdoors.

Mounting

Mount directly to a standard 4" electrical junction box, with 3.5" holes c -c. Follow the installation instructions and adhere to your local electrical code.

Finish

Available in several TMS standard, brushed, and premium powder-coated finishes. A clear coat is applied to copper yet patina will form over a period. Custom or RAL finishes are available by special order. See the Finishes-Diffusers Chart TMS v1.00.pdf.

Compliances

QPS-C/US, or UL-C/US certified to UL1598 standards. Rated IP23 for use in dry to wet locations, indoor and outdoor. The Consultants Europe (CE) listing is available upon request.



Calvin Wall Quickship

TMSLIGHTING

ESTABLISHED 1923



1 • Location

I: Indoor

O: Outdoor

2 • Lamping

150IN: 150W Incandescent

26CF: 26W PL-T 32CF: 32W PL-T 42CF: 42W PL-T 70MH: 70W MH F-17 100MH: 100W MH E-17

17LED: 17W LED screw-in supplied

(60° beam, 4000°K)

15LED: 15W LED 19LED: 19W LED

3 • LED CCT (color temp.)

30K: 3000°K (CRI 80) 35K: 3500°K (CRI 80) 40K: 4000°K (CRI 80)

4 · Voltage

120: 120V 277: 277V

347: 347V (n/a with LED)

5 • Ballast/Driver

None

WM: Wall mount (integral)

N1: Remote indoor mount (NEMA 1)

N4: Remote outdoor mount (NEMA 4)

6 • Finish

AN: Anodized (bright)

BR: Brushed aluminum

F05: White

F08: Midnight blue

F09: Pewter

F10: Fire red

F13: Forest green

F14: Sunshine yellow

F15: Matte black

F16: Gloss black

F18: Flat aluminum

F19: Mirror silver

F21: Architectural bronze

F24: Melted platinum (textured)

F25: Melted gold (textured)

F26: Melted copper (textured)

F31: Silver metallic

F33: Pyrite bronze

7 • Globes

G3: Prismatic, elongated globe

LNS: Clear, flat lens

—-: None

G1: Clear, elongated globe

8 • Wire Guard

--: None

W16: 16" Wire guard (nickel-plated)

9 • Supplied Lamp(s) CF/MH

—-: None

35K: Lamp supplied 3500°K (CRI 80)

41K: Lamp supplied 4100°K (CRI 80)

PROIVDE WITH STRAIT ARM 40" TO THE CENTER OF THE LAMP SHADE. LAMP WILL BE 100WATT LED EQUIVALENT.

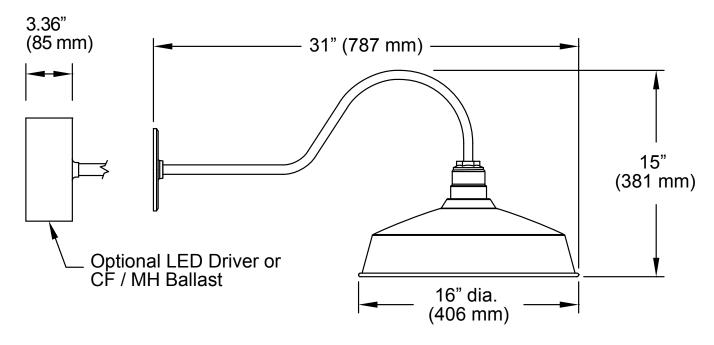
Project: Type: Quantity:	
Notes:	



Calvin Wall Quickship



ESTABLISHED 1923



Custom

TMS Lighting can customize this and many of our standard fixtures. The dimensions, lamp types, enclosure and colors could be modified to suit your lighting and architectural requirements. Contact your local representative for more details: http://www.tmslighting.com/info/agents

TMS Lighting Ltd. 247A Summerlea Road, Brampton, Ontario, Canada. L6T 4E1 **North America:** (905) 793-1174 **Toll-free:** (866) 793-1174

Fax: (905) 793-1175

UK & Europe: 44-1474-250-654