### **City of Madison Landmarks Commission**

### **APPLICATION**

City of Madison Planning Division, 215 Martin Luther King Jr. Blvd., Suite LL.100, P.O. Box 2985, Madison, WI 53701-2985

OF MADIS
SECONE IT

Project Address: 146 N. Prospect Ave. Madison WI 53726Aldermanic District:	GCONED
2. PROJECT Project Title / Description: Berman Windows-Phase 2; Restore 5 Existing Windows, R 5 double-hung and 2 casement windows.	<u>eplace</u>
This is an application for: (check all that apply)	
☐ Alteration / Addition to a Designated Landmark	Legistar#
☐ Land Division/Combination of Designated Landmark site	Legistai ii
☐ Alteration / Addition to a building adjacent to a Designated Landmark  Alteration / Addition to a building in a Local Historic District (specify):	
Market actions / Addition to a business in a Local restoric District (Specify).	
☐ Mansion Hill ☐ Third Lake Ridge ☐ First Settlement ☐ University Heights ☐ Marquette Bungalows	
☐ Land Division/Combination in a Local Historic District (specify):	
□ Land Division/Combination in a Local Historic District (specify): □ Mansion Hill □ Third Lake Ridge □ First Settlement □ University Heights □ Marquette Bungalows	
☐ New Construction in a Local Historic District (specify):	
□ New Construction in a Local Historic District (specify): □ Mansion Hill □ Third Lake Ridge □ First Settlement □ University Heights □ Marquette Bungalows	
□ Demolition	
□ Variance from the Historic Preservation Ordinance (Chapter 41)	
☐ Referral from Common Council, Plan Commission, or other referral	·
☐ Landmark Nomination/Rescission or Historic District Nomination/Amendment (Please contact the Historic Preservation Planner for specific submission requirements.)	
□ Other (specify):	
3. APPLICANT Applicant's Name: Sam Breidenbach company: TDS Custom Construct Address: 1431 Northern Court Medison, W1 53703 Telephone: (608) 251-1814 E-mail: Sam@ tdscutom construction Property Owner (If not applicant): Paul Berman Address: 1460 N. Prospect Ave. Madison W1 53726	
Property Owner's Signature:	· 8-/ <u>C</u>
NOTICE DECADDING LODDING ODDINANCE, If you are applies approved of a development that has over 40 000 and a first of	41_1

NOTICE REGARDING LOBBYING ORDINANCE: If you are seeking approval of a development that has over 40,000 square feet of non-residential space, or a residential development of over 10 dwelling units, or if you are seeking assistance from the City with a value of \$10,000 (including grants, loans, TIF or similar assistance), then you likely are subject to Madison's lobbying ordinance (Sec. 2.40, MGO). You are required to register and report your lobbying. Please consult the City Clerk's Office for more information. Failure to comply with the lobbying ordinance may result in fines.

### 4. APPLICATION SUBMISSION REQUIREMENTS (see checklist on reverse)

All applications must be filed by 4:30 p.m. on the submission date with the Preservation Planner, the Department of Planning & Community & Economic Development, Planning Division, located in Suite LL-100, of the Madison Municipal Building, 215 Martin Luther King, Jr. Blvd. Applications submitted after the submittal date or incomplete applications will be postponed to the next scheduled filing time.

AP	PPLICATION SUBMISSION REQUIREMENTS CHECKLIST:
	order to be considered complete, every application submission shall include at least the following information less otherwise waived by the Preservation Planner.
K	Landmarks Commission Application w/signature of the property owner (1 copy only).
	Twelve (12) collated paper copies 11" x 17" or smaller (via mail or drop-off) of submission materials (see below).
唐	Electronic files (via email) of submission materials (see below).
Ø	Narrative Description/Letter of Intent addressed to the Landmarks Commission, describing the location of the property and the scope of the proposed project.
	Architectural drawings reduced to 11" x 17" or smaller pages which may include:
	<ul> <li>Dimensioned site plans showing siting of structures, grading, landscaping, pedestrian and vehicular access, lighting, signage, and other features;</li> </ul>
	☐ Elevations of all sides showing exterior features and finishes, subsurface construction, floor and roof;
	☐ Floor Plan views of levels and roof;
	For proposals of more than two (2) commercial or residential or combination thereof units, a minimum of two (2) accurate street-view normal perspectives shown from a viewpoint of no more than five (5) feet above existing grade.
<b>1</b> 20	Any other information requested by the Preservation Planner to convey the aspects of the project which may include:
	Photographs of existing conditions;
	☑ Photographs of existing context;
	Manufacturer's product information showing dimensions and materials;
	□ Other

### **CONTACT THE PRESERVATION PLANNER:**

Please contact the Preservation Planner with any questions.

Amy Scanlon, Registered Architect

City of Madison Planning Division

215 Martin Luther King Jr. Blvd., Suite LL100 (physical address)

P.O. Box 2985 (mailing address)

Madison, WI 53701-2985

ascanlon@cityofmadison.com

608 266 6552



4/18/16

TO: Madison Landmarks Commission:

TDS Custom Construction is requesting approval for Phase 2 of a project that was started in June of last year. This project is for Paul and Sierra Berman the owners of 146 N. Prospect Avenue. Phase 1 included replacing 6 double hung windows, 12 casement windows on the second story sleeping porch, 2 kitchen casement windows, and 4 of the 14 first floor sunroom casement windows.

For phase 2 TDS is proposing to,

- 1. Restore 4 existing double hung windows on the front of the home. This will include new ropes, new gaskets, and fixing any fitment issues with the sashes and the original storms and screens.
- 2. In a continuation of phase 1 the remaining first floor sunroom casements windows would be replaced with new Marvin Clad Casement inserts. Currently the existing sunroom casements are not operational. They are caulked shut and lack any hardware.
- 3. Also in a continuation of Phase 1 the remaining double hung windows in 2 bedrooms and living room would be replaced with Marvin Clad Insert Double Hung windows. These windows are sized to appropriately reflect the existing window measurements. (The top sash is 2" shorter than the bottom sash.)

TDS received a building permit for Phase 1 last year, BLDRPR-2015-07813, without approval from Amy Scanlon or The Landmarks Commission. We now understand that this was a mistake on the city's part. The windows for phase 2 have been purchased and the work described above is contracted. We are now asking to finish the work described above at the Berman residence. Thank you for your consideration.

Respectfully Submitted,

Sam Breidenbach President

# TDS BERMAN

Quote #: CMBD8WP

A Proposal for Window and Door Products prepared for: **Shipping Address:** WINDOW DESIGN CENTER 6524 SEYBOLD RD MADISON, WI 53719-1306

**Project Description:** *TDS/BERMAN* 

**Featuring products from:** 





BILL REPPERT WINDOW DESIGN CENTER 6524 SEYBOLD RD MADISON, WI 53719

Phone: (608) 270-5126 Fax: (608) 271-5430

Email: billr@windowcenter.com

This report was generated on 1/15/2016 2:19:58 PM using the Marvin Order Management System, version 0002.06.00 (Current). Price in USD. Unit availability and price are subject to change. Dealer terms and conditions may apply.

### **UNIT SUMMARY**


The following is a schedule of the windows and doors for this project. For additional unit details, please see Line Item Quotes.


Additional charges, tax or Terms and Conditions may apply. Detail pricing is per unit.

NUMBER OF LINES: 6			TOTAL UNIT QTY: 24	EXT NET PRICE: USD		
LINE	MARK UNIT	BRAND	ITEM	NET PRICE	QTY	EXTENDED NET PRICE
1	LIVING ROOM	Marvin	Clad Ultimate Insert Double Hung IO 36" X 59 13/16"		2	TRIOL
2	SON'S ROOM	Marvin	Entered as Inside Opening 36" X 59 13/16" Clad Ultimate Insert Double Hung IO 36" X 59 13/16"		1	
3	MASTER BEDROOM	Marvin	Entered as Inside Opening 36" X 59 13/16" Clad Ultimate Insert Double Hung IO 36" X 59 13/16"		2	
4	SUN ROOM	Marvin	Entered as Inside Opening 36" X 59 13/16" Clad Marvin Assembly IO 51 5/16" X 59 3/4"		3	
5	SUN ROOM	Marvin	Entered as Inside Opening 51 5/16" X 59 3/4" Clad Marvin Assembly IO 96 3/4" X 59 3/4"		1	
6		Marvin	Entered as Inside Opening 96 3/4" X 59 3/4" Clad ETO Parts		15	
			Entered as			

### **LINE ITEM QUOTES**

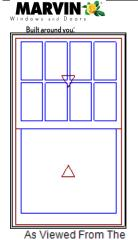
The following is a schedule of the windows and doors for this project. For additional unit details, please see Line Item Quotes. Additional charges, tax or Terms and Conditions may apply. Detail pricing is per unit.





Beige Jamb Hardware Aluminum Screen Charcoal Fiberglass Mesh Sierra White Surround 3 1/4" Jambs



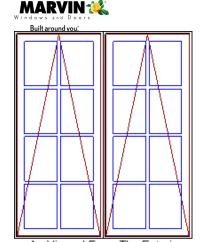


Exterior Entered As: IO FS 35 5/8" X 60 1/8" IO 36" X 59 13/16"

Sierra White Clad Exterior Inside Opening 36" X 59 13/16' 8 Degree Frame Bevel Cottage 0.481481:1.0 Top Sash Sierra White Clad Sash Exterior Primed Pine Sash Interior G.S. 30 5/16" X 25 7/32" Low E2 w/Argon Stainless Perimeter and Spacer Bar 7/8" SDL - With Spacer Bar - Stainless ...... Rectangular - Special Cut 4W2H Sierra White Clad Ext - Primed Pine Int Ovolo Interior Glazing Profile **Bottom Sash** Sierra White Clad Sash Exterior Primed Pine Sash Interior G.S. 30 5/16" X 27 5/32" IG - 1 Lite Low E2 w/Argon Stainless Perimeter Bar Ovolo Interior Glazing Profile Satin Taupe Sash Lock Beige Jamb Hardware Aluminum Screen Charcoal Fiberglass Mesh Sierra White Surround

Line #4 Mark Unit: SUN ROOM Net Price:

Qty: 3 Ext. Net Price: USD



As Viewed From The Exterior Entered As: IO

FS 50 15/16" X 59 1/2" IO 51 5/16" X 59 3/4" 3 1/4" Jambs

Hindrance: Assembly exceeds size limitation. To confirm availability, alternative solutions, or pricing submit an assistance request or speak with a Marvin representative.

Oil Rubbed Bronze Multi - Point Lock
Interior Wood Screen
Charcoal Hi-Transparency Fbrgls Mesh
Primed Pine
Ogee Interior Screen Profile
Unit: A2
Clad Ultimate Replacement Awning - Roto Operating
Basic Frame 25 15/32" X 59 1/2"
Inside Opening 25 27/32" X 59 3/4"
0 Degree Frame Bevel
Sierra White Clad Sash Exterior
Primed Pine Sash Interior
IG
Low E2 w/Argon
Stainless Perimeter and Spacer Bar
7/8" SDL - With Spacer Bar - Stainless
Rectangular - Special Cut 2W4H
Sierra White Clad Ext - Primed Pine Int
Ogee Interior Glazing Profile
Standard Bottom Rail
Beige Weather Strip
Oil Rubbed Bronze Folding Handle
Oil Rubbed Bronze Multi - Point Lock
Interior Wood Screen
Charcoal Hi-Transparency Fbrgls Mesh
Primed Pine
Ogee Interior Screen Profile
Factory Mull Charge
2 3/16" Jambs
Hindrance: Jamb depth has been changed to 2 3/16".
#OK TO SHIP AS ENTERED PER TRENT 1/13/16
No Installation Method
# Non system generated Pricing
***Note: The overall frame depth will be 1 $1/16$ " larger than the jamb size shown above. For example, a 3
1/4" overall frame depth will have a 2 3/16" jamb.
***Note: Frame Size and Basic Frame are measured from the exterior.

Line #5
Oty: 1

Mark Unit: SUN ROOM
Oty: 1

Sierra White Clad Exterior

Sierra White Clad Exterior

Builtaround vou:

Entered As: IO FS 96 3/8" X 59 1/2" IO 96 3/4" X 59 3/4"

Sierra White Clad Exterior Primed Pine Interior . . . . . 4W1H - Rectangle Assembly Assembly Inside Opening 96 3/4" X 59 3/4" Assembly Frame Size 96 3/8" X 59 1/2" Hindrance: Assembly exceeds size limitation. To confirm availability, alternative solutions, or pricing submit an assistance request or speak with a Marvin representative. Clad Ultimate Replacement Casement - Left Hand Basic Frame 24 3/32" X 59 1/2" Inside Opening 24 15/32" X 59 3/4" 0 Degree Frame Bevel Sierra White Clad Sash Exterior Primed Pine Sash Interior IG Low E2 w/Argon Stainless Perimeter and Spacer Bar 7/8" SDL - With Spacer Bar - Stainless Rectangular - Special Cut 2W4H Sierra White Clad Ext - Primed Pine Int

Ogee Interior Glazing Profile Standard Bottom Rail Beige Weather Strip Oil Rubbed Bronze Folding Handle Oil Rubbed Bronze Multi - Point Lock Interior Wood Screen Charcoal Hi-Transparency Fbrgls Mesh

Primed Pine

### Ogee Interior Screen Profile

Unit: A2
Clad Ultimate Replacement Casement - Right Hand Basic Frame 24 3/32" X 59 1/2"
Inside Opening 24 15/32" X 59 3/4"
0 Degree Frame Bevel Sierra White Clad Sash Exterior
Primed Pine Sash Interior
IG
Low E2 w/Argon
Stainless Perimeter and Spacer Bar 7/8" SDL - With Spacer Bar - Stainless
Rectangular - Special Cut 2W4H
Sierra White Clad Ext - Primed Pine Int Ogee Interior Glazing Profile
Standard Bottom Rail
Beige Weather Strip
Oil Rubbed Bronze Folding Handle Oil Rubbed Bronze Multi - Point Lock
Interior Wood Screen
Charcoal Hi-Transparency Fbrgls Mesh
Primed Pine Ogee Interior Screen Profile
Unit: A3
Basic Frame 24 3/32" X 59 1/2"
Inside Opening 24 15/32" X 59 3/4"
0 Degree Frame Bevel Sierra White Clad Sash Exterior
Primed Pine Sash Interior
IG
Low E2 w/Argon Stainless Perimeter and Spacer Bar
7/8" SDL - With Spacer Bar - Stainless
Rectangular - Special Cut 2W4H
Sierra White Clad Ext - Primed Pine Int Ogee Interior Glazing Profile
Standard Bottom Rail
Beige Weather Strip
Oil Rubbed Bronze Folding HandleOil Rubbed Bronze Multi - Point Lock
Interior Wood Screen
Charcoal Hi-Transparency Fbrgls Mesh Primed Pine
Ogee Interior Screen Profile
Linit. A.A.
Unit: A4 Clad Ultimate Replacement Casement - Right Hand
Basic Frame 24 3/32" X 59 1/2"
Inside Opening 24 15/32" X 59 3/4" 0 Degree Frame Bevel
Sierra White Clad Sash Exterior
Primed Pine Sash Interior
IG Low E2 w/Argon
Stainless Perimeter and Spacer Bar
7/8" SDL - With Spacer Bar - Stainless
Rectangular - Special Cut 2W4H Sierra White Clad Ext - Primed Pine Int
Ogee Interior Glazing Profile
Standard Bottom Rail
Beige Weather Strip Oil Rubbed Bronze Folding Handle
Oil Rubbed Bronze Multi - Point Lock
Interior Wood Screen
Primed Pine
Ogee Interior Screen Profile
Factory Mull Charge 2 3/16" Jambs
Hindrance: Jamb depth has been changed to 2 3/16".

OMS Ver. 0002.06.00 (Current) Product availability and pricing subject to change.

**TDS BERMAN** Quote Number: CMBD8WP **Architectural Profile Number:** 

OK TO SHIP AS ENTERED PER TRENT 1/13/16	
lo Installation Method	
IN I I I I I I I I I I I I I I I I I I	

# Non system generated Pricing
\*\*\*Note: Frame Size and Basic Frame are measured from the exterior.

\*\*\*Note: The overall frame depth will be 1 1/16" larger than the jamb size shown above. For example, a 3 1/4" overall frame depth will have a 2 3/16" jamb.

Line #6	Mark Unit:	Net Price:		
Qty: 15		Ext. Net Price:	USD	
MADVIN-1	Marvin Clad Ultimate Casement			

Built around you." **Entered As:** 

18651134 A1533 3/4" PANNING 150" SA . . . . . \*\*\*Note: ETO: Non-System Generated Pricing

Project Subtotal Net Price: USD 5.500% Sales Tax: USD Project Total Net Price: USD

OMS Ver. 0002.06.00 (Current) Processed on: 1/15/2016 2:19:57 PM Page 7 of 7

### Clad Insert Double Hung

# Built around you

### **Unit Features**

Clad Ultimate Insert Double Hung: CINDH Clad Ultimate Transom Windows: CINDHT Clad Ultimate Picture Windows: CINDHP

#### Frame:

- Frame depth is 3 1/4" (83)
- Sill thickness, head and side jambs are 21/32" (17) with 1 5/16" (33) wide composite jambs.
- Sill options available: 8 degree or 14 degree bevel at the bottom or a flat sill with 1 5/32" (29) thickness.

#### Sash:

- Nominal sash thickness: 1 5/8" (41) with 11/16" (18) insulating glass. For Tri-pane glass, 1 7/8" (48) sash is required with 7/8" (22)
- Picture sash thickness: 2" (51) with 1" (25) glass.
- Operating sash are removable for cleaning.
- Incorporates traditional wide bottom rail in bottom sash 3 9/16" (90).
- Single Hung conversion kits available. Cottage and oriel sash configuration available.

#### Hardware:

- Sash lock and keeper: Open style crescent cam lock with sash release lever, surface mounted, Color: Satin Taupe, Optional colors: Bronze, White, Brass, Antique Brass, Satin Chrome, Satin Nickel and Oil Rubbed Bronze.
- Balance system: block and tackle coil spring.
- The jamb track is a vinyl extrusion. Color: Beige. Optional color: White.

#### Weather Strip:

- Jamb weather strip is a foam type weather strip which seals against both the bottom sash and top sash stiles.
- Top sash has a weather strip on the check rail that seals to the bottom sash check rail when the sash lock is engaged.
- The top rail seals against a weather strip on the head jamb parting stop.
- The bottom sash has a weather strip on the bottom of the lower rail which seals against the sill.

#### Insect Screens:

- Standard Screen is roll formed aluminum.
- Aluminum screen: Full Screen standard, half screen optional.
- Aluminum surround to match exterior frame clad color.
- Screen mesh: Standard is Charcoal Fiberglass. Optional: Charcoal High Transparency Fiberglass Mesh, Charcoal Aluminum Wire, Black Aluminum Wire, Bright Aluminum Wire, or Bright Bronze Aluminum Wire.
- Optional Double Hung Magnum Screen, extruded aluminum screen.

### Glass and Glazing:

- Glazing method: Insulating
- Glazing seal: Silicone bedding on the interior, acrylic foam adhesive tape on the exterior
- Standard glass is insulating Low E2 Argon or Air.
- Insulating glass will be altitude adjusted with capillary tubes for higher elevations. Argon gas is not available for elevations that require capillary tubes.

#### **Optional Glass**

- Low E1 Argon or Air, Low E3 Argon or Air, Clear, Laminated, Tempered, Obscure, Bronze tint, Gray tint, Reflective Bronze, decorative glass options.
- 7/8" or 1" Tripane Low E1 outer piece and Low E1 Argon inner piece
- 7/8" or 1" Tripane Low E1 outer piece and Low E1 Krypton-Argon inner piece
- 7/8" or 1" Tripane Low E2 outer piece and Low E2 Argon inner piece
- 7/8" or 1" Tripane Low E2 outer piece and Low E2 Krypton-Argon inner piece
- 7/8" or 1" Tripane Low E3 outer piece and Low E1 Argon inner piece
- 7/8" or 1" Tripane Low E3 outer piece and Low E1 Krypton-Argon inner piece



### **Unit Features**

### **CE Optional Glass**

- · Glazing method: Insulating
- Glazing seal: Silicone glazed
- Standard Glass is 11/16" (18) insulating Low E2 Argon or air
- Optional dual glazing available: Low E1 Argon or air, Low E3 Argon or air, Low E2/ERS Argon or air, Low E2/ERS Argon or air, Clear, Laminated Clear, tints, tempered and sandblasted
- 7/8" (22) or 1" (25) Tripane glass types: Low E1/E1 Argon or Krypton-Argon, Low E2/E2 Argon or Krypton-Argon, Low E3/E1 Argon or Krypton-Argon
- Glass panes available in 3, 4, and 6 mm thicknesses
- Laminated panes available in 7.0 and 7.8 mm thicknesses
- Glazing will be altitude adjusted for higher elevations, Argon, Argon-Krypton, and Krypton gas not included

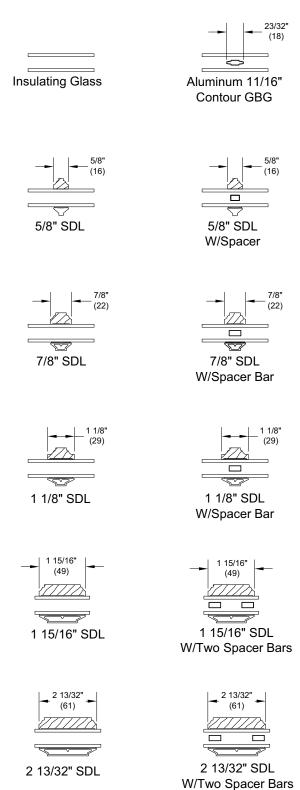
### **CE Mulling Options**

- Mulled assemblies up to 70 3/4" (1797) x 80 3/8" (2042) as 1H x multi-width
- Mulled assemblies with 1" (25) LVL or 3/8" (10) aluminum mull reinforcement up to 124 7/8" (3172) x 100 3/8" (2550) as a multiwide or multi-high assembly

#### Accessories:

- Installation Accessories
- · Factory installed vinyl sill fin (8 degree sill option only)
- Two (2) 5/16" #10 x 2 1/2" jamb jack screws
- Four (4) #7 x 2" Phillips pan-head installation screws
- Two (2) jamb liner check rail pads
- · Two (2) color matched clad jamb plugs (exterior).
- Two (2) wood flat head plugs (interior).
- Sash Lifts
- · High pressure zinc die-cast.
- Color: Satin Taupe. Optional colors: Bronze, White, Brass, Antique Brass, Satin Chrome, Satin Nickel and Oil Rubbed Bronze.
- Aluminum Extrusions
  - Profiles: Frame Expander, Extruded Panning, Mullion covers as indicated by drawings.
  - · Finish: Fluoropolymer modified acrylic topcoat applied over primer. Available in standard, select, and custom colors.

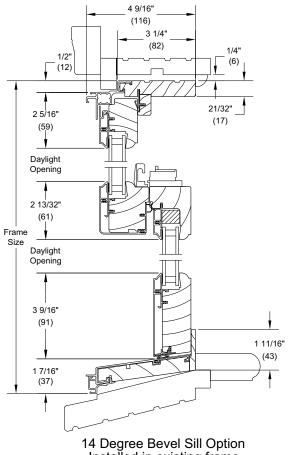
### **Standard Divided Lite Option**



19972255

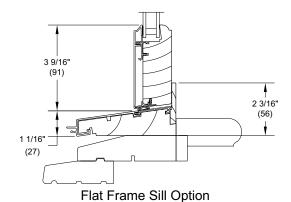
### **Section Details: Operating**

Scale: 3" = 1' 0"



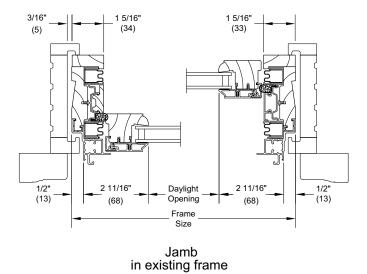
3 9/16" (91) 1 11/16" (43) 1 1/16' (27)

8 Degree Bevel Sill Option Installed in existing frame



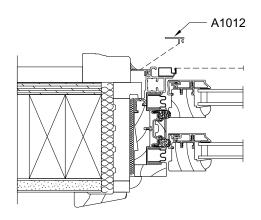
Installed in existing frame

Installed in existing frame

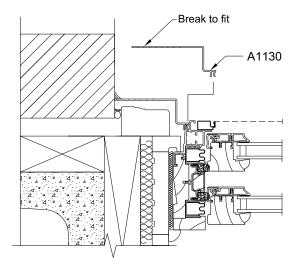


## Clad Application

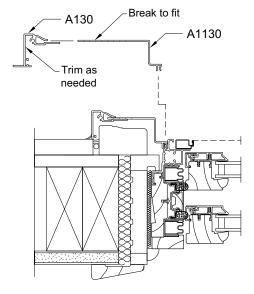
Scale: 3" - 1' 0"



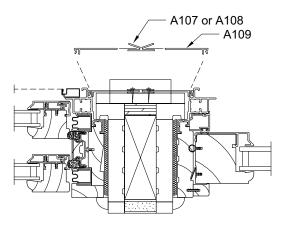
Frame Expander



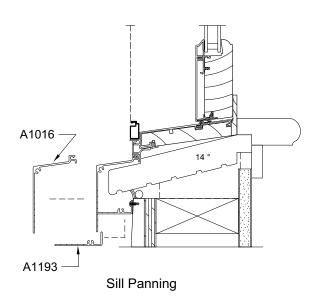
Panning-(Masonry shown)

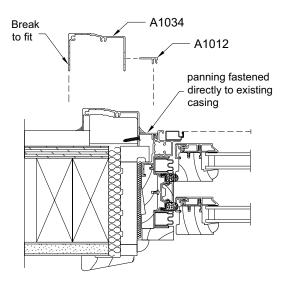


Clad Adjustable Brick Mould Casing



Frame Expander With Mullion Expander





Panning-(BMC shown)

### Clad Ultimate Casement, Awning and Picture



### **Unit Features**

Clad Ultimate Casement: CUCA Clad Ultimate Awning: CUAWN

Clad Ultimate Casement Picture: CUCAP Clad Ultimate Replacement Casement: CURCA

Clad Ultimate Replace Awning: CURAWN

Clad Ultimate Replacement Casement Picture: CURCAP

Contemporary Casement: CCNTPRYCA Contemporary Awning: CCNTPRYAWN

### CUCA, CURCA, CCNTPRYCA, CUAWN, CURAWN, CCNTPRYAWN Hardware:

- Folding handles are standard
- Color: Satin Taupe
  - Optional colors: White, Bronze, Satin Chrome, Satin Nickel, Oil Rubbed Bronze, Brass, Antique Brass
- Locks used are a concealed multi-point sequential system
- Stainless steel packages are available for coastal application
- Aluminum pole crank (Optional)
  - · Color: mill finish
  - · Sizes: 60" (1524), 96" (2438), 138" (3505)

NOTE: Pole crank operate locks

#### **CUCA/CURCA and CCNTPRYCA Hardware:**

- Casement operator includes a crank hardware system that allows the window to open to a full 90 degrees with a minimal reduction of egress net clear opening
  - All steel is covered with an E-Gard™ protection coat and the standard track is stainless steel
  - o Operation force at handle is 5 lbs. (2 kg) or less
- Casement hinges allow the user the ability to slide the sash across the frame opening so the sash exterior will rotate toward the user for the easy wash mode
  - · Each unit includes one single arm operator or dyad operator depending upon the width of the unit
  - Frame OM width of 20" (508) to under 24" (610) use an 18" (457) wash/egress hinge
  - Frame OM widths greater than 24" (610) use a 22" (559) wash/egress hinge
  - · Frame OM widths less than 20" (508) use a dyad hinge (dyad hinges do not have the special easy wash mode feature)
- Factory installed Window Opening Control Device (WOCD)
- · The standard operation of the WOCD shall limit the operation of the sash to an opening of 4" (102) or less
- · The tether shall be able to detach from the lock housing by a two step function actuation to allow normal operation of the unit
- · The tether shall be able to re-engage when the unit is fully closed
- Hardware meets the ASTM F2090-10
- Minimum operable unit size: 26" (660) x 19 1/4" (489)
- Maximum operable unit size: 40" (1016) x 92" (2337) unit size width is greater than 36" (914)
- Maximum operable unit size: 36" (914) x 96 1/8" (2442) unit size is less than or equal to 36" (914)
- WOCD locking assembly:
  - Factory installed
  - Die-cast
  - Color: Satin Taupe, Bronze, White, Oil-Rubbed Bronze, Brass, Satin Nickel, Antique Brass, Polished Chrome, Satin Chrome
- WOCD tether assembly:
  - Factory installed
  - Glass filled nylon
  - Color: matched to the e-coat finish on casement hardware
- Hinges used are steel coated with an E-Gard™ protection coat and hinge track is stainless steel
- Each unit contains two hinges that connect stiles of sash to jamb material
- Hinges are designed to support up to a 210 lb. (95 kg) sash
- Optional power drive operator:
- Motor is metal cased
- Motor cover is plastic
- · Cover colors: Satin Taupe, White and Bronze
- Field installed
- Available for all size CN 16 and wider
- Remote control available as an option

### Clad Ultimate Casement, Awning and Picture



### **Unit Features**

#### **CUAWN/CURAWN and CCNTPRYAWN Hardware:**

- Optional Op-O-Lock Hardware (only available with CUAWN)
- · Requires a folding handle
- Minimum frame OM width is 28" (711)
- Minimum frame height is 15 1/8" (384)
- Maximum frame OM width is 72" (1829)
- Maximum frame OM height is 47 1/8" (1197)
- Custodial Sash Limiters
- If Casement frame OM is larger than 36" (914) x 102" (2591), 40" (1016) x 92" (2337), or 44" (1118) x 71.125" (1807) custodial limiters will be applied, limiting travel
- If Awning frame OM is larger than 72" (1829) x 72" (1829) custodial limiters will be applied, limiting travel

#### Interior Shades:

- Cellular shade is attached to the window with a removable surround system that houses the cellular shade system and screen
- · Shade cartridge is removable and replaceable
- One shade per sash opening
- · Shade control: top down, bottom up
- Egress is reduced by 1" (25) when shade system us installed in unit
- · Wood screen and retractable screen options are not available with interior shade system
- Wood surround frame
- Species: Pine, Mahogany, Mixed Grain Douglas Fir, Vertical Grain Douglas Fir, Cherry or White Oak
- Roll formed screen: Satin Taupe (standard), White or Bronze (optional)
- Cellular shade
- Single non-fire rated hexagonal honeycomb (cellular) 3/4" (19)
- Semi-opaque fabric (light filtering)
  - Colors: Driftwood, Marigold, Almond, Rose, Denim, Biscuit, Champagne, Moss, Cinnamon, Silver, White, Stone, Tan, Ivory, Eggshell
- Opaque fabric (blackout)
  - Colors: White, Stone, Tan, Ivory, Eggshell
- Order options:
- Ship separate: shade system packages separate and ships same time as the unit
- Ship later: shade system at a later date chosen by the customer
  - Shade option must be chosen at the time of unit order
  - Fabric opacity and color can be chosen at later date
- · Retro fit: ordered as a complete shade system through configured parts

### **Optional Glass:**

- 1" Tripane Low E1 outer piece and Low E1 Argon inner piece
- 1" Tripane Low E1 outer piece and Low E1 Krypton-Argon inner piece
- 1" Tripane Low E2 outer piece and Low E2 Argon inner piece
- 1" Tripane Low E2 outer piece and Low E2 Krypton-Argon inner piece
- 1" Tripane Low E3 outer piece and Low E1 Argon inner piece
- 1" Tripane Low E3 outer piece and Low E1 Krypton-Argon inner piece

#### **CE Optional Glazing:**

- Optional Tripane glass types: Low E1/E1 Argon or Krypton-Argon, Low E2/E2 Argon or Krypton-Argon, Low E3/E1 Argon or Krypton
- Glass panes available in 3,4, and 6 mm thicknesses
- Glazing will be altitude adjusted for hight elevations, Argon, Argon-Krypton, and Krypton gas not included

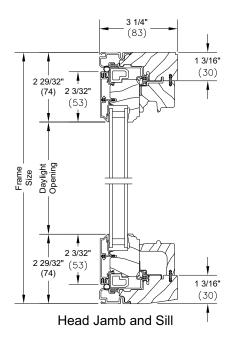
### **CE Mulling Options:**

- Mulled assemblies up to 64" (1626) x 71 1/8" (1807) as 1H x multi-width
- Mulled assemblies with 1" (25) LVL or 3/8" (10) aluminum mull reinforcement up to 122" (3099) x 104 1/4" (2648) as a multi-wide or multi-high assembly

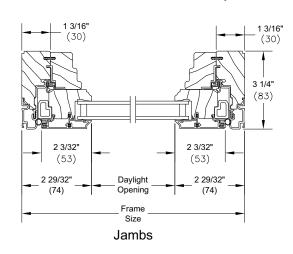


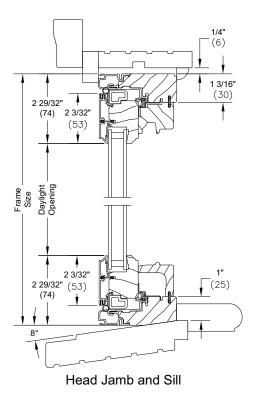
### Section Details: Replacement CA/AWN Operating/Picture - DH Frame w/ Sloped Sill

Scale: 3" = 1' 0"

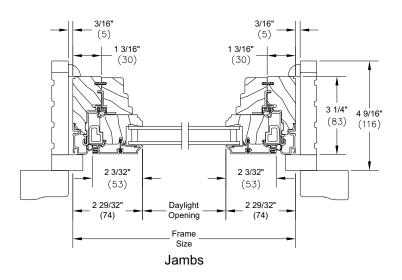


### **CURCA Picture - Casement Frame w/sloped Sill**



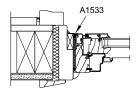


### **CURCA Picture - Double Hung Frame w/sloped Sill**

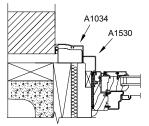




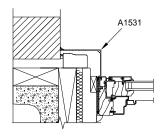
### **Section Details: Clad Applications - Replacement**



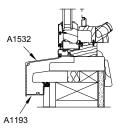
Frame Expander



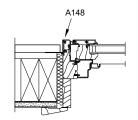
Panning (BMC shown)



Panning (Masonry shown)




Sill Panning



Panning with Kerf Cover

### **Standard Divided Lite Option**















1431 NORTHERN CT MADISON, WI 53703 (608) 251-1814

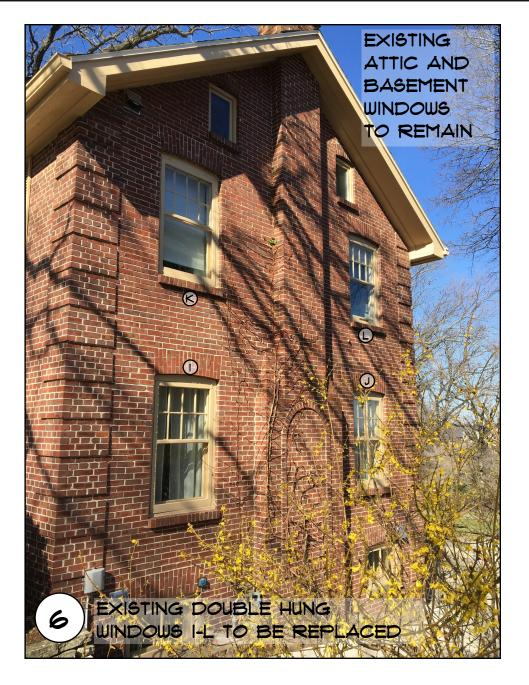
WINDOW RESTORATION AND REPLACEMENT

DATE: 04/18/2016

SHEET NO.



PREPARED BY DE O2







EXISTING DOUBLE HUNG WINDOW "I" TO BE REPLACED



PREVIOUSLY REPLACED DOUBLE HUNG WINDOW "M"



1431 NORTHERN CT MADISON, WI 53703 (608) 251-1814

WINDOW RESTORATION AND REPLACEMENT

DATE: 04/18/2016

SHEET NO.

02

PREPARED BY DE O2