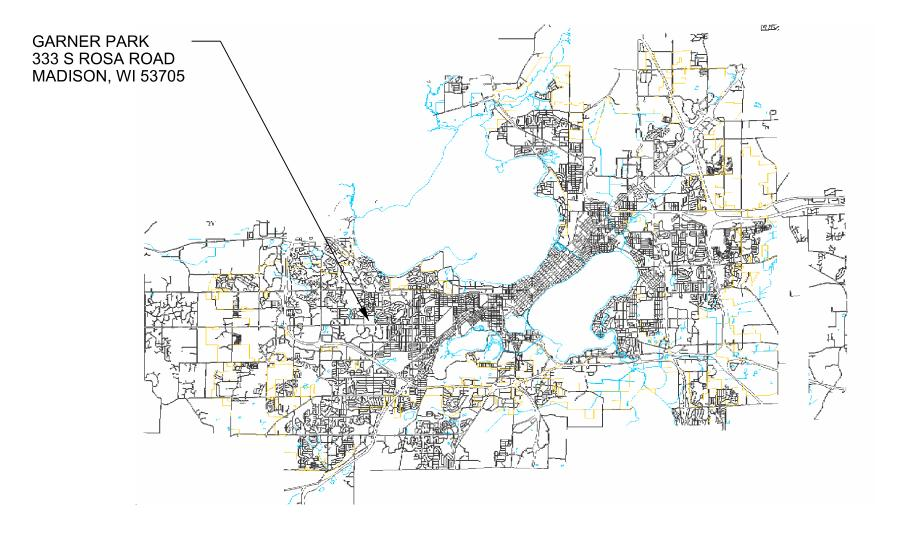
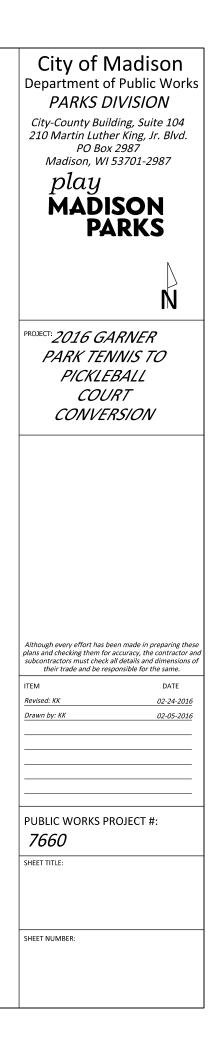
## 2016 GARNER PARK TENNIS TO PICKLEBALL-COURT CONVERSION CONTRACT 7660





CONSTRUCTION ACCESS FROM THE EXISTING ASPHALT PATH. ALL EQUIPMENT SHALL BE RETURNED TO PARKING LOT AT THE CLOSE OF EACH WORK DAY.

> USE EXISTING 12' MAINTENANCE GATE FOR CONSTRUCTION VEHICLE ACCESS

> > NO CONSTRUCTION OUTSIDE OF EXISTING COURT FENCE LIMITS.

GARNER PARK

-

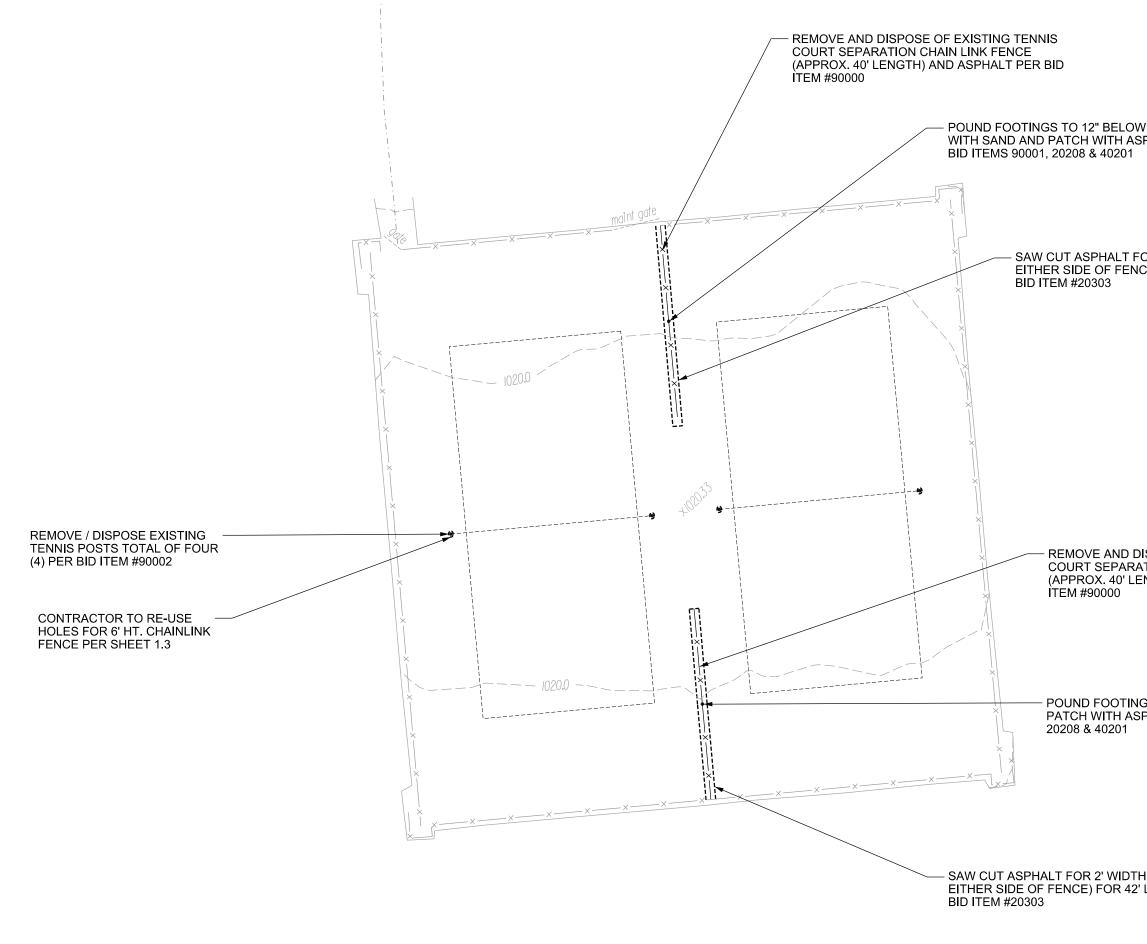
PARKING OF EQUIPMENT AND STAGING AREA SHALL BE ALLOWED ONLY IN PARKING LOT. EXACT LOCATION TO BE DETERMINED AT PRE-CONSTRUCTION MEETING PRIOR TO START OF PROJECT.

S ROSA ROAD

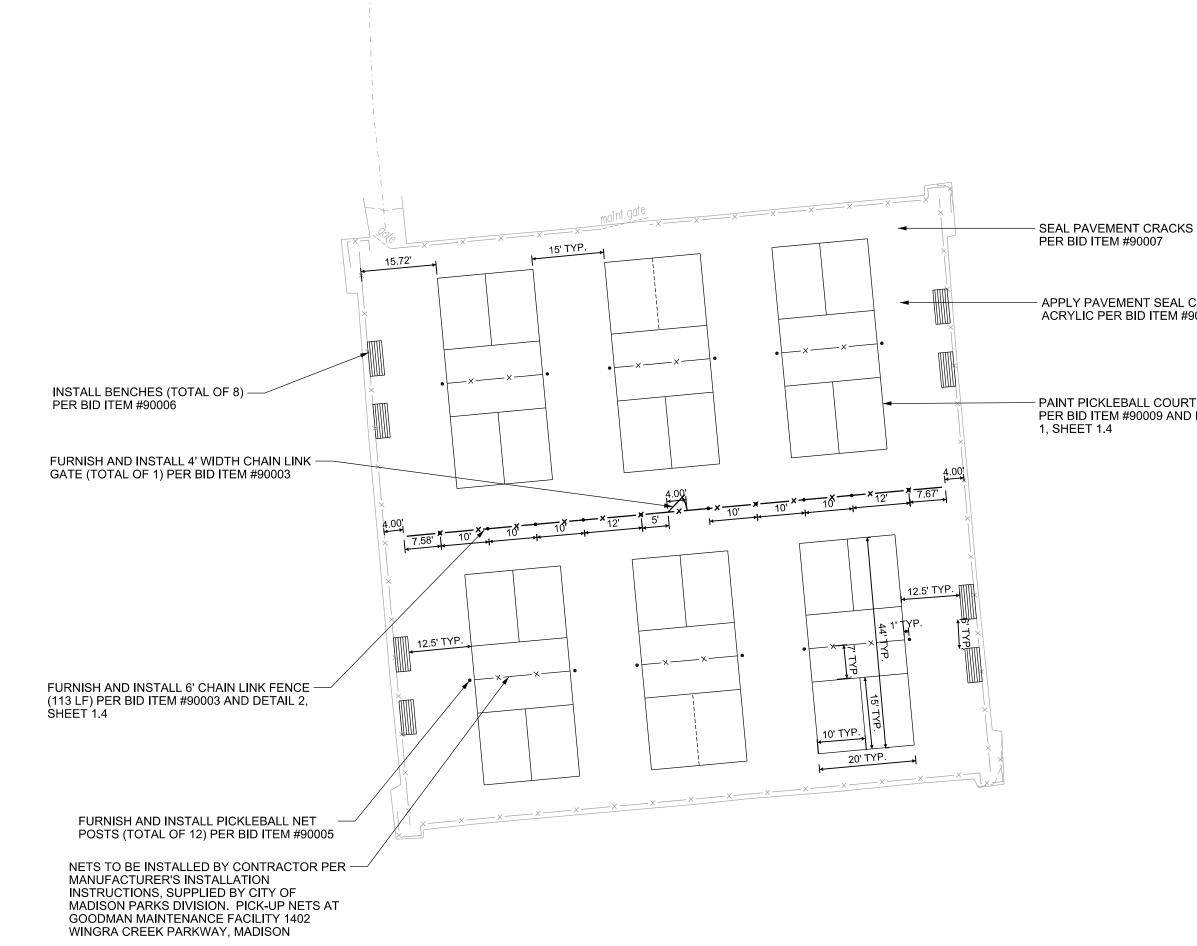
M:|Maps|parks|Garner|Pickleball|pickleball plans.dgn

10





	City of Madison
	Department of Public Works PARKS DIVISION
	City-County Building, Suite 104
	210 Martin Luther King, Jr. Blvd.
	PO Box 2987 Madison, WI 53701-2987
V GRAVEL, FILL	play
SPHALT PER	MADISON
	PARKS
	Graphical Scale
OR 2' WIDTH (12" ON CE) FOR 42' LENGTH PER	$\overline{0}$ $\overline{20}$ ft $\overline{N}$
	PROJECT:
	2016 GARNER
	PARK TENNIS TO PICKLEBALL-COURT
	CONVERSION
	GARNER PARK
	333 S ROSA ROAD MADISON, WI 53705
DISPOSE OF EXISTING TENNIS ATION CHAIN LINK FENCE ENGTH) AND ASPHALT PER BID	Although every effort has been made in preparing these plans and checking them for accuracy, the contractor and subcontractors must check all details and dimensions of their trade and be responsible for the same.
	ITEM DATE
	For bid:   Revised: KK 02-24-2016
	Drawn by: KK 01-15-2016
GS TO 12" BELOW GRAVEL AND PHALT PER BID ITEMS #90001,	
	PUBLIC WORKS PROJECT #:
	7660
	DEMOLITION AND
H (12" ON	
' LÈNGTH PER	SHEET NUMBER:



APPLY PAVEMENT SEAL COAT -ACRYLIC PER BID ITEM #90008

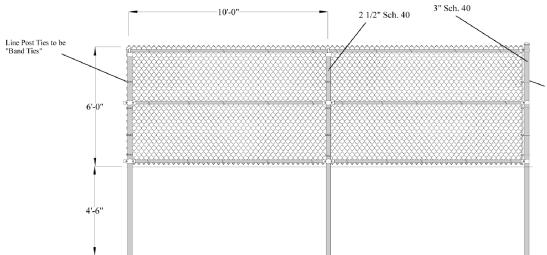
PAINT PICKLEBALL COURT LINES PER BID ITEM #90009 AND DETAIL



## NOTES

1.) STRIPING DIMENSIONS PER USAPA PICKLEBALL - SEE BID ITEM 90009 FOR MORE INFORMATION 2.) COURT DIMENSIONS SHOWN ARE INCLUSIVE OF LINES 3.) WIDTH FOR ALL COURT LINES IS TWO INCHES (2") 12.5' TYP. <u>ત</u>્ਰΩ} TYP. 44' TYP 7 ΰ TYP S TYP 10' TYP. 20' TYP. PICKLEBALL COURT STRIPING DETAIL 1

## SEE SHEET 1.3 FOR EXCEPTIONS



FABRIC	Height 10'		Mesh 2"	 Gage Selvage 9 KK	9	Finish ALUM
FRAMEW	/ORK:	O.D.	WALL	WT PER FT		LENGTH
END/CORNER POST:		3"	.203	5.79		16'
LINE POS	ST:	2 1/2"	.154	3.65		16'
RAILS:		1 5/8"	.140	2.27		10' TYP. (SEE PLANS FOR EXCEPTION)



1'=10'-0"

Bands to be Beveled or Heavy

Notes:

For existing blacktop, core a hole no bigger than the post and drive the post 6' deep.

## City of Madison Department of Public Works PARKS DIVISION

*City-County Building, Suite 104 210 Martin Luther King, Jr. Blvd. PO Box 2987 Madison, WI 53701-2987* 



PROJECT:





Although every effort has been made in preparing these plans and checking them for accuracy, the contractor and subcontractors must check all details and dimensions of their trade and be responsible for the same.

ITEM For bid: DATE

Revised: KK Drawn by: KK 02-24-2016 01-15-2016

PUBLIC WORKS PROJECT #: 7660

SHEET TITLE:

DETAILS

SHEET NUMBER: