

November 16, 2015

Urban Design Commission 215 Martin Luther King Jr. Blvd LL-100 PO Box 2985 Madison, WI 53701-2985

RE: Lawrence Leasing, 3626 Agriculture Dr. Madison, WI

To Whom It May Concern,

The Lawrence Leasing project is a 6,072 square-foot large truck service facility, the project is located in the Tradewinds Parkway Extension. The property is zoned light industrial. Lawrence Leasing is an over the road trucking company based out of St. Paul, Minnesota. They are currently leasing a facility in McFarland and have outgrown their needs. This new facility will be used for light maintenance and servicing such as tire and brake repair, oil changes and minor engine repair. It will not be utilized for major engine repairs. Vehicles are intended to only be in the facility for a couple of days.

The new building will be comprised of lite gray masonry split face block on the lower two thirds of the building with vertical masonry dark gray columns that will be full height at the entrance of the building and vertical columns at the midpoint of the building and the corners of the building. The upper one third will be a smooth lite gray composite panel. The front entrance and the side office elevation will have Glass 8' high and a flat canopy projecting out 4' with matching colors to the rest of the building.

A 4' high berm will be graded on the front side of the building to hide the building from the street view. The entire site will be landscaped with trees and shrubs. All lighting will be LED and meet city photo metric standards.

Construction will start immediately upon all approvals and should be completed within four months.

If you have any questions please contact me on my cell phone (262)894-8820 or email duttech@kellerbuilds.com.

262.250.9710 1.800.236.2534

Sincerely,

Dave Uttech Regional Manager/Co-Owner Keller, Inc. Planners | Architects | Builders With offices in the Fox Cities, Madison, Milwaukee and Wausau

SHEET INDEX

3D VIEWS SITE PLAN FLOOR PLAN **ELEVATIONS**

PROJECT INFORMATION

APPLICABLE BUILDING CODE

2009 INTERNATIONAL BUILDING CODE (WITH WISCONSIN AMENDMENTS) ASHRE STANDARD 90.1-2007

BUILDING CONTENT

PROPOSED BUILDING 6,072 S.F.

OCCUPANCY

S-1 - MODERATE HAZARD STORAGE - VEHICLE REPAIR (COMMERCIAL VEHICLE) NON SEPARATED

CONSTRUCTION CLASSIFICATION

TYPE IIB CONSTRUCTION SPRINKLED **NO FIREWALL**

ALLOWABLE AREA

TABULAR FLOOR AREA: 17,500 S.F. FRONTAGE INCREASE: 13,125 S.F. SPRINKLER INCREASE 52,500 S.F. TOTAL ALLOWABLE AREA 83,125 S.F. ALLOWABLE FIRE AREA: 5,000 S.F.

BUILDING/SITE CONTENT

BUILDING SIZE X,XXX S.F. HARD SURFACE X,XXX S.F. XX.X% **GREEN SPACE** 44,600 S.F. XX.X% PARCEL SIZE (APPROX.) 44,600 S.F. 1.02 ACRES PARKING PROVIDED XX STALLS (1 STALL/XXX S.F.) LOT 2 **BUILDING SIZE** 6,072 S.F. 9.3% HARD SURFACE 40,033 S.F. **GREEN SPACE** 29,116 S.F. 65,568 S.F. 1.5 ACRES PARCEL SIZE (APPROX.)

BUILDING SIZE HARD SURFACE **GREEN SPACE**

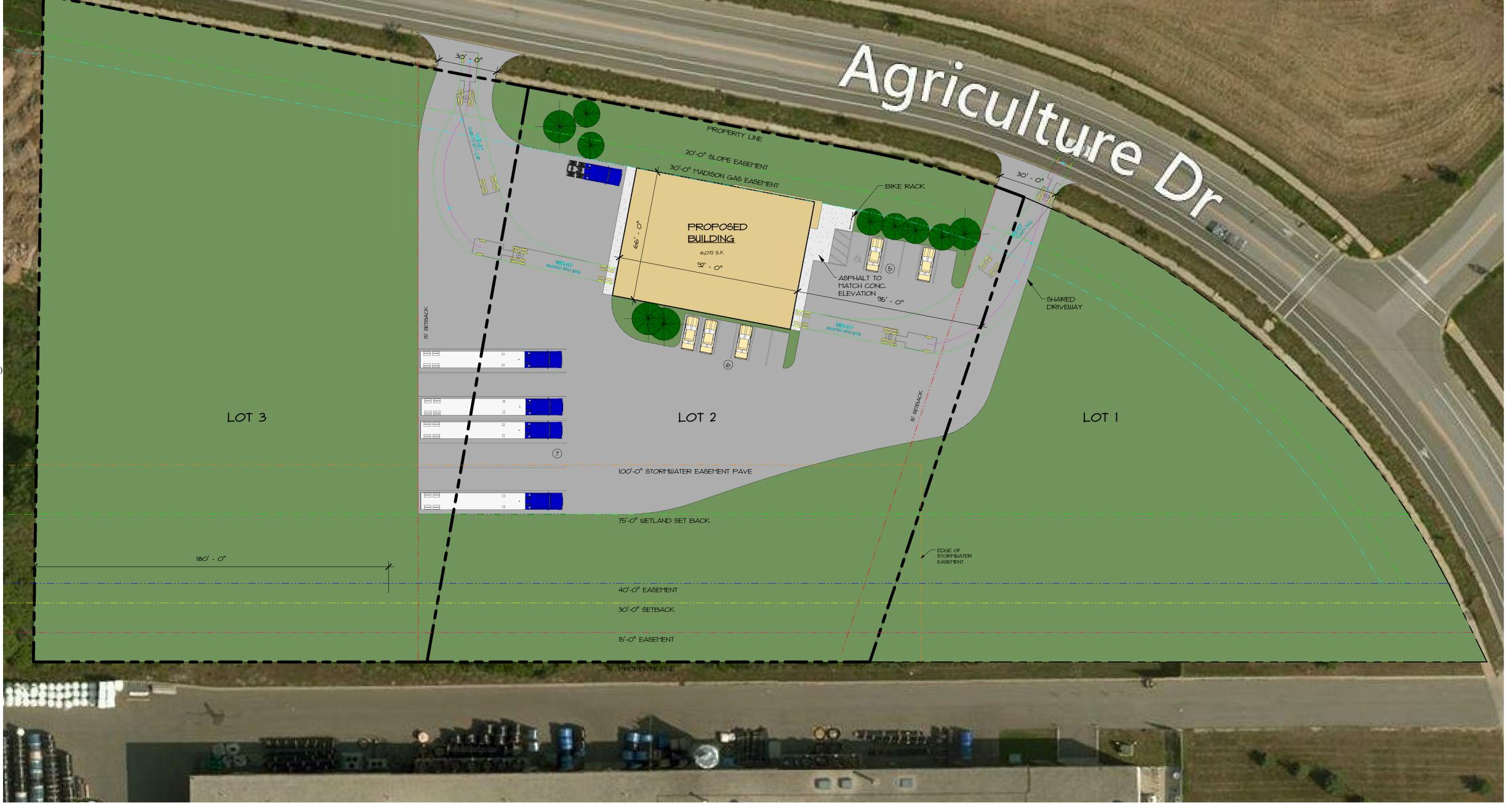
PARCEL SIZE (APPROX.)

PARKING PROVIDED

11 STALLS (1 STALL/759 S.F.) PARKING PROVIDED XX.X% X,XXX S.F. X,XXX S.F. XX.X% 71,068 S.F. XX.X%

71,068 S.F.

XX STALLS (1 STALL/759 S.F.)





WHEN AVAILABLE IS REQUIRED.

THE LOT DIMENSIONS AND BEARINGS SHOWN ON THIS PLAN

ARE INTERPRETED VALUES, FOLLOW UP INVESTIGATION WITH STATE

AND LOCAL AUTHORITIES AND/OR WITH CERTIFIED SURVEY MAP DATA

PROPOSED BUILDING FOR:

1.6 ACRES

LAWRENCE LEASING

MADISON, **WISCONSIN**



711 Lois Dr. P.O. Box 620 Sun Prairie, WI 53590 Kaukauna, WI 54130 PHONE (920) 766-5795 1-800-236-2534

FAX (920) 766-5004

W177N9856 Rivercrest Dr. 5605 Lilac Ave. Wausau, WI 54401 Germantown, WI 53022 PHONE (715) 849-314 PHONE (262) 250-9710 FAX (715) 849-3181 FAX (262) 250-9740

www.kellerbuilds.com

"COPYRIGHT NOTICE"

copyrighted property of KELLER, INC. No part hereof shall be copied, duplicated, distributed, disclosed or made available to anyone without the expressed written

Z	REVISIONS
	R6 7/13/15 PAS
	R7 07/22/15 CDT
S	
Y	
Z	PROJECT MANAGER:
\overline{O}	D, UTTEC
じ	DESIGNER: R. LINDSTRO
ج	DRAWN BY:
 - 	EXPEDITOR:
N N	SUPERVISOR:
<u>-</u>	PRELIMINARY NO:
A	CONTRACT NO:
	DATE:
귀	SHEET:

CANTED 40-DEGREES FROM STRAIGHT AHEAD.

Summary

1 of 1







FOX CITIES
N216 State Road 55
P.O. Box 620
Kaukauna, WI 54130
PHONE (920) 766-5795 /
1-800-236-2534
FAX (920) 766-5004

MADISON
6516 Monona Drive
#210
Madison, WI 53716
PHONE (608) 445-2245

MILWAUKEE

W177 N9856 Rivercrest Dr.
Suite 104
Germantown, WI 53022
PHONE (262) 250-9710
1-800-236-2534
FAX (262) 250-9740
WAOSAO
3600 Stewart Avenue
Suite B
Wausau, WI 54401
PHONE (715) 849-3141
FAX (715) 849-3181

PROPOSED BUILDING FOR:

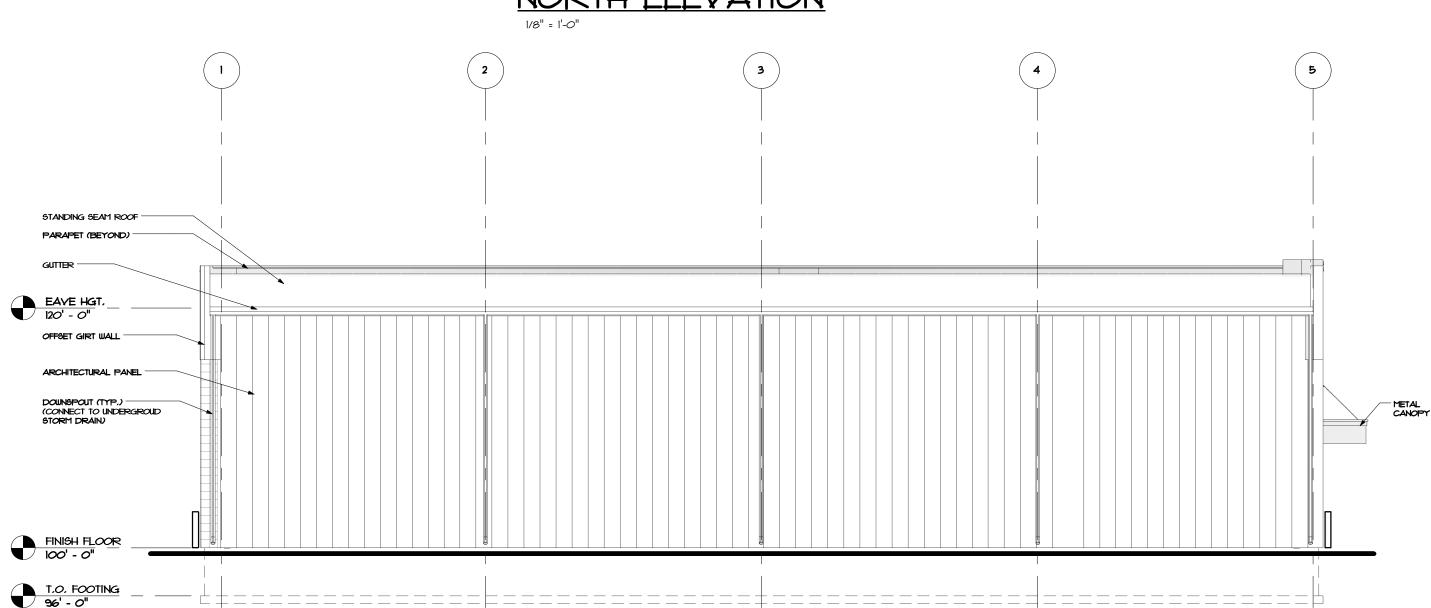
"COPYRIGHT NOTICE"
This design, drawing and detail is the copyrighted property of KELLER, INC.
No part hereof shall be copied, duplicated, distributed, disclosed or made available to anyone without the expressed written consent of KELLER, INC.

REVISIONS

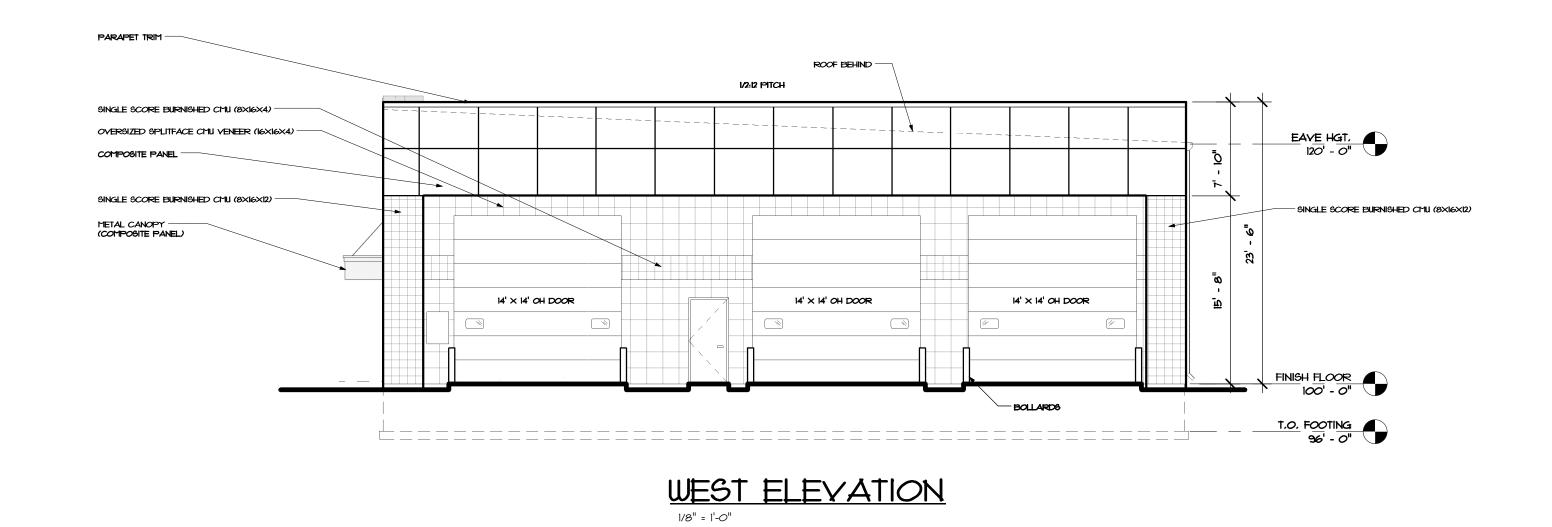
16 7/13/15 PAS

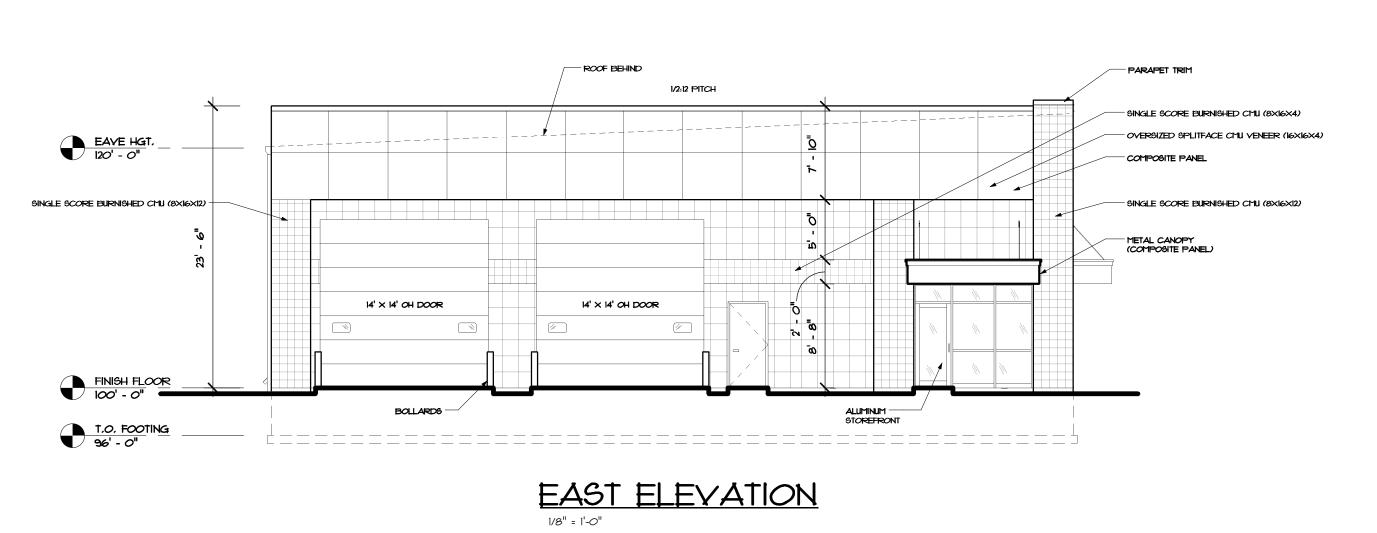
\triangle	
\triangle	
PROJECT MANAGER:	
	D. UTTECH
DESIGNER:	
	R. LINDSTROM
DRAWN BY:	
	AW5
EXPEDITOR:	
SUPERVISOR:	
PRELIMINARY NO:	

P14081 CONTRACT NO:



SOUTH ELEVATION 1/8" = 1'-0"





PLANNERS | ARCHITECTS | BUILDERS MADISON 711 Lois Dr.

FOX CITIES N216 State Road 55 P.O. Box 620 Kaukauna, WI 54130 PHONE (608) 318-2336 PHONE (920) 766-5795 FAX (608) 318-2337 1-800-236-2534 FAX (920) 766-5004

Sun Prairie, WI 53590

MILWAUKEE W177N9856 Rivercrest Dr. 5605 Lilac Ave. Wausau, WI 54401 Suite 104 Germantown, WI 53022 PHONE (715) 849-3141 FAX (715) 849-3181 FAX (262) 250-9740

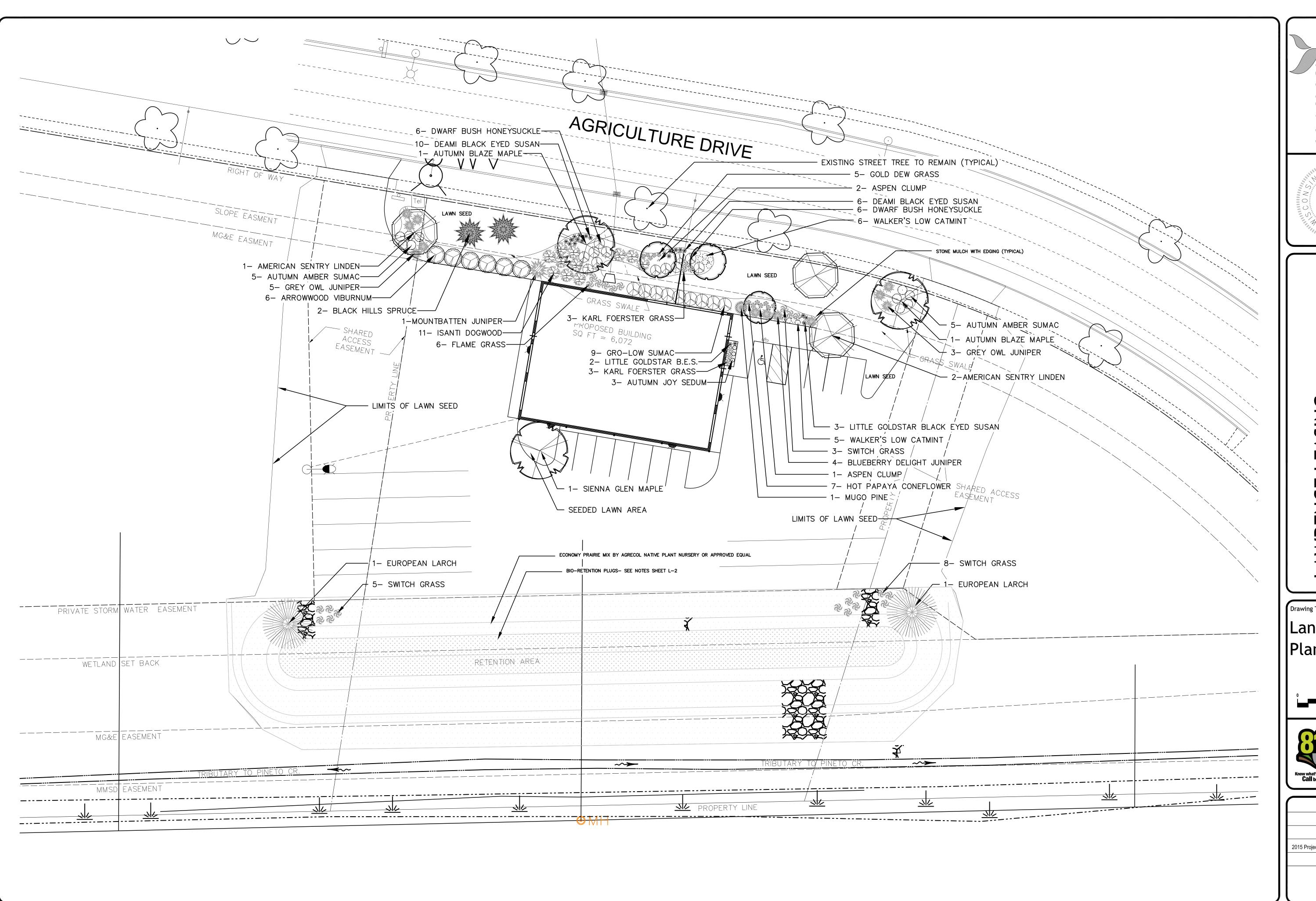
www.kellerbuilds.com

"COPYRIGHT NOTICE"

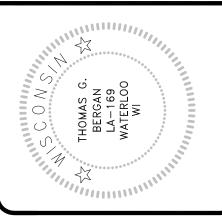
This design, drawing and detail is the copyrighted property of KELLER, INC.

No part hereof shall be copied, duplicated, distributed, disclosed or made available to anyone without the expressed written consent of KELLER, INC.

	REVISIONS	
	R6 7/13/15 P	AS
5		
5		
Y		
2		
Ž O	PROJECT MAN	AGER: D. UTTECH
ا ا	DESIGNER:	R, LINDSTROM
<u></u>	DRAWN BY:	AWS
	EXPEDITOR:	
Ž	SUPERVISOR:	
	PRELIMINARY	NO: 1914081
Z	CONTRACT NO	:
	DATE:	MARCH 25, 2014
ᅦ	SHEET:	100



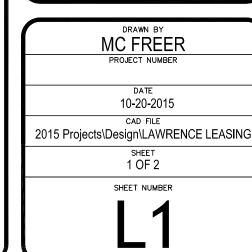




LAWRENCE LEASING
AGRICULTURAL DRIVE, MADISON, WISCONSIN







OVERALL LANDSCAPE CALCULATIONS

DEVELOPED AREA 36,469 SF LANDSCAPE POINTS REQUIRED 365 POINTS LANDSCAPE POINTS PROVIDED 743 POINTS

PLANT SCHEDULE- PROPOSED PLANTINGS

DECIDUOUS TREES		Qty	Size	Points
Autumn Blaze Maple	Acer x freemani 'Jeffersred'	2	2 1/2" B&B	70
American Sentry Linden	Tilia americana 'McKSentry'	3	2 1/2" B&B	105
Quaking Aspen (clump)	Populus tremuloides	3	12' B&B	45
Sienna Glen Maple	Acer x freemani 'Sienna Glen'	1	2 1/2" B&B	35
DECIDUOUS SHRUBS				
Dwarf Bush Honeysuckle	Diervilla Ionicera	12	3 gal. Cont.	36
Isanti Dogwood	Cornus sericea 'Isanti'	11	3 gal. Cont.	33
Arrowwood Viburnum	Viburnum dentatum	6	#7 Grow Bag	18
Gro-low Sumac	Rhus aromatica 'Gro-Low'	9	3 gal. Cont.	27
Autumn Amber Sumac	Rhus trilobata 'Autumn Amber'	10	3 gal. Cont.	30
		'	<u> </u>	
EVERGREEN SHRUBS				
Blueberry Delight Juniper	Juniperus communis depressa 'Ami Dak'	4	3 gal. Cont.	12
Grey Owl Juniper	Juniperus virginiana 'Grey Owl'	7	3 gal. Cont.	28
Mugho Pine	Pinus var. mugho	1	5 gal. Cont.	4
		,		1
UPRIGHT EVERGREEN				
Mountbatten Juniper	Juniperus chinensis 'Mountbatten'	1	7' B&B	10
Black Hills Spruce	Picae glauca densata	2	6' B&B	70
European Larch	Larex decidua	2	6' B&B	70
				·
HERBACEOUS PLANTS				
Karl Foerster Reed Grass	Calamagrostis acutoflora 'Karl Foerster'	6	1 gal. Cont.	12
Shenandoah Switchgrass	Panicum virgatum 'Shennandoah'	16	1 gal. Cont.	32
Gold Dew Grass	Deschampsia 'Gold Dew'	5	1 gal. Cont.	10
Flame Grass	Miscanthus purpurascens	6	1 gal. Cont.	12
Catmint	Nepeta x faassenii 'Walkers Low'	11	1 gal. Cont.	22
Hot Papaya Coneflower	Echinacea purpurea 'Hot Papaya'	7	1 gal. Cont.	14
Deami Blackeyed Susan	Rudbeckia fulgida 'Deami'	16	1 qt. Cont.	32
Little Goldstar Blackeyed Susan	Rudbeckia fulgida var. Sullivanti	5	1 qt. Cont.	10
Autumn Joy Sedum	Sedum x Herbstfruede''	3	1 gal. Cont.	6
		TOTAL	POINTS	743

PLAN NOTES:

ALL TOPSOIL TO BE IN PLACE TO WITHIN 1" OF FINAL GRADE BEFORE DECORATIVE LANDSCAPING STARTS

BED BORDERS TO INSTALLED WITH DIMEX PRO EDGING EXCEPT WITHIN CONCRETE

STONE MULCH SHALL BE 1 1/2" DIA. WASHED STONE MULCH INSTALLED AT 3" DEPTH OVER APPROVED WEED FABRIC BARRIER

ALL SINGLE OUTER TREES TO RECEIVE 3-4 FT DIAM. SHREDDED BARK MULCH RING

ALL SINGLE OUTER EVERGREEN TREES TO RECEIVE 5 FT DIAM. SHREDDED BARK RING

LAWN AREAS SHALL BE FINE GRADED, SEEDED (W/ APPROVED SEED) AT A RATE OF 4#/1000SQFT, FERTILIZED WITH 10-10-10 AND MULCHED WITH CHOPPED STRAW

PLANT MATERIAL PROVIDED BY QUALIFIED NURSERY AND INSTALLED BY QUALIFIED AND

EXPERIENCED INSTALLER

PLANTS TO BE WATERED DAILY BY INSTALLER UNTIL COMPLETION.

WATERING IS THEN OWNERS RESPONSIBILITY.

NURSERY STOCK GUARANTEED FOR 1 YEAR; ALL SUBJECT TO AVAILABILITY

BIORETENTION AREA SHALL BE IN PLACE BEFORE DECORATIVE LANDSCAPING STARTS.

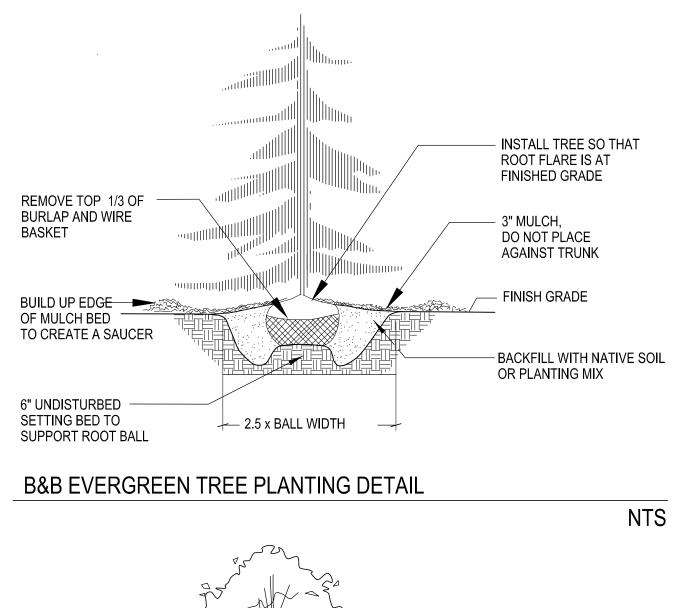
2" PLUGS TO BE PLANTED 1.5 FT O.C.; BED TO BE MULCHED

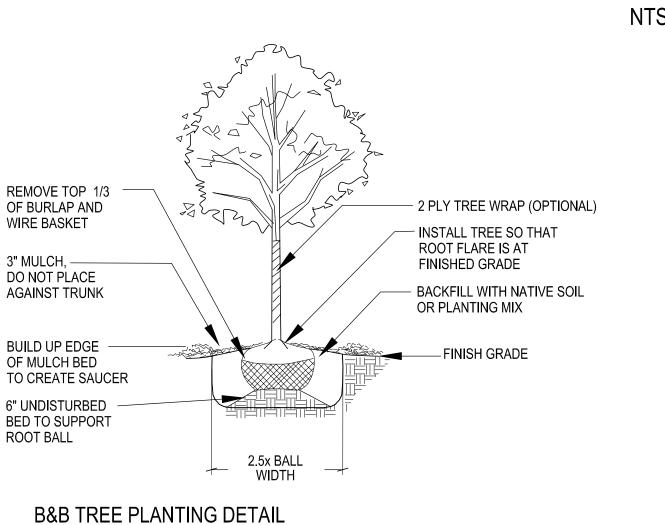
WITH 2-3" AGED (12 MO.) SHREDDED BARK MULCH

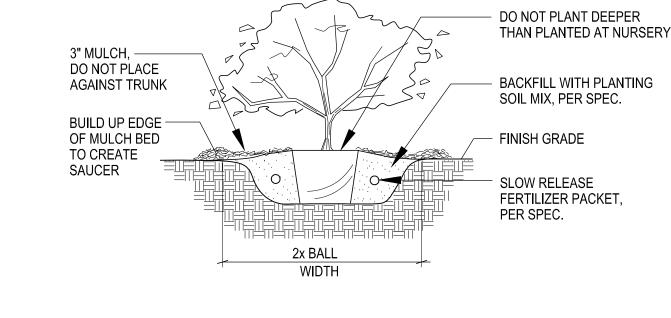
PLANTING TO COMMENCE IN THE SPRING WHEN PLUGS ARE AVAILABLE BIORETENTION BASINS SHALL BE PLANTED WITH

A MINIMUM OF 16 DIFFERENT SPECIES (1/3 GRASSES, 2/3 FORBS) FROM 'RAINWATER RENEWAL GARDEN PLANT MIX'

AS SUPPLIED BY AGRECOL NATIVE PLANT NURSERY







WIDTH

POTTED / CONTAINER PLANTING DETAIL

REMOVE TOP 1/3

OF BURLAP

3" MULCH,

DO NOT PLACE

AGAINST TRUNK

BUILD UP EDGE OF MULCH BED

4" UNDISTURBED

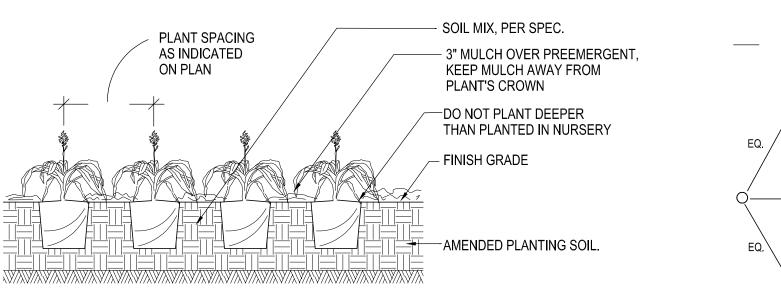
BED TO SUPPORT **ROOT BALL**

B&B SHRUB PLANTING DETAIL

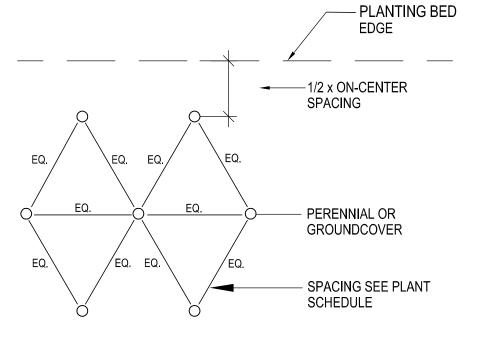
TO CREATE

SAUCER

NTS



NTS



PLANT SPACING DETAIL

NTS



INSTALL TREE SO THAT

ROOT FLARE IS EVEN

WITH FINISHED GRADE

SOIL MIX, PER SPEC.

- FINISH GRADE

SLOW RELEASE FERTILIZER PACKET,

PER SPEC.

- BACKFILL WITH PLANTING

ONSIN **MISC** MADISON,

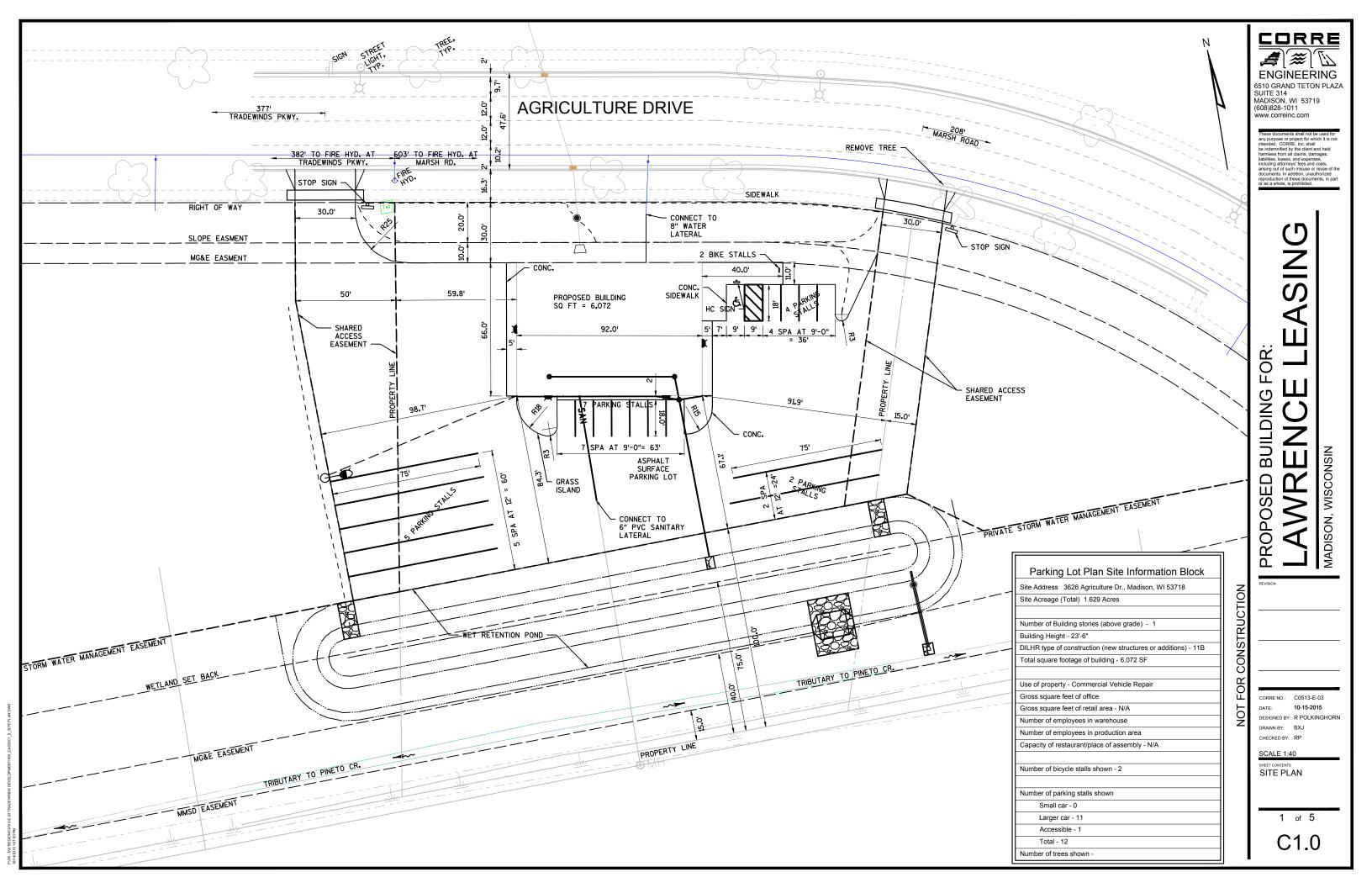
AGRICULTURAL

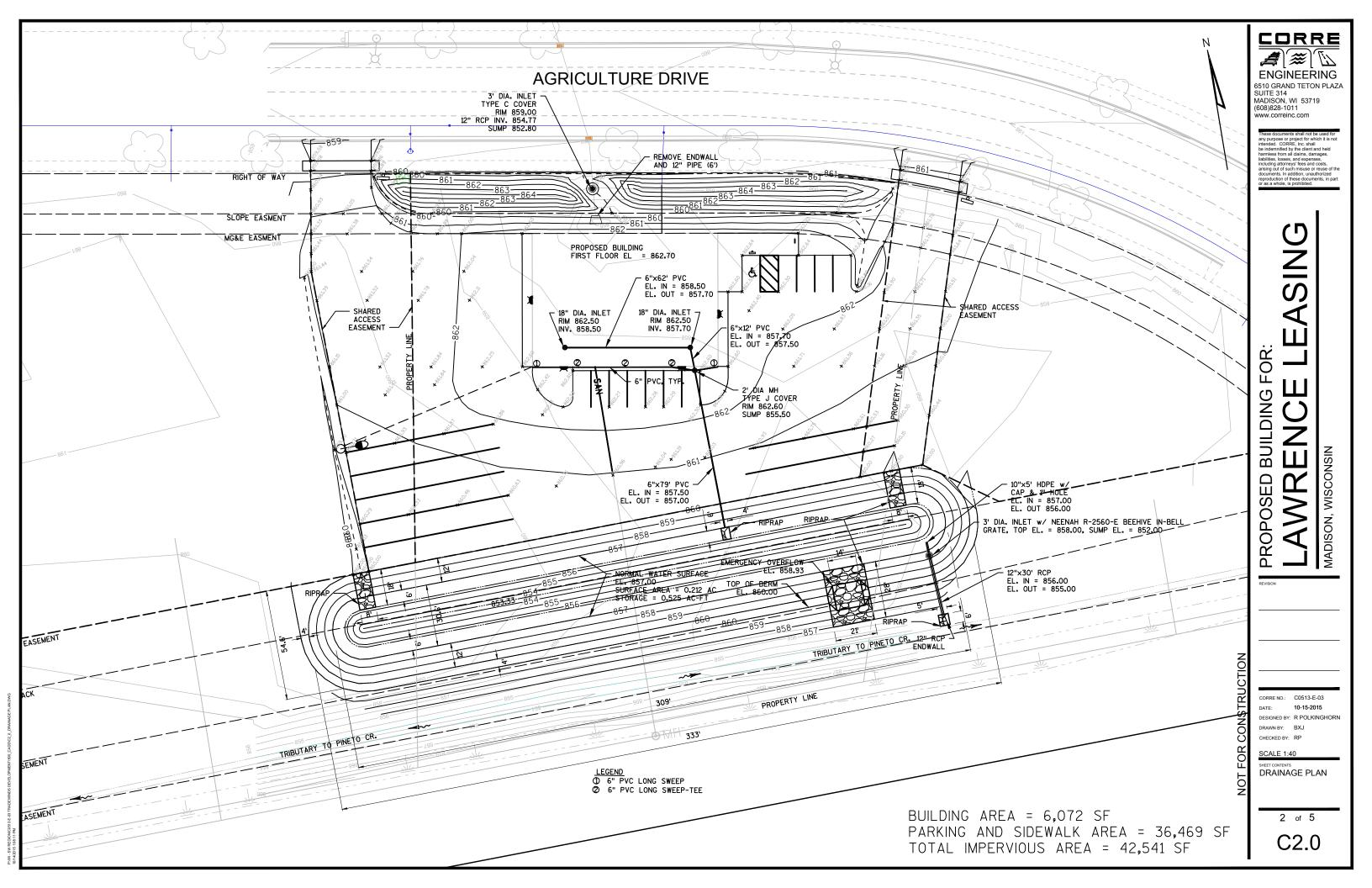
ASING

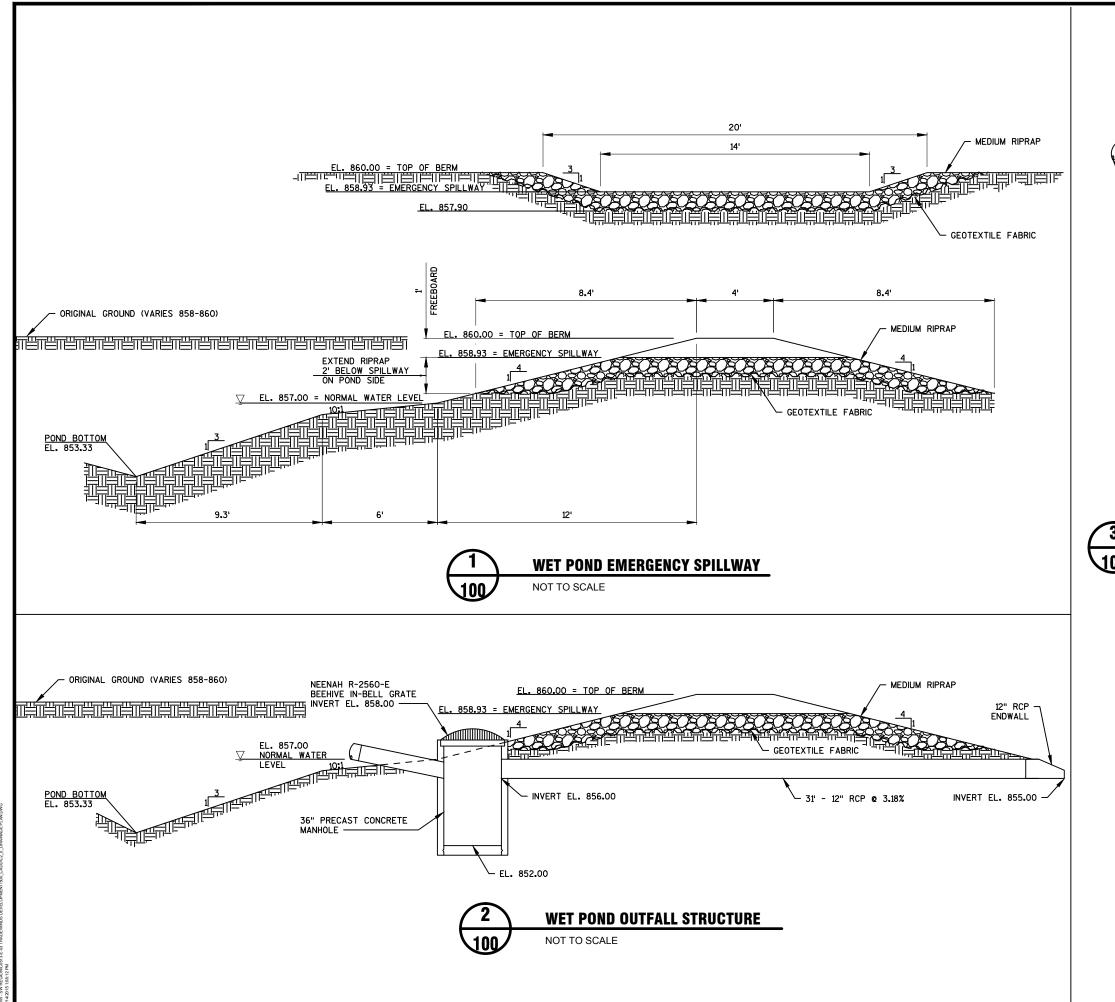
AWRENCE

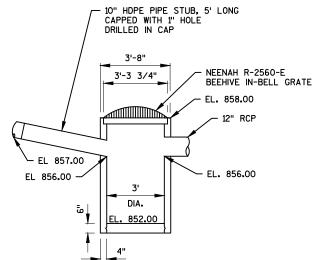
Drawing Title Landscape Plan

> MC FREER 10-20-2015 2015 DESIGN LAWRENCE LEASING 2 OF 2 SHEET NUMBER









STANDARD CATCH BASIN BOTTOM SECTION

NOTES

BY THE NEENAH FOUNDRY COMPANY TO MADISON CONCRETE PIPE SPECIFICATIONS

PRECAST REINFORCED CONCRETE CATCH BASIN IS MANUFACTURED TO MEET ASTM C-748 AND AASHTO M199

CATCH BASIN JOINT MATERIAL: CONSEAL CS-102 AND/OR CS-202 AS MANUFACTURED BY CONCRETE SEALANTS INC. WHICH MEETS OR EXCEEDS REQUIREMENTS OF FEDERAL SPECIFICATION SS-S-210 (210A), AASHTO

PIPE TO CATCH BASIN CONNECTORS: KOR-N-SAEL AS MANUFACTURED BY NPC INC., WHICH MEETS OR EXCEEDS REQUIREMENTS OF ASTM C-923 CONNECTION MUST BE WATERPROOF



STANDARD CATCH BASIN DETAIL

NOT TO SCALE

CORRE)(#<u>#</u>) **ENGINEERING**

6510 GRAND TETON PLAZA SUITE 314 MADISON, WI 53719 (608)828-1011

any purpose or project for which it is r intended. CORRE, Inc. shall intended. CORRE, Inc. shall be indemnified by the client and held harmless from all claims, damages, liabilities, isoses, and expenses, including attorneys' fees and costs, arising out of such misuse or reuse of the documents. In addition, unauthorized reproduction of these documents, in part or as a whole, is prohibited.

ō DING BUIL MADISON, WISCONSIN

POSED PROF

CORRE NO.: C0513-E-03 10-15-2015

DESIGNED BY: R POLKINGHORN DRAWN BY: BXJ CHECKED BY: RP

SCALE 1:5

DRAINAGE **DETAILS**

3 of 5

C2.1

