From:
 Scanlon, Amy

 To:
 Scanlon, Amy

Subject: FW: 4/27/15 Landmarks Commission

Date: Thursday, May 07, 2015 8:15:29 AM

From: Anne Schuelke [mailto:acschuelke.tregre@gmail.com]

Sent: Thursday, April 30, 2015 10:13 AM

To: Chris JordanXT

Cc: Scanlon, Amy; Adam Tregre; Rummel, Marsha **Subject:** Re: 4/27/15 Landmarks Commission

Hi Amy,

The following is a catalog for 3 inch siding that is of higher quality than other options we'd looked into in the past:

http://www.certainteed.com/resources/VS_RestClassic_Brochure_CTS448.pdf

There is also a product called "vinyl carpentry" that has accents and trim pieces that are more decorative:

http://www.certainteed.com/resources/CTS160.pdf

There is also a product called Restoration Millwork. It cuts, mills, shapes, and routes like lumber and can be painted with vinyl-safe paint: http://www.certainteed.com/resources/CTS373.pdf

Regarding the porch corners, Chris has some less-than-perfect options he can discuss.

On Tue, Apr 28, 2015 at 11:18 AM, Chris JordanXT < chris@jordanexteriors.com> wrote: Good Morning Amy

Anne has asked me to forward the pictures of the 3" siding for the front of the building and for the scallops.


Sincerely

Chris Jordan
Jordan Exteriors
608-215-6678
www.jordanexteriors.com

CertainTeed


Decorative Trim

Vinyl Carpentry®














Panorama® composite railing, white with steel straight balusters, antique bronze Restoration Millwork® Classic Column Wraps

Cedar Impressions® Perfection Mitered Cornerpost Vinyl Carpentry®
Cornice Molding and
Restoration Millwork
Rake Profile

Vinyl Carpentry® Lineals with Crown Molding Vinyl Carpentry® Traditional SuperCorner



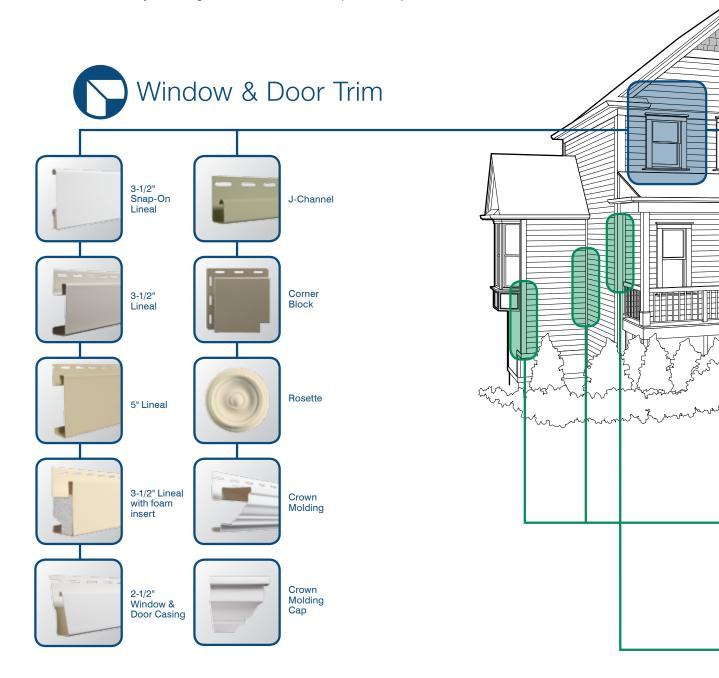
Add good taste to your home's exterior with finishing touches that create eye-popping, stop-and-stare curb appeal.

CertainTeed Vinyl Carpentry® Decorative Trim options, products and ideas make it easy. From unadorned to unbelievable,

simple to stunning, drab to distinctive, basic to incredibly beautiful, CertainTeed assures that with the endless style and color possibilities of decorative trim, your home will never be without a personality and style all its own.

CertainTeed has the most complete siding accessory line in the industry. Virtually every installation challenge imaginable can be addressed with CertainTeed's extensive assortment.

Using the proper accessories can make for an ease of installation, but that's not all. Choosing the proper accessories can guarantee optimum performance, design flexibility and aesthetic enhancement. For detailed installation information, please refer to the CertainTeed Vinyl Siding Installation Guide (CTS205).





Triple 5" Straight Edge Perfection Shingles



Double 7" Straight Edge Perfection Shingles



Double 7" Staggered Perfection Shingles



Double 7" Straight Edge Rough-Split Shakes



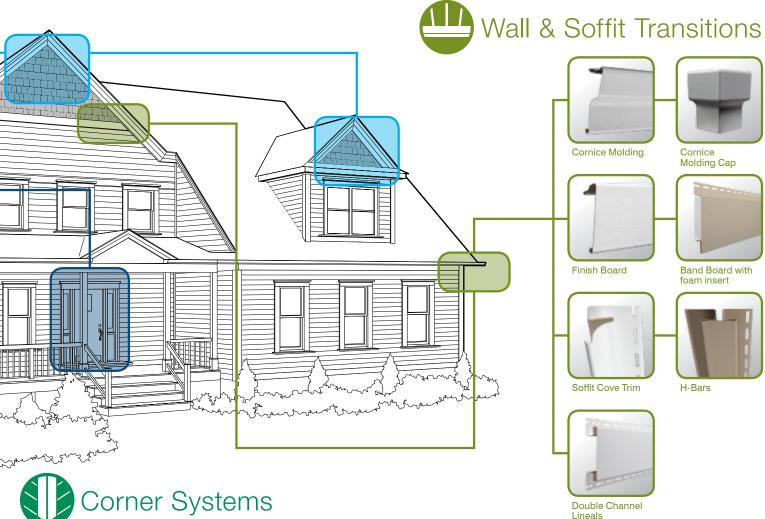
Staggered Edge Rough-Split Shakes



Double 6-1/4" Half-Round Shingles



Board & Batten







Cornerposts



Beaded SuperCorner with foam insert



Traditional SuperCorner with foam insert



Fluted SuperCorner with foam insert



3/4" Fluted Corner



Cedar Impressions T5", D7", D9 Mitered Cornerposts



Cedar Impressions D7" Straight Edge Perfection Mitered Inside Cornerpost



4-Piece Corner using corner starter, two lineals and a quarter-round insert



1-1/4" Cornerpost with foam insert



Inside Cornerposts



Bay Window Cornerpost



5" Corner Cap



Cedar Impressions S7" Mitered Bay Window Outside Cornerpost



Cedar Impressions S7' Mitered Bay Window Inside Cornerpost





Corner Block & Rosette

Crown Molding

J-Channels

Lineals

Snap-On Lineal



Corner Systems 14

4-Piece Corner Systems

Bay Window Cornerpost

Corner Cap

Inside Cornerposts

Insulated Cornerposts

Mitered Cornerposts

Outside Cornerposts

SuperCorners™

Accents.....

Board & Batten

Cedar Impressions®







Wall & Soffit Transitions....30

Band Board

Cornice Molding

Double Channel Lineals


Finish Board

H-Bars

Lineals

Soffit Cove Trim

CertainTeed has created a variety of user-friendly visualization tools to help you get a better idea of how well different colors and styles work together.










Window & Door Trim





CertainTeed window and door trim puts out the welcome mat to create a lasting first impression. Lineal trim adds a wider face profile that can help unify and accent a home's exterior, adding a design element that can be both subtle and distinctive. For even more personality and charm, add crown molding, with or without a corner block & rosette above the door or window. It's a look you'll appreciate every time you cross the threshold into your beautiful home.

Explore Your Options

From window and door casing to lineals, CertainTeed offers a complete selection of virtually maintenance-free Vinyl Carpentry® to define your home.


Fast facts:

found in early Greek

Greeks and Romans,



Simple 3/4" pocket J-channel surround.

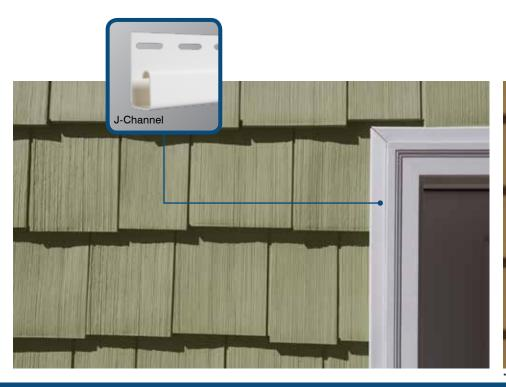


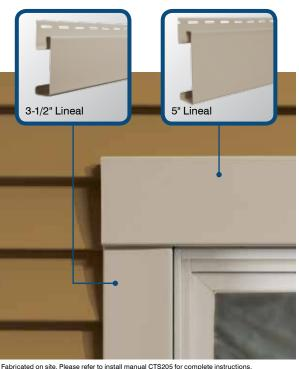
More Definition Crown molding and crown molding end caps with 3-1/2" lineal header and 3-1/2" lineal surrounds.



Enhancement Crown molding and crown molding end caps with 5" lineal header, 5" header end caps* and 3-1/2" lineal surrounds.

Classic





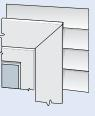
* Fabricated on site. Please refer to install manual CTS205 for complete instructions.



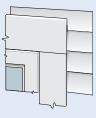
Using combinations of lineals or adding a corner block offers that little touch to add personality on any home.



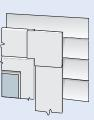
2-1/2" Window and door casing



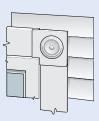
3-1/2" Lineal System



5" Lineal header, 3-1/2" vertical Lineal



3-1/2" Lineal System with corner block



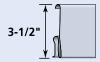
3-1/2" Lineal System with corner block and rosette



Select Your Products

3-1/2" Snap-On Lineal

Lineals snap onto 1" face J-Channel; eliminates nailing and rain tabs.



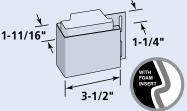
Product Code: 54709

Finish: Matte Length: 12' 6" Pieces/Ctn: 24 Lin Ft/Ctn: 300 Cartons/Pallet: 42 lbs/Ctn: ≤ 55 Colors Available:

CW

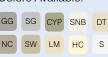
3-1/2" Lineal with foam insert

For use with CedarBoards™ siding and Cedar Impressions® D9 shakes, D7 Straight Edge Shakes and Northwoods.



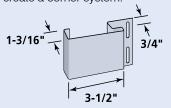
Product Code: 54707

Finish: Matte Length: 20' Pieces/Ctn: 10 Lin Ft/Ctn: 200 Cartons/Pallet: 23 lbs/Ctn: ≤ 63 Colors Available:




3-1/2" Lineal

For use with a new construction window and door starter around windows and doors as a casing. The 3/4" channel receives siding panels. Can also be used to create a corner system.



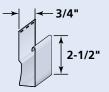
Product Code: 54706

Finish: Matte Lenath: 20' Pieces/Ctn: 10 Lin Ft/Ctn: 200 Cartons/Pallet: 30 lbs/Ctn: ≤ 51 Colors Available:



2-1/2" Window & Door Casing

A wide face J-channel with accentuates windows and doors. Designed to accommodate new construction window flanges and fit snugly against window and door frames.



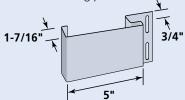
Product Code: 55813

Finish: Matte Length: 12' 6" Pieces/Ctn: 20 Lin Ft/Ctn: 250 Cartons/Pallet: 24 Ibs/Ctn: ≤ 52 Colors Available:

s cw


5" Lineal

Two lineals create a corner system when installed with a Corner Starter and a corner insert. Can also be used with a window starter strip as a window/ door casing. The 3/4" channel receives siding panels.



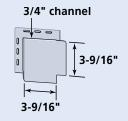
Product Code: 54712

Finish: Matte Lenath: 20' Pieces/Ctn: 10 Lin Ft/Ctn: 200 Cartons/Pallet: 15 lbs/Ctn: ≤ 64 Colors Available:



3-1/2" Corner Block Channel

Fits at window corners and receives 3-1/2" lineals.



Product Code: 55802

Finish: Matte Pieces/Ctn: 20 Cartons/Pallet: 60 lbs/Ctn: ≤ 4 Colors Available:

SNB DT NC

S

Rosette

Snaps onto corner block for decorative window treatment.



Product Code: 55803

Finish: Matte Pieces/Ctn: 20 Cartons/Pallet: 60 lbs/Ctn: ≤ 1 Colors Available:



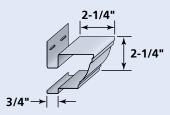






Crown Molding

Used in conjunction with 5" or 3-1/2" lineals and 3/4" J-channel to create a custom molded window or door header.



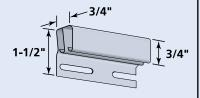
Product Code: 55804

Finish: Matte Length: 10' Pieces/Ctn: 10 Lin Ft/Ctn: 100 Cartons/Pallet: 12 lbs/Ctn: ≤ 35 Colors Available:

CW


Dual Undersill Trim

Secures trimmed siding panels under windows and eaves regardless of the profile or where in the panel face the panel has been trimmed.



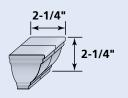
Product Code: 56916

Finish: Matte Length: 12' 6" Pieces/Ctn: 12 Lin Ft/Ctn: 150 Cartons/Pallet: 84 lbs/Ctn: ≤ 22 Colors Available:



Crown Molding Cap

Seals the ends of a crown molding length.



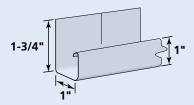
Product Code: 55805

Finish: Matte Pairs/Ctn: 10 Cartons/Pallet: 60 $lbs/Ctn: \leq 2$ Colors Available:

CW

3/4" Flexible J-Channel

Specialized 3/4" siding receiving trim; particularly useful around curved windows and ventilation treatments.



Product Code: 50309

Finish: Matte Length: 12' 6" Channel: 3/4" Pieces/Ctn: 10 Lin Ft/Ctn: 125 Cartons/Pallet: 50 lbs/Ctn: ≤ 20 Colors Available:

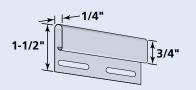






Undersill Trim

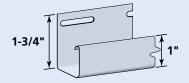
Helps secure trimmed siding panels under windows and eaves. 1/4" (56904), 3/8" for Cedar Impressions (56917).



Finish: Matte Length: 12' 6" Colors Available: see page 36

J-Channel


Universal siding and soffit receiving channel for use around utility openings, under eaves, etc. Available in 3/8" (50306), 1/2" (50305), 5/8" (50310), 3/4" (50303), 1" (50302) and 1-1/4" (50301) widths.



Finish: Matte Length: 12' 6" Pieces/Ctn: 40-48 (depending on size) Colors Available: see page 36

13







Corner Systems





Take your home from ordinary to extraordinary. Don't settle for traditional narrow corner trim with no depth. Go for something distinctive and beautifully unique. Blend traditional lap siding seamlessly around every bend with Vinyl Carpentry® Corner Systems or Cedar Impressions® Shakes and Shingles with inside and outside mitered corners. Use a 4-piece corner system to add a contrasting or coordinating color. Create elegance with an edge by adding corner systems and treatments that frame your home with distinction.

Explore Your Options

Fast fact:

The average home has 88 linear feet of corner posts.

From outside corners to inside corners, from subtle to bold, CertainTeed provides the options to define the corners of any house.



SimpleTraditional Cornerpost with matching siding color for less definition.





More Definition


Traditional SuperCorner™ with foam insert creates more definition with a wide 6" face.

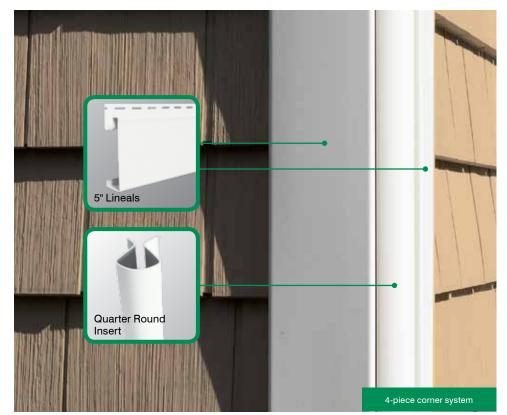


Classic Enhancement
4-piece corner in colonial white.
Quarter round insert allows you to add contrasting color.










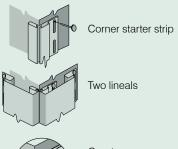
Starter strips are required to build 4 piece corners and federal corners.

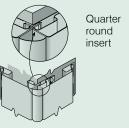


Starter strips are required to build 4 piece corners and federal corners.

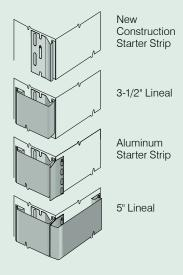
In addition to the traditional one-piece corners, lineals can be combined to create inside and outside corners.

4-Piece Corner System

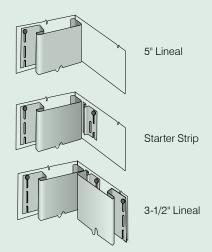




Federal Corner



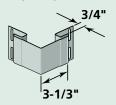
Inside Federal Corner



Select Your Products

Cornerpost

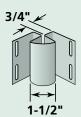
Standard corner receives siding panels. Available with 3/4" receiving channels (51401 / 51402 / 51458 / 51404) and 1" receiving channel with 3-1/2" flat face (51409).



Colors Available: see page 36

Inside Cornerpost

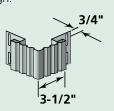
Used where siding meets inside corners; provides a finished look. 3/4" channel (51436), 1-1/4" channel (51446).



Finish: Matte Length: 10' Colors Available: see page 36

Fluted Corner

Standard corner with fluted design.



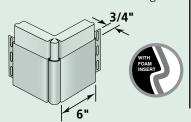
Product Code: 51423

Finish: Matte
Length: 10'
Face: 3-1/2"
Pieces/Ctn: 10
Lin Ft/Ctn: 100
Cartons/Pallet: 12
lbs/Ctn: ≤ 48
Colors Available:

CW

Beaded SuperCorner™ with foam insert

Wide decorative beaded corner treatment with foam backing.



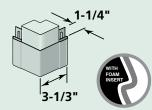
Product Code: 51416

Finish: Matte
Length: 20¹
Pieces/Ctn: 6
Lin Ft/Ctn: 120
Cartons/Pallet: 8
lbs/Ctn: ≤ 95
Colors Available:

CW

1-1/4" Cornerpost – 10' Woodgrain with foam insert


For use with CedarBoards™ siding and Cedar Impressions® D9 shakes, D7 Straight Edge Shakes and Northwoods.



Product Code: 51412

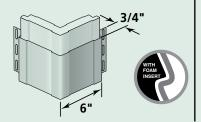
Finish: Woodgrain

Length: 10¹
Face: 3-1/3"
Pieces/Ctn: 10
Lin Ft/Ctn: 100
Cartons/Pallet: 12
lbs/Ctn: ≤ 42
Colors Available:



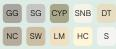
Traditional SuperCorner™ with foam insert

Wide decorative traditional corner treatment with a foam backing.



Product Code: 51420

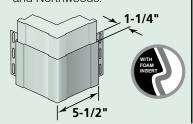
Finish: Matte Length: 20' Pieces/Ctn: 6 Lin Ft/Ctn: 120 Cartons/Pallet: 9 Ibs/Ctn: ≤ 77 Colors Available:



CW

1-1/4" Traditional SuperCorner™ with foam insert

Can be used with CedarBoards siding and Cedar Impressions D9 Shakes, D7 Straight Edge Shakes and Northwoods.



Product Code: 51447

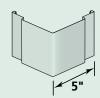
Finish: Matte
Length: 20¹
Pieces/Ctn: 6
Lin Ft/Ctn: 120
Cartons/Pallet: 8
Ibs/Ctn: ≤ 80
Colors Available:

aG	SG	CYP	SNB	DT
VC	SW	LM	НС	S

CW

5" Corner Cap

Decorative Corner Cap that fastens to J-Channel



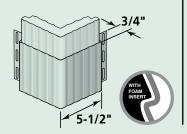
Product Code: 51440

Finish: Matte
Length: 10¹
Pieces/Ctn: 5
Lin Ft/Ctn: 50
Cartons/Pallet: 20
lbs/Ctn: ≤ 24
Colors Available:

G	SNB	DT	NC	
М	HC	CW		

Fluted SuperCorner™ with foam insert

Fluted corner with foam backing.



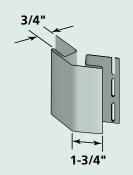
Product Code: 51424

Finish: Matte Length: 20' Pieces/Ctn: 6 Lin Ft/Ctn: 120 Cartons/Pallet: 10 lbs/Ctn: ≤ 81 Colors Available:

S CW


Bay Window Cornerpost

Adapts to odd angles of bay windows.



Finish: Matte Length: 10' Face: 1-3/4" Pieces/Ctn: 10 Lin Ft/Ctn: 100 Cartons/Pallet: 21 lbs/Ctn: ≤ 32 Colors Available:

Product Code: 51445



Quarter Round Insert

Installed with a universal corner starter and lineals as a decorative corner treatment for use with a 4-piece corner system.



Product Code: 51438

Finish: Matte Length: 20' Pieces/Ctn: 10 Lin Ft/Ctn: 200 Cartons/Pallet: 48 lbs/Ctn: ≤ 30 Colors Available:







Explore Your Cedar Impressions® Options

S7" Mitered Bay Window Outside Cornerpost

CertainTeed provides Vinyl Carpentry® corners, or specially designed Mitered Inside and Mitered Outside cornerposts for Cedar Impressions siding.





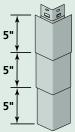




Select Your Cedar Impressions® Products

T5" Straight Edge Perfection Mitered Cornerpost

For use with Cedar Impressions T5" Straight Edge Perfection Shingles



Product Code: 51430

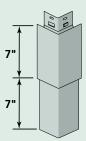
Finish: Cedar Grain Length: 15" Pieces/Ctn: 20 Lin Ft/Ctn: 25 Cartons/Pallet: 24 Ibs/Ctn: ≤ 15

Colors Available:

_				
МС	HS	SDE	GG	SG
SEA	CYP	НВ	SNB	DT
NC	SW	LM	BS	SP
HC	AY	S	CW	
	,		0	


D7" Staggered Perfection Mitered Cornerpost

For use with Cedar Impressions D7" Staggered Perfection Shingles



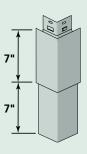
Product Code: 51451

Finish: Cedar Grain Length: 14" Pieces/Ctn: 20 Lin Ft/Ctn: 23' 3" Cartons/Pallet: 32 lbs/Ctn: ≤ 14 Colors Available:




D7" Straight Edge Perfection Mitered Cornerpost

For use with Cedar Impressions D7" Straight Edge Perfection Shingles



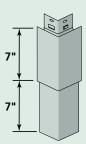
Product Code: 51448

Finish: Cedar Grain Length: 14" Pieces/Ctn: 20 Lin Ft/Ctn: 23' 3" Cartons/Pallet: 32 lbs/Ctn: ≤ 14 Colors Available:




D7" Straight Edge Rough-Split Mitered Cornerpost

For use with Cedar Impressions D7" Straight Edge Rough-Split Shakes



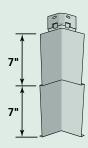
Product Code: 51450

Finish: Cedar Shake Length: 14" Pieces/Ctn: 20 Lin Ft/Ctn: 23' 4" Cartons/Pallet: 24 lbs/Ctn: ≤ 17 Colors Available:




D7" Straight Edge Perfection Mitered Inside Cornerpost

For use with Cedar Impressions D7" Straight Edge Perfection Shingles



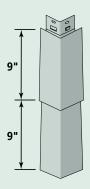
Product Code: 51453

Finish: Cedar Grain Length: 14" Pieces/Ctn: 20 Lin Ft/Ctn: 23' 3" Cartons/Pallet: 32 lbs/Ctn: ≤ 10




D9" Staggered Rough-Split Mitered Cornerpost

For use with Cedar Impressions D9" Staggered Rough-Split Shakes



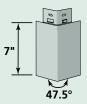
Product Code: 51432

Finish: Cedar Shake Length: 18-1/2" Pieces/Ctn: 20 Lin Ft/Ctn: 31 Cartons/Pallet: 18 lbs/Ctn: ≤ 21 Colors Available:



S7" Mitered Bay Window Outside Cornerpost

For use with Cedar Impressions D7" Straight Edge Perfection Shingle angles of bay windows



Product Code: 51454


Finish: Cedar Grain

Length: 7" Pieces/Ctn: 20

Lin Ft/Ctn: 11' 8"

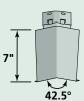
Cartons/Pallet: 75

lbs/Ctn: ≤ 6Colors Available:



S7" Mitered Bay Window Inside Cornerpost

For use with Cedar Impressions D7" Straight Edge Perfection Shingle angles of bay windows



Product Code: 51455

Finish: Cedar Grain

Length: 7"


Pieces/Ctn: 20

Lin Ft/Ctn: 11' 8"

Cartons/Pallet: 75

lbs/Ctn: \leq 5

Colors Available:















When it comes to adding a personal touch to your home's exterior, accents bring out the best in any style of house. Grab attention with subtle or exciting color combinations. Add charm with Board & Batten. Or create a custom-crafted wood look with beautifully textured, Cedar Impressions® shingles and shakes. CertainTeed makes it easy to create a masterpiece you'll enjoy for years to come.

Explore Your Options

CertainTeed's complete selection of exterior product options is tailor-made to take advantage of the exciting mix-and-match trend: combining various materials, textures, styles and colors to create truly unique exterior designs.

With multiple profiles of Cedar Impressions®, Board & Batten and Vertical Siding to choose from, the possible ways to accent your home are endless.

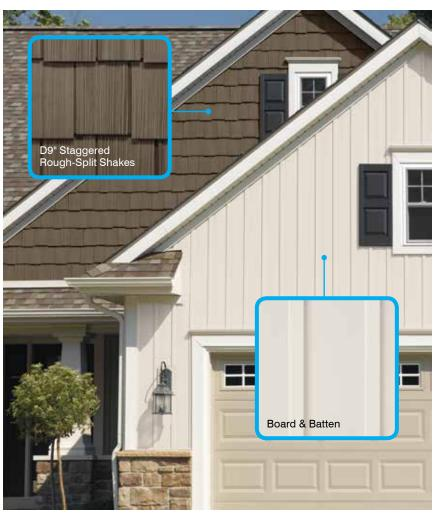
Fast fact:

Are shingles and shakes the same thing?

Usually, a shingle is sawn on both sides and is thinner at the butt than a shake. A shake is typically split on one or both sides. Shakes are generally thicker with more aggressive, rougher texture that is far less precise than that of a shingle.








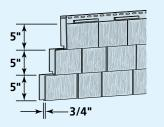






Select Your Products


Cedar Impressions® Triple 5" Straight Edge **Perfection Shingles**



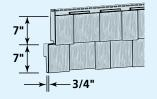
Product Code: 30130

Finish: Cedar Grain Length: 60" Thickness: .100" Exposure: 15" Projection: 3/4" Panels/Ctn: 8

Squares/Ctn: .50 Cartons/Pallet: 20 lbs/Ctn: ≤ 43 Colors Available:



Cedar Impressions® Double 7" Staggered Perfection Shingles




Product Code: 30143

Finish: Cedar Grain Length: 48"

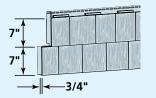
Thickness: .100" Exposure: 14" Projection: 3/4"

Panels/Ctn: 11 Squares/Ctn: .50 Cartons/Pallet: 16

lbs/Ctn: ≤ 44 Colors Available:



Cedar Impressions® Double 7" Straight Edge **Perfection Shingles**



Product Code: 30138


Finish: Cedar Grain

Length: 48" Thickness: .100"

Exposure: 14" Projection: 3/4" Panels/Ctn: 11

Squares/Ctn: .50 Cartons/Pallet: 16

 $lbs/Ctn: \leq 42$ Colors Available:



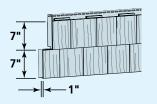
NC

SW НС

BS

LM

Cedar Impressions® Double 7" Straight Edge **Rough-Split Shakes**




Product Code: 30141

Finish: Cedar Shake

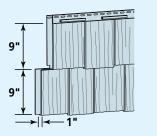
Length: 57" Thickness: .125" Exposure: 14" Projection: 1"

Panels/Ctn: 9 Squares/Ctn: .50 Cartons/Pallet: 16 $lbs/Ctn: \leq 47$ Colors Available:



S

Cedar Impressions® Double 9" Staggered Rough-Split Shakes'



Product Code: 30136

Finish: Cedar Shake

Length: 57" Thickness: .125"

Exposure: 18" Projection: 1"

Panels/Ctn: 7 Squares/Ctn: .50

Cartons/Pallet: 16

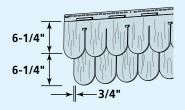
lbs/Ctn: ≤ 50 Colors Available:



HB SNB DT SW LM

AY S CW

Cedar Impressions® Double 6-1/4" Half-Round Shingles



Product Code: 30128

Finish: Cedar Grain

Length: 32"

Thickness: .100" Exposure: 12-1/2" Projection: 3/4" Panels/Ctn: 12

Squares/Ctn: .333 Cartons/Pallet: 16

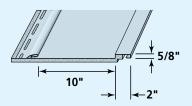
lbs/Ctn: \leq 27 Colors Available:



HB SNB GT DT LM

CW SP S

Single 12" Insulated Vertical Board & Batten - 10'



Product Code: 58153

Finish: Rough Cedar

Lenath: 10' Thickness: .052" Exposure: 12"

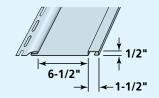
Projection: 1- 1/4" complete assembly

Panels/Ctn: 10 Squares/Ctn: 1 Cartons/Pallet: 9 lbs/Ctn: ≤ 59



S НС

Single 8" Vertical Board & Batten - 10'



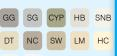
Product Code: 34138

Finish: Rough Cedar


Length: 10' Thickness: .048" Exposure: 8" Projection: 1/2"

Panels/Ctn: 15 Squares/Ctn: 1

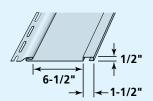
Cartons/Pallet: 24 lbs/Ctn: ≤ 55 Colors Available:



CW



Single 8" Vertical Board & Batten - 12' 6"




Product Code: 34137

Finish: Rough Cedar

Length: 12' 6" Thickness: .048" Exposure: 8" Projection: 1/2" Panels/Ctn: 12

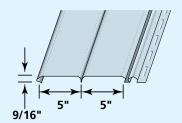
Squares/Ctn: 1 Cartons/Pallet: 28

lbs/Ctn: \leq 57 Colors Available:



S CW

Chamfer Board™ Double 5" Solid Vertical



Code: 32100

Finish: Brushed Length: 12' Thickness: .044"

Exposure: 10" Projection: 9/16" Panels/Ctn: 20 Squares/Ctn: 2 Cartons/Pallet: 14


 $lbs/Ctn: \leq 77$ Colors Available:



LM HC CW







Wall & Soffit Transitions



Attractive transitions between styles, architectural elements and colors are the best way to ensure a uniform design on any home.

CertainTeed offers a wide variety of wall and soffit transition options for you to create beautiful transitions, while providing protection from damaging moisture.

Explore Your Options

Trim provides a beautiful transition between two styles of siding. On long expanses of board & batten or soffit, a trim piece offers a way to add a signature outline or focal point. Also, consider a trim piece to transition from the wall up to the soffit.


Fast fact:

Band [Belly] Board

Typically 5"– 6" reveal, can be used as a starter course for siding, a frieze board, a bold line separating levels of a house, or a transition piece in installations where siding alternates between horizontal, vertical and/or specialty profiles.

(Source: Vinyl Siding Institute)







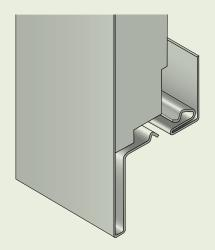




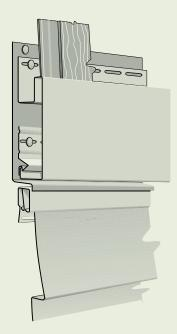




Create a transition using a band board with foam insert, or create your transition using a wide-faced lineal.



A **band board** makes an excellent wall transition.

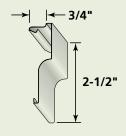


Lineals can transition lap siding to Cedar Impressions.

Select Your Products


Cornice Molding

Held in place by the Deluxe F-Channel or L-Receiver, this accessory hides the installation of the topmost siding panels.



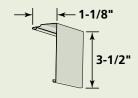
Product Code: 55817

Finish: Matte Length: 12' 6" Pieces/Ctn: 10 Lin Ft/Ctn: 125 Cartons/Pallet: 64 lbs/Ctn: ≤ 16 Colors Available:




Finish Board

A 3-1/2" top molding piece with a 1-1/4" projection designed for use with CedarBoards Insulated Siding.



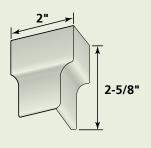
Product Code: 55815

Finish: Rough Cedar Length: 12' 6" Pieces/Ctn: 10 Lin Ft/Ctn: 125 Cartons/Pallet: 49 lbs/Ctn: ≤ 19 Colors Available:




Cornice Molding Cornerpost Cap

Used to cap Cornice Molding over Mitered Cornerposts.



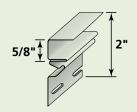
Product Code: 55808

Finish: Matte
Pieces/Ctn: 20
Cartons/Pallet: 120
lbs/Ctn: ≤ 1
Colors Available:



Deluxe F-Channel

Installed under eaves to hold Cornice Molding in place. Also receives soffit panels.



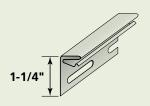
Product Code: 52503

Finish: Matte Length: 12' 6" Channel: 5/8" Pieces/Ctn: 24 Lin Ft/Ctn: 300 Cartons/Pallet: 32 lbs/Ctn: ≤ 39 Colors Available:



Cornice Receiver

Installed under the eaves to hold the Cornice Molding. Also receives Band Board and Finish Board.

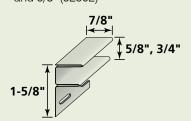


Product Code: 55812

Finish: Matte Length: 12' 6" Pieces/Ctn: 24 Lin Ft/Ctn: 300 Cartons/Pallet: 35 lbs/Ctn: ≤ 28 No Color

F-Channel

Receives soffit panels and helps hold 8" vinyl fascia in place. Available in 3/4" (52506) and 5/8" (52502)



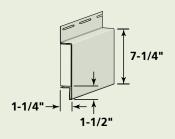
Finish: Matte Length: 12' 6" Pieces/Ctn: 24 Lin Ft/Ctn: 300 Cartons/Pallet: 35 Colors Available: see page 36



Band Board with foam insert

A 7-1/4" wide insulated lineal that serves as a transition piece between two different styles of siding or other construction materials.

Note: Use the dual-undersill trim (56916) to accommodate the lap siding below.



Product Code: 55814

Finish: Rough Cedar Length: 16' 8" Pieces/Ctn: 5 Lin Ft/Ctn: 82' 5" Cartons/Pallet: 16 lbs/Ctn: ≤ 33 Colors Available:



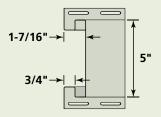




HC CW

5" Double Channel Lineal

Exposure matches 5" window and door surround lineals.



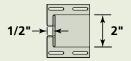
Product Code: 54714

Finish: Matte Length: 18' Pieces/Ctn: 10 Lin Ft/Ctn: 180 Cartons/Pallet: 15 lbs/Ctn: ≤ 66 Colors Available:

CW

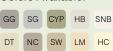
1/2" H-Bar

Joins soffit panels. Particularly useful on porch ceilings and hip roof applications.



Product Code: 52504

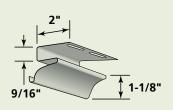
Finish: Matte Length: 12' 6" Channel: 1/2" Pieces/Ctn: 10 Lin Ft/Ctn: 125 Cartons/Pallet: 39 lbs/Ctn: ≤ 29 Colors Available:



S CW

Soffit Cove Trim

A decorative soffit receiver.



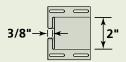
Product Code: 52501

Finish: Matte Length: 12' 6" Channel: 1/2" Pieces/Ctn: 24 Lin Ft/Ctn: 300 Cartons/Pallet: 24 lbs/Ctn: ≤ 49 Colors Available:

CW S

3/8" H-Bar

Joins soffit panels. Particularly useful on porch ceilings and hip roof applications.

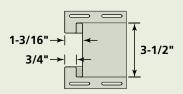


Product Code: 52505

Finish: Matte Length: 12' 6" Channel: 3/8" Pieces/Ctn: 10 Lin Ft/Ctn: 125 Cartons/Pallet: 53 lbs/Ctn: ≤ 28 Colors Available:

3-1/2" Double Channel Lineal

Exposure matches 3-1/2" window and door surround lineals.



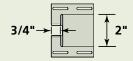
Product Code: 54713

Finish: Matte Length: 18' Pieces/Ctn: 10 Lin Ft/Ctn: 180 Cartons/Pallet: 30 Ibs/Ctn: ≤ 55 Colors Available:

S CW

3/4" H-Bar

Joins soffit panels. Particularly useful on porch ceilings and hip roof applications.



Product Code: 52507

Finish: Matte Length: 12' 6" Channel: 3/4" Pieces/Ctn: 10 Lin Ft/Ctn: 125 Cartons/Pallet: 42 lbs/Ctn: \leq 32 Colors Available:

SNB







CW

Select Your Color

0010		L				<u> </u>			_		J	1																																			
	(AB) Arbor Blend	(ART) Arctic Blend	(WB) Weathered Blend	(FB) Frontier Blend	(CB) Canyon Blend	(MB) Meadow Blend	(Ce) Glocior Blond	(AR) Autumn Red	201 Times (1.1.4)	(1C) Ierra Cotta	(MC) Mountain Cedar	(SB) Sable Brown	(HS) Hearthstone	(SDE) Suede	(SPR) Spruce	(F) Forest	(IG) Ivy Green	(PB) Pacific Blue	(FS) Flagstone	(CG) Charcoal Gray	(CAS) Castle Stone	(GG) Granite Gray	(SG) Sterling Gray	(BB) Bermuda Blue	(OB) Oxford Blue	(SEA) Seagrass	(CYP) Cypress	(G1) Green lea	(LIN) Linen	(WS) Warm Sand	(HB) Herringbone	(SNB) Sandstone Beige	(DT) Desert Tan	(NC) Natural Clay	(SW) Savannah Wicker	(LM) Light Maple	(BS) Buckskin	(SP) Sandpiper	(HC) Heritage Cream	(AY) Autumn Yellow	(S) Snow	(CW) Colonial White	(GRY) Grav	(BEI) Beige	(CLY) Clay	(WHT) White	Musket Brown
Window & Door	r Ti	im																																													
3-1/2" Snap-On Lineal					Т	1	Т	П	Т	Т	Т	П													П	Т	Т		П	Τ					П	П					•	•		Т	Т		
3-1/2" Lineal				+	+	+	$^{+}$		$^{+}$	+	+	\dashv	\dashv			_	•	•	H		\dashv	•	•	\dashv	٠,	•	•	$^{+}$	+		•	•	•	•	•	•	7	\dashv	•	Н	•	_	+	╁	+	┢	Н
5" Lineal					t	+	t	+	t	†	$^{+}$	$^{+}$												1	\dashv	+	1	+	+		•	•	\rightarrow	\rightarrow	•					Г	•	-	+	+			П
3-1/2" Lineal					\dagger	T	t		t	†	\top	\forall	\dashv					H			\dashv	•	•	\dashv	T	\top	•	+	\top			•		_	•	•	7	7	•	Г	•	•	†	\dagger		H	Г
with foam insert				_	4	\bot	+	_	+	4	4	4	\dashv					_				_		_	4	\perp	1	4	\perp	_					_	4	4	_		\vdash	L	Ľ	1	1	_	L	\vdash
2-1/2" Window & Door Casing																																									•	•	•				
3-1/2" Corner					t	\top	t	\top	t	\dagger	†	1											\dashv	1	\top	\forall	T	T				•	•	•	1	1	1			Г	•		,	t			Г
Block Channel					\perp	\bot	\downarrow	\perp	+	4	4	4	_										_	4	\dashv	4	4	4	\perp	_		Ш			4	4	4			\vdash		╄	\perp	+			\vdash
Rosette					\bot	+	+		+	4	4	4	_					_					_	_	4	4	4	_	\perp	-		•	•	•	_	4	4	_	_	\vdash	•	+	+	_	-	_	\vdash
Crown Molding		H	4	+	+	+	+	+	+	+	+	\dashv	_						H		\Box		\dashv	\dashv	+	+	+	+	+	+		Н	\sqcup	_	-	+	\dashv	4	_		•	+	+	+	-		\vdash
Crown Molding Cap			_				1	-	1	\downarrow	+	\downarrow		_	_	_	_	-			Н					\downarrow	\perp	+	1	1-	-					+				_	•	+	+	+	+	H	\vdash
1/4" Undersill Trim	*	*	*	* *	* *	₹ 🖈	1	•	+	\rightarrow	-	-	•	•	•	•	•	•	•	•	Н	•	•	•	-	\rightarrow	-	• (• •	•	•	•	-	-	\rightarrow	\rightarrow	-	\rightarrow	•	•	•	L	+	+	+	\vdash	\vdash
3/8" CI Undersill Trim				_	+	+	+	+	+	7	•	•	•	•	•	•	•	•	•	•		•	•	•		•	<u> </u>	•	+		•	•	•	•	•	-	•	•	•	•	•	╀	+	+		-	\vdash
3/4" Flexible J-Channel															L	L								[L	Ĺ		•	•	•	•	L
Dual Undersill Trim														•								•	•	•	•	•	•	•	• •	•	•	•	•	•	•	•	•	•	•	•	•	•	•				
3/8" J-Channel																							•									•	•	•	•				•		•	•	•				
1/2" J-Channel								•	•	•	•	•	•	•	•	•	•	•	•	•	•	•	•	•	•	•	•	•	•	•	•	•	•	•	•	•	•	•	•	•	•	•	•				•
3/4" J-Channel	*	*	*	* *	*	₹ 🖈	4	k •	•	•	•	•	•	•	•	•	•	•	•	•	•	•	•	•	•	•	• •	•	•	•	•	•	•	•	•	•	•	•	•	•	•	•	,				
1" J-Channel								•	-	_	_	\rightarrow	•	•	•	•	•	•	•	•		•	•		\rightarrow	\rightarrow	•				•	•	\rightarrow	\rightarrow	_	\rightarrow	\rightarrow	\rightarrow	•	•	•	•	· _				
1-1/4" J-Channel				* *	t			•	•	•	• (•	•	•	•	•	•	•	•	•		•	•		•	•	•				•	•	•	•	•	•	•	•	•	•	•	•	<u> </u>				
Corner System	٠.																																														
	9																																														
		•	•	• •						•	• (•	•	•	•	•	•	•	•	•	•	•	•	•	•	•	•	•			•	•	•	•	•	•	•	•	•	•	•	T		Т	Т	П	
3/4" Cornerpost 10'		•	•	• •	•	•	•	• •	•	•	• (•	•	•	•	•	•	•	•	•	•	•	•	\rightarrow	•	•	•	•	• •	+	•	•	•	•	•	•	•	_	•	•	•	-	_				
3/4" Cornerpost 10' 3/4" Cornerpost 12'		•	•	• •	•	• •		• •		•	• (•	•	•	•	•	•	•	•	•	•	•	_	\rightarrow	•		• (• (-	+		•	•	•	•	•			\rightarrow	•	┡	•	•				
3/4" Cornerpost 10'	•	•	•	• •		• •		•		•	• (•	•	•	•	•	•	•	•	•	•	•	•		•	•	•	• (•	•	•	•	\dashv	•	•	•			•	•	•	•)				
3/4" Cornerpost 10' 3/4" Cornerpost 12' 3/4" Cornerpost 20' 3/4" Cornerpost matter finish (51404)	•	•	•	• •																	•	•	•		•	•	•	• (-	•	•	•	•	•	•	•	•		•		•	•)				
3/4" Cornerpost 10' 3/4" Cornerpost 12' 3/4" Cornerpost 20' 3/4" Cornerpost matte finish (51404) 1" Cornerpost	•	•	•	• •		•							•	•	•	•	•	•	•	•	•	•	•		•	•	•	• (•	•	•	•	•	•	•	•	•		•	•	•	•)				
3/4" Cornerpost 10' 3/4" Cornerpost 12' 3/4" Cornerpost 20' 3/4" Cornerpost matte finish (51404) 1" Cornerpost Fluted Cornerpost	•	•	•					•		•	• (•	•	•	•	•	•	•	•	•	•	•	•		•	•	•	• •	•	•	•	•	•	•	•	•	•	•	•	•	•	•)				
3/4" Cornerpost 10' 3/4" Cornerpost 12' 3/4" Cornerpost 20' 3/4" Cornerpost matte finish (51404) 1" Cornerpost Fluted Cornerpost 1-1/4" Cornerpost	•			• •	•			•		•	• (•	•				•	•	•		•	•	•		•	•	•			•	•	•	•	•	•	•	•	•	•	•	•	•)				
3/4" Cornerpost 10' 3/4" Cornerpost 12' 3/4" Cornerpost 20' 3/4" Cornerpost matter finish (51404) 1" Cornerpost Fluted Cornerpost 1-1/4" Cornerpost 3/4" Inside Cornerpost	•			• •	•			•		•	• (•	•	•	•	•	•	•	•	•	•	•	•		•	•	•		•	•	•	•	•	•	•	•	•	•	•	•	•	•)				
3/4" Cornerpost 10' 3/4" Cornerpost 12' 3/4" Cornerpost 20' 3/4" Cornerpost matte finish (51404) 1" Cornerpost Fluted Cornerpost 1-1/4" Cornerpost	•		*	• •) k *			•			• (•	•	•	•	•	•	•	•	•	•	•	•	•	•	•	•			•	•	•	•	•	•	•	•	•	•	•	•	•					
3/4" Cornerpost 10' 3/4" Cornerpost 12' 3/4" Cornerpost 20' 3/4" Cornerpost antte finish (51404) 1" Cornerpost Fluted Cornerpost 1-1/4" Cornerpost 3/4" Inside Cornerpost	•		*	• •) k *			•			• (•	•	•	•	•	•	•	•	•	•	•	•	•	•	•	•			•	•	•	•	•	•	•	•	•	•	•	•	•					
3/4" Cornerpost 10' 3/4" Cornerpost 12' 3/4" Cornerpost 20' 3/4" Cornerpost matte finish (51404) 1" Cornerpost Fluted Cornerpost 1-1/4" Cornerpost 3/4" Inside Cornerpost 1-1/4" Inside Cornerpost Beaded SuperCorner	•		*	• •) k *			•			• (•	•	•	•	•	•	•	•	•	•	•	•	•	•	•	•			•	•	•	•	•	•	•	•	•	•	•	•	•					
3/4" Cornerpost 10' 3/4" Cornerpost 12' 3/4" Cornerpost 20' 3/4" Cornerpost matte finish (51404) 1" Cornerpost Fluted Cornerpost 1-1/4" Cornerpost 3/4" Inside Cornerpost 1-1/4" Inside Cornerpost Beaded SuperCorner Traditional SuperCorner	•		*	• •) k *			•			• (•	•	•	•	•	•	•	•	•	•	•	•	•	•	•	•			•	•	•	•	•	•	•	•	•	•	•	•	•					
3/4" Cornerpost 10' 3/4" Cornerpost 12' 3/4" Cornerpost 20' 3/4" Cornerpost matte finish (51404) 1" Cornerpost Fluted Cornerpost 1-1/4" Cornerpost 3/4" Inside Cornerpost 1-1/4" Inside Cornerpost Beaded SuperCorner	•		*	• •) k *			•			• (•	•	•	•	•	•	•	•	•	•	•	•	•	•	•	•			•	•	•	•	•	•	•	•	•	•	•	•	•					
3/4" Cornerpost 10' 3/4" Cornerpost 12' 3/4" Cornerpost 20' 3/4" Cornerpost matter finish (51404) 1" Cornerpost 1-1/4" Cornerpost 1-1/4" Inside Cornerpost 1-1/4" Inside Cornerpost Beaded SuperCorner Traditional SuperCorner	•		*	• •) k *			•			• (•	•	•	•	•	•	•	•	•	•	•	•	•	•	•	•			•	•	•	•	•	•	•	•	•	•	•	•	•					
3/4" Cornerpost 10' 3/4" Cornerpost 12' 3/4" Cornerpost 20' 3/4" Cornerpost anttefinish (51404) 1" Cornerpost Fluted Cornerpost 1-1/4" Cornerpost 1-1/4" Inside Cornerpost Beaded SuperCorner Traditional SuperCorner	•		*	• •) k *			•			• (•	•	•	•	•	•	•	•	•	•	•	•	•	•	•	•			•	•	•	•	•	•	•	•	•	•	•	•						
3/4" Cornerpost 10' 3/4" Cornerpost 12' 3/4" Cornerpost 20' 3/4" Cornerpost auther (51404) 1" Cornerpost Fluted Cornerpost 1-1/4" Cornerpost 1-1/4" Inside Cornerpost Inside Corner	•		*	• •) k *			•			• (•	•	•	•	•	•	•	•	•	•	•	•	•	•	•	•			•	•	•	•	•	•	•	•	•	•	•	•						
3/4" Cornerpost 10' 3/4" Cornerpost 12' 3/4" Cornerpost 20' 3/4" Cornerpost autefinish (51404) 1" Cornerpost 1-1/4" Cornerpost 1-1/4" Inside Cornerpost Beaded SuperCorner Traditional SuperCorner 1-1/4" Traditional SuperCorner Fluted SuperCorner Quarter Round Insert 5" Corner Cap Bay Window	•		*	• •) k *			•				•	•	•	•	•	•	•	•	•	•	•	•	•	•	•		•			•	•	•	•	•		•	•	•	•	•						
3/4" Cornerpost 10' 3/4" Cornerpost 12' 3/4" Cornerpost 20' 3/4" Cornerpost anttefinish (51404) 1" Cornerpost 1-1/4" Cornerpost 1-1/4" Inside Cornerpost Beaded SuperCorner Traditional SuperCorner 1-1/4" Traditional SuperCorner Fluted SuperCorner Quarter Round Insert 5" Corner Cap Bay Window Cornerpost	•		*	• •) k *			•				•	•	•	•	•	•	•	•	•	•	•	•	•	•	•		•			•	•	•	•	•		•	•	•	•	•						
3/4" Cornerpost 10' 3/4" Cornerpost 12' 3/4" Cornerpost 20' 3/4" Cornerpost 20' 3/4" Cornerpost matter finish (51404) 1" Cornerpost 1-1/4" Cornerpost 3/4" Inside Cornerpost 1-1/4" Traditional SuperCorner 1-1/4" Traditional SuperCorner Fluted SuperCorner Quarter Round Insert 5" Corner Cap Bay Window Cornerpost 15" Straight Edge Perfection Cornerposs	*		*	• •) k *			•				•	•	•	•	•	•	•	•	•	•	•	•	•	•	•		•			•	•	•	•	•		•	•	•	•	•						
3/4" Cornerpost 10' 3/4" Cornerpost 12' 3/4" Cornerpost 20' 3/4" Cornerpost antefinish (51404) 1" Cornerpost 1-1/4" Cornerpost 1-1/4" Inside Cornerpost Beaded SuperCorner 1-1/4" Traditional SuperCorner 1-1/4" Traditional SuperCorner Guarter Round Insert 5" Corner Cap Bay Window Cornerpost 15" Straight Edge Perfection Cornerposi D7" Straight Edge Perfection Cornerposi	*		*	• •) k *			•				•	•	•	•	•	•	•	•	•	•	•	•	•	•			•			•	•	•	•	•		•	•	•	•	•						
3/4" Cornerpost 10' 3/4" Cornerpost 12' 3/4" Cornerpost 20' 3/4" Cornerpost matte finish (51404) 1" Cornerpost 1-1/4" Cornerpost 1-1/4" Inside Cornerpost Underpost Beaded SuperCorner 1-1/4" Traditional SuperCorner 1-1/4" Traditional SuperCorner Guarter Round Insert 5" Corner Cap Bay Window Cornerpost 15" Straight Edge Perfection Cornerposi D7" Straight Edge	*		*	• •) k *								•	•	•	•	•	•	•	•	•	•	•	•							•	•	•	•	•		•	•	•	•	•						
3/4" Cornerpost 10' 3/4" Cornerpost 12' 3/4" Cornerpost 20' 3/4" Cornerpost auther finish (51404) 1" Cornerpost 1-1/4" Cornerpost 1-1/4" Inside Cornerpost 1-1/4" Inside Cornerpost 1-1/4" Inside Cornerpost 1-1/4" Inside Cornerpost 1-1/4" Traditional SuperCorner 1-1/4" Traditional SuperCorner 1-1/4" Traditional SuperCorner 1-15" SuperCorner Fluted SuperCorner Guarter Round Insert 5" Corner Cap Bay Window Cornerpost 15" Straight Edge Perfection Cornerpost D7" Straight Edge Perfection Cornerpost D7" Straight Edge Perfection Inside Cornerpost D7" Straight Edge Perfection Inside Cornerpost D7" Straight Edge	*		*	• •) k *								•	•	•	•	•	•	•	•	•	•	•	•							•	•	•	•	•		•	•	•	•	•						
3/4" Cornerpost 10' 3/4" Cornerpost 12' 3/4" Cornerpost 20' 3/4" Cornerpost matter finish (51404) 1" Cornerpost 1-1/4" Cornerpost 3/4" Inside Cornerpost 1-1/4" Inside Cornerpost 1-1/4" Inside Cornerpost 1-1/4" Inside Cornerpost 1-1/4" Traditional SuperCorner 1-1/4" Traditional SuperCorner 1-1/4" Traditional SuperCorner 1-15" SuperCorner 1-15" SuperCorner Draw Window Cornerpost 5" Corner Cap Bay Window Cornerpost 1-5" Straight Edge Perfection Cornerpost Dr" Straight Edge Perfection Cornerpost Dr" Straight Edge Perfection Inside Cornerpost Dr" Straight Edge Perfection Inside Cornerpost Dr" Staggered Perfection Cornerpost	*		*	• •) k *								•	•	•	•	•	•	•		•	•	•	•							•	•	•	•	•		•	•	•	•	•						
3/4" Cornerpost 10' 3/4" Cornerpost 12' 3/4" Cornerpost 20' 3/4" Cornerpost autefinish (51404) 1" Cornerpost 1-1/4" Cornerpost 1-1/4" Inside Cornerpost Beaded SuperCorner Traditional SuperCorner 1-1/4" Traditional SuperCorner Quarter Round Insert 5" Corner Cap Bay Window Cornerpost 1-5" Straight Edge Perfection Cornerpost D7" Straight Edge Perfection Inside Cornerpost D7" Straight Edge Perfection Cornerpost	*		*	• •) k *								•	•	•	•	•	•	•		•	•	•	•							•	•	•	•	•		•	•	•	•	•						
3/4" Cornerpost 10' 3/4" Cornerpost 12' 3/4" Cornerpost 20' 3/4" Cornerpost auther finish (51404) 1" Cornerpost 1-1/4" Cornerpost 1-1/4" Inside Cornerpost 1-1/4" Inside Cornerpost 1-1/4" Inside Cornerpost 1-1/4" Inside Cornerpost 1-1/4" Traditional SuperCorner 1-1/4" Traditional SuperCorner 1-1/4" Traditional SuperCorner 1-1/4" Traditional SuperCorner 5" Corner Cap Bay Window Cornerpost 5" Straight Edge Perfection Cornerpost D7" Straight Edge Perfection Cornerpost D7" Straight Edge Perfection Inside Cornerpost D7" Straight Edge Perfection Cornerpost D7" Straight Edge Rough Split Cornerpost D9" Staggered Rough	*		*	• •) k *								•	•	•	•	•	•	•		•	• • • • • • • • • • • • • • • • • • • •	•	•							•	•	•	•			•	•	•	•	•						
3/4" Cornerpost 10' 3/4" Cornerpost 12' 3/4" Cornerpost 20' 3/4" Cornerpost autherinish (51404) 1" Cornerpost 1-1/4" Cornerpost 1-1/4" Inside Cornerpost 1-1/4" Inside Cornerpost Beaded SuperCorner Traditional SuperCorner 1-1/4" Traditional SuperCorner 1-1/4" Traditional SuperCorner Quarter Round Insert 5" Corner Cap Bay Window Cornerpost 15" Straight Edge Perfection Cornerpost D7" Straight Edge Rough Split Cornerpost D9" Staggered Rough Split Cornerpost S7" Bay Window	*		*	• •) k *								•	•	•	•	•	•	•		•	• • • • • • • • • • • • • • • • • • • •	• • • • • • • • • • • • • • • • • • •	•							•	•	•	• • • • • • • • • • • • • • • • • • • •			•	•			•						
3/4" Cornerpost 10' 3/4" Cornerpost 12' 3/4" Cornerpost 20' 3/4" Cornerpost and the finish (51404) 1" Cornerpost 1-1/4" Cornerpost 1-1/4" Inside Cornerpost 1-1/4" Inside Cornerpost 1-1/4" Inside Cornerpost 1-1/4" Inside Cornerpost 1-1/4" Traditional SuperCorner 1-1/4" Traditional SuperCorner 1-1/4" Traditional SuperCorner Guarter Round Insert 5" Corner Cap Bay Window Cornerpost 15" Straight Edge Perfection Cornerpost D7" Straight Edge Perfection Cornerpost D7" Straight Edge Perfection Inside Cornerpost D7" Straight Edge Perfection Cornerpost D7" Straight Edge Rough Split Cornerpost D9" Staggered Rough Split Cornerpost	*		*	• •) k *								•	•	•	•	•	•	•		•	• • • • • • • • • • • • • • • • • • • •	• • • • • • • • • • • • • • • • • • •	•							•	•	•	• • • • • • • • • • • • • • • • • • • •			•	•	• • • • • • • • • • • • • • • • • • • •	•	•						

	(AB) Arbor Blend	(ART) Arctic Blend	(WB) Weathered Blend	(FB) Frontier Blend	(TB) Timber Blend	(CB) Canyon Blend	(MB) Meadow Blend	(GB) Glacier Blend	(AR) Autumn Red	(TC) Terra Cotta	(MC) Mountain Cedar	(SB) Sable Brown	(HS) Hearthstone	(SDE) Suede	(SPR) Spruce	(F) Forest	(IG) lvy Green	(PB) Pacific Blue	(FS) Flagstone	(CG) Charcoal Gray	(CAS) Castle Stone	(GG) Granite Gray	(SG) Sterling Gray	(BB) Bermuda Blue	(OB) Oxford Blue	(SEA) Seagrass	(CYP) Cypress	(GT) Green Tea	(LIN) Linen	(SA) Silver Ash	(WS) Warm Sand	(HB) Herringbone	(SNB) Sandstone Beige	(DT) Desert Tan	(NC) Natural Clay	(SW) Savannah Wicker	(LM) Light Maple	(BS) Buckskin	(SP) Sandpiper	(HC) Heritage Cream	(AY) Autumn Yellow	(S) Snow	(CW) Colonial White	Musket Brown (NOC) No Color
Accents																																												
Triple 5" Straight Edge Perfection Mitered Cornerpost											•		•	•								•	•			•	•					•	•	•	•	•	•	•	•	•	•	•	•	
Double 7" Straight Edge Perfection Mitered Cornerpost									•	•	•	•	•	•	•	•	•	•	•	•		•	•	•		•	•	•				•	•	•	•	•	•	•	•	•	•	•	•	
Double 7" Straight Edge Perfection Mitered Inside Cornerpost									•	•	•	•	•	•	•	•	•	•	•	•		•	•	•		•	•	•				•	•	•	•	•	•	•	•	•	•	•	•	
Double 7" Staggered Perfection Mitered Cornerpost									•	•	•	•	•	•	•	•	•	•	•	•		•	•			•	•					•	•	•	•	•	•	•	•	•	•	•	•	
Double 7" Straight Edge Rough-Split Mitered Cornerpost									•	•	•	•	•	•	•	•	•	•	•	•		•	•			•	•					•	•	•	•	•	•	•	•	•	•	•	•	
Double 9" Staggered Rough-Split Mitered Cornerpost									•	•	•	•	•	•	•	•	•	•	•	•		•	•			•	•					•	•	•	•	•	•	•	•	•	•	•	•	
Single 7" Mitered Bay Window Outside Cornerpost									•	•	•	•	•	•	•	•	•	•	•	•		•	•	•		•	•	•				•	•	•	•	•	•	•	•	•	•	•	•	
Single 7" Mitered Bay Window Inside Cornerpost									•	•	•	•	•	•	•	•	•	•	•	•		•	•	•		•	•	•				•	•	•	•	•	•	•	•	•	•	•	•	
Triple 5" Straight Edge Perfection Shingles											•		•	•								•	•			•	•					•	•	•	•	•	•	•	•	•	•	•	•	
Double 7" Straight Edge Perfection Shingles									•	•	•	•	•	•	•	•	•	•	•	•		•	•	•		•	•	•				•	•	•	•	•	•	•	•	•	•	•	•	
Double 7" Staggered Perfection Shingles									•	•	•	•	•	•	•	•	•	•	•	•		•	•			•	•					•	•	•	•	•	•	•	•	•	•	•	•	
Double 7" Straight Edge Rough-Split Shakes									•	•	•	•	•	•	•	•	•	•	•	•		•	•			•	•					•	•	•	•	•	•	•	•	•	•	•	•	
Double 9" Staggered Rough-Split Shakes									•	•	•	•	•	•	•	•	•	•	•	•		•	•			•	•					•	•	•	•	•	•	•	•	•	•	•	•	
Double 6-1/4" Half-Round Shingles									•	•	•	•	•	•	•	•	•	•	•	•		•	•	•		•	•	•				•	•	•	•	•	•	•	•	•	•	•	•	
Single 8" Vertical Board & Batten-12' 6"																						•	•				•					•	•	•	•	•	•			•		•	•	
Single 8" Vertical Board & Batten-10'																						•	•				•					•	•	•	•	•	•			•		•	•	
Wall & Soffit Trans	sitic	ons	s																																									
Cornice Molding	Π								•	•	•	•	•	•	•	•	•	•	•	•	•	•	•	•		•	•	•		П	П	•	•	•	•	•	•	•	•	•	•	•	•	
Cornice Molding Cornerpost Cap									•	•	•	•	•	•	•	•	•	•	•	•	•	•	•	•		•	•	•				•	•	•	•	•	•	•	•	•	•	•	•	
Cornice Receiver																																							П	П	П	П	П	•
Finish Board	•			•	•									•								•	•		•		•					1	•	•	•	•	•	•	•	•	П	•	•	\sqcap
Deluxe F-Channel	T																									\exists					1	\top	\forall	\top		T			\exists	П	П	\sqcap	T	•
3/4" F-Channel			П																			•	•		7		•			1	1	•	•	•	•	•	•		\exists	•	П	•	•	$\dashv \dashv$
5/8" F-Channel	T																						•		\dashv				\dashv	1	1	•	•	•	•	•	•		\exists	•	П	•	•	•
Band Board	Γ																						•									\top		•	•	•	•		\Box	•	П	П	•	\sqcap
Soffit Cove Trim	Γ																															\top	1	\top			T		T	П	П	•	•	\sqcap
3-1/2" Double Channel Lineal																														1		\uparrow	1									•	•	
5" Double Channel Lineal																														\exists		\uparrow				7						•	•	\sqcap
1/2" H-Bar	\vdash	\vdash		\vdash	Н										\vdash		\vdash	\vdash	\vdash	\vdash		•	•	\dashv	\dashv	\dashv	•	\dashv	\dashv	\dashv	\dashv	•	•	•	•	•	•	\dashv	\dashv	•	H	•	•	+
3/8" H-Bar				_											_									\dashv	\dashv	\dashv			\dashv	\dashv	+	+	-	+	-	1	1	\dashv	\dashv	H	H	\vdash	•	+
3/4" H-Bar	\vdash	\vdash													\vdash				\vdash	\vdash		\dashv	\dashv	\dashv	\dashv	\dashv	\dashv	\dashv	\dashv	\dashv	\dashv	+	•	•	•	•	\dashv	\dashv	\dashv	\vdash	H	\vdash	•	+
_,												<u> </u>										!	ļ	!			!						- 1	-	-						Ш	1		

Look what you can achieve with color:



Find Your Perfect Color Mix

Designers are using every conceivable color combination to create distinctive exterior designs with a modern sensibility. You can do the same thing with your home. The optimum color blend has the power to bring out the best features of your home. Whatever your color goal is, CertainTeed can help you reach it.



CertainTeed Color Tools

Explore the possibilities



ColorView® offers users the ability to mix and match colors and styles on a wide variety of pre-populated home styles to get design ideas.

ColorView® DIY lets users who are short on time begin designing today – upload a picture of your home and in just a few minutes you can mix and match colors and styles on your own home.

ColorView® Pro gives users the opportunity to have a photo of their home professionally masked in just a few days for them to use in ColorView Online.

Visit the color tools page:

www.certainteed.com/colorview



CurbAppeal®

Make product selection a breeze with CertainTeed's new CurbAppeal app for the iPad®. Review and select colors, styles, textures for all of our siding, decking, railing and fence products, or browse our gallery of homes for ideas that inspire.

ColorCoach™

A simple web-based tool that acts as a virtual color swatch book. You can save different combinations, use them in ColorView and share them via social media for second opinions.





Trim-It

CertainTeed's "Trim-It" tool allows you to create distinction with the wide offering of accent and decorative trim products from both the vinyl and composite product lines.

What is Your Color Comfort?

Our user-friendly color tools are designed to help you every step of the way. This chart shows which tool will work best for your color comfort level.	ColorCoach	CertainTeed CurbAppeal	ColorView	ColorView DIY	ColorView Pro
Novice You are not sure about colors and where to start.	X	X			
Intermediate You understand color and enjoy experimenting with color combinations but are not exactly sure which color direction you want to go.		X	X		
Expert You already know what colors you want to use, but would like to see how the products available in your color theme will look together on your home.				X	X





Polymer Shakes & Shingles



Roofing and Ventilation





Insulated Sidina



PVC Exterior Trim & Beadboard



Decking and Railing



Vinyl Siding



Vinyl Carpentry® Trim



Housewrap



Professional: facebook.com/CertainTeedFreedomofChoice Consumer: facebook.com/CertainTeedLivingSpaces

[Be Certain] Confidence worth building on:

ASK ABOUT OUR OTHER CERTAINTEED® PRODUCTS AND SYSTEMS:

ROOFING . SIDING . TRIM . DECKING . RAILING . FENCE GYPSUM . CEILINGS . INSULATION

www.certainteed.com

http://blog.certainteed.com

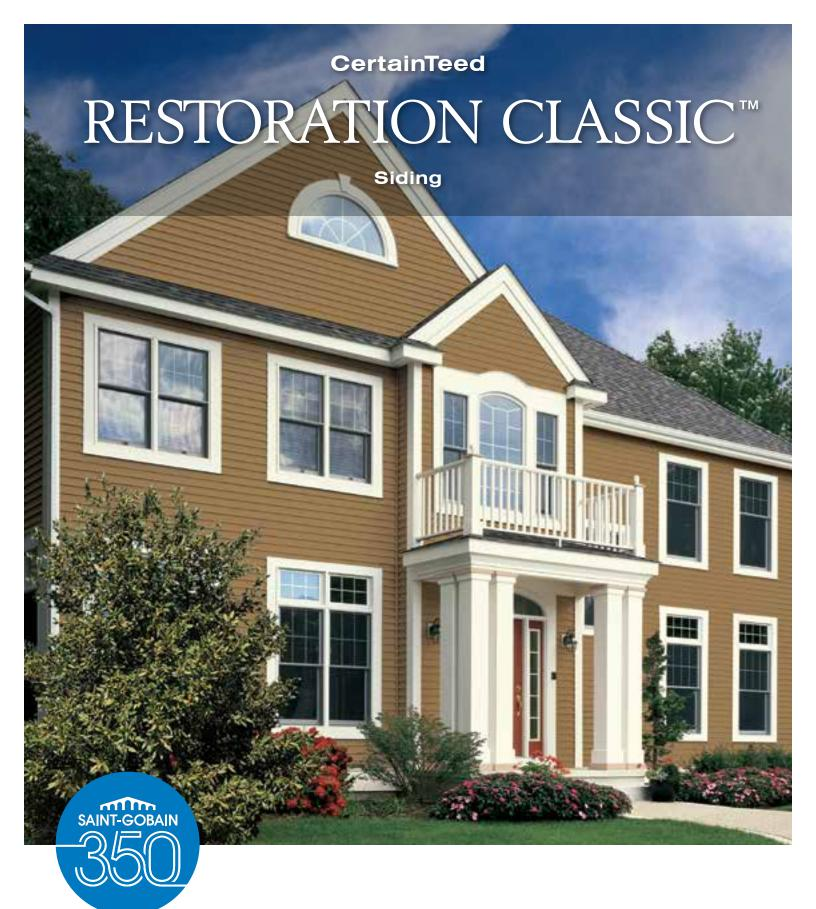
CertainTeed Corporation P.O. Box 860

Valley Forge, PA 19482

Professional: 800-233-8990 Consumer: 800-782-8777

© 1/15 CertainTeed Corporation, Printed in U.S.A. Code No. CTS160












RESTORATION CLASSIC™

Restoration Classic[™] provides the premium features that make it a great choice for both remodeling and new construction.



FEATURES



RigidForm™ Technology

RigidForm 180 (rolled-over nail hem) technology stiffens siding for a straighter-on-the-wall appearance and has been tested* to withstand wind load pressures up to 180 mph.

* Wind load rating per VSI wind speed calculation guidelines.



DuraLock® features an oversized rigid teardrop shape which is substantially larger than many competitors' locks, providing secure installation.

Available in Two Finishes

Double 4" Clapboard, Double 5" Clapboard and Double 4-1/2" Dutchlap are available in Select Cedar finish, which has a natural woodgrain appearance. Double 4-1/2" and Triple 3" Clapboard have a Smooth low-gloss finish which replicates sanded, sealed and painted wood.



in terra cotta

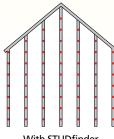
Select Cedar Dutchlap in charcoal gray

The STUDfinder™ Installation System

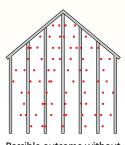
STUDfinder combines precisely spaced nail slots with indicator letters, designed for accurate and secure installation.

STUDfinder for Accuracy

- Nail slots align with 16" on-center standards for stud spacing.
- Indicator letters help:
 - Determine location of studs
 - Ensure nails are positioned correctly
 - Ensure correct number of nails are used




With STUDfinder



STUDfinder for Security and Performance

- Nailing to studs provides a strong and secure connection.
- Protects against blow offs from under nailing.
- Protects against buckling from over nailing.
- Helps avoid nailing into hazardous items between studs like plumbing or wiring.



because beauty and performance start with a quality installation.



Double 5" Select Cedar Clapboard in heritage cream Double 4-1/2" Smooth Clapboard in natural clay

Triple 3" Smooth Clapboard in cypress



Siding: Restoration Classic Double 5" Select Cedar Clapboard in linen.

Soffit: Beaded Vinyl Soffit in colonial white.

Trim: Vinyl Carpentry® and Restoration Millwork®.



Start exploring preset color combinations and create your own custom exterior with on-line, interactive tools, designed to help you "Visualize Your Home"

Start now at certainteed.com/colortools

FAST F A C T S

Double 4" Select Cedar Clapboard **STYLES & FINISHES** Double 4-1/2" Select Cedar Dutchlap Double 5" Select Cedar Clapboard Double 4-1/2" Smooth Clapboard Triple 3" Smooth Clapboard LOW GLOSS COLORS 28 Low-Gloss Colors with **Coordinating Trim Colors THICKNESS** .044" Nominal STUDfinder™ Installation System NAIL HEM AND LOCK

DuraLock® Post-Formed Lock PANEL PROJECTION 5/8"

> Class 1(A) FIRE RATING

Lifetime Limited with PermaColor™ WARRANTY Lifetime Fade Protection



Color performance, impact resistance and durab our exclus a blend of superior m state-of-th

FOTECTION formance, impact resistance bility are assured through sive PermaColor™ System, f our own Certavin™ resin, micro-ingredients and he-art pigment chemistry.	Double 4" Clapboard, Select Cedar	Double 4-1/2" Dutchlap, Select Cedar	Double 5" Clapboard, Select Cedar	Double 4-1/2" Clapboard, Smooth	Triple 3" Clapboard, Smooth	
* Autumn Red	•	•				
* Terra Cotta	•					
* Mountain Cedar	•					
* Sable Brown	•					
* Hearthstone	•					
Suede	•	•				
* Spruce	•					
* Forest	•	•				
* Pacific Blue	•					
* Flagstone	•					
* Charcoal Gray	•	•				
Granite Gray	•	•	•	•	•	
Sterling Gray	•	•	•	•	•	
Oxford Blue	•	•	•	•	•	
Seagrass	•	•	•			
Cypress	•	•	•	•	•	
Linen	•	•	•			
Herringbone	•	•	•	•	•	
Sandstone Beige	•	•	•	•	•	
Desert Tan	•	•	•	•	•	
Natural Clay	•	•	•	•	•	
Savannah Wicker	•	•	•	•	•	
Light Maple	•	•	•	•	•	
Buckskin	•	•				
Heritage Cream	•	•	•	•	•	
Autumn Yellow	•	•	•			
Snow	•	•	•	•	•	





Polymer Shakes & Shingles



Roofing and Ventilation





Insulated Sidina



PVC Exterior Trim & Beadboard



Decking and Railing



Vinyl Siding



Vinyl Carpentry® Trim



Housewrap



Professional: facebook.com/CertainTeedFreedomofChoice Consumer: facebook.com/CertainTeedLivingSpaces

[**Be Certain**] Confidence worth building on:™

ASK ABOUT OUR OTHER CERTAINTEED® PRODUCTS AND SYSTEMS:

ROOFING . SIDING . TRIM . DECKING . RAILING . FENCE GYPSUM . CEILINGS . INSULATION

www.certainteed.com

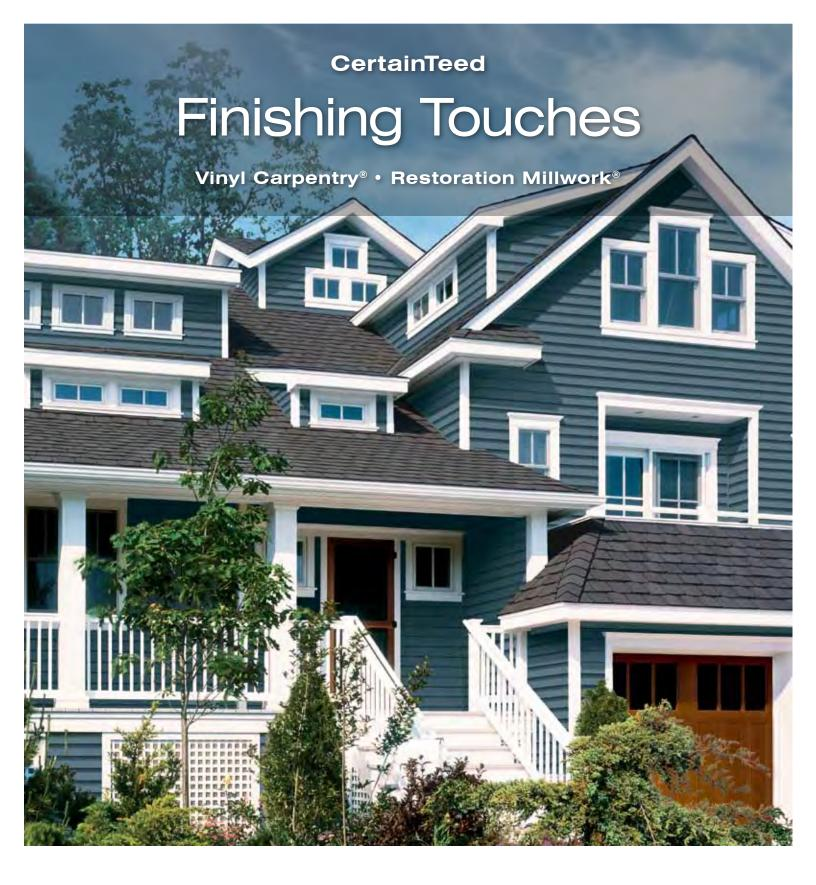
http://blog.certainteed.com

CertainTeed Corporation P.O. Box 860 Valley Forge, PA 19482

Professional: 800-233-8990 Consumer: 800-782-8777

© 1/15 CertainTeed Corporation, Printed in U.S.A. Code No. CTS448









Details Create The Personality.

New siding makes any house look better. But it's the unique details that truly reflect your personality. CertainTeed offers a complete selection of virtually maintenance-free exterior, accent and decorative trim products, in styles and colors designed to work seamlessly with CertainTeed's wide range of siding options.

















Siding: CedarBoards Single 7" and Cedar Impressions Double 7" Straight-Edge Perfection Shingles in sterling gray.

Trim: Vinyl Carpentry & Restoration Millwork in pacific blue.

Roofing: Landmark Shingles in georgetown gray.





Definitive color differences on the various shapes and Contrasting Definitive color differences on the various shapes and lines of your home convey eye-catching curb appeal.



Panorama® capped composite railing system with Colonial balusters.

Restoration Millwork Classic Column Wraps **Cedar Impressions Perfection Mitered** Cornerpost

Vinyl Carpentry Cornice Molding and **Restoration Millwork Rake Profile**

Restoration Millwork Trimboard with Rams Crown

Restoration Millwork One-Piece Corner with InvisiGrip Hidden Fastening System



CedarBoards Single 7" in sterling gray and Cedar Impressions Double 7" Straight Edge Perfection Shingles


in charcoal gray. Trim:

Vinyl Carpentry & Restoration Millwork in colonial white.

Roofing: Landmark Shingles in georgetown gray.

Siding in hearthstone and savannah wicker. Trim in colonial white.







Find Your Perfect Color Mix

Designers are using every conceivable color combination to create distinctive exterior designs with a modern sensibility. You can do the same thing with your home. The optimum color blend has the power to bring out the best features of your home. Whatever your color goal is, CertainTeed can help you reach it.



ColorCoach™

A simple web-based tool that acts as a virtual color swatch book. You can save different combinations, use them in ColorView™ and share them via social media for second opinions.



CertainTeed CurbAppeal™

Make product selection a breeze with CertainTeed's new CurbAppeal app for the iPad®. Review and select colors, styles, textures for all of our roofing, siding, decking, railing and fence products, or browse our gallery of homes for ideas that inspire.

CertainTeed Color Tools

CertainTeed has created a number of user-friendly visualization tools to help you get a better idea of how well different colors and styles work together.



ColorView® offers users the ability to mix and match colors and styles on a wide variety of prepopulated home styles to get design ideas.

ColorView DIY lets users who are short on time begin designing today – upload a project picture and in just a few minutes you can mix and match colors and styles on your own project.

ColorView Pro gives users the opportunity to have a photo of their home professionally masked in just a few days for them to use in ColorView Online.

Explore the possibilities.
You'll find ColorView and ColorCoach at:

www.certainteed.com/colorview

ARBOR BLEND
ARTIC BLEND

WEATHERED BLEND

TIMBER BLEND

CANYON BLEND

MEADOW BLEND

GLACIER BLEND

AUTUMN RED

TERRA COTTA

MOUNTAIN CEDAR

SABLE BROWN

HEARTHSTONE

SUEDE

SPRUCE

FLAGSTONE

CHARCOAL GRAY

GRANITE GRAY
STERLING GRAY

BERMUDA BLUE

OXFORD BLUE

SEAGRASS

CYPRESS

GREEN TEA

LINEN

SILVER ASH

HERRINGBONE

SANDSTONE BEIGE

DESERT TAN

NATURAL CLAY

SAVANNAH WICKER

LIGHT MAPLE

BUCKSKIN

SANDPIPER

HERITAGE CREAM

AUTUMN YELLOW

SNOW


COLONIAL WHITE

Vinyl Carpentry®

Pre-formed decorative accents and trim pieces with the authentic look of painted wood add distinction to windows, doors, corners, gables and frieze boards.

- **Design:** styles range from functional trim to crown and cornice moldings to corner blocks, rosettes and lineals.
- Performance: solid construction for impact resistance and durability, with PermaColor™ lifetime fade protection.
- Colors: over 40 hues that match CertainTeed siding colors for maximum design flexibility.





Restoration Millwork & Cellular PVC Trim

Cuts, mills, shapes and routes like the finest top-grade lumber.

- Design: products pre-engineered in all standard sizes; can also be cut and milled to create an unlimited range of unique design elements.
- Performance: long-lasting UV-resistant material with excellent dimensional accuracy and performance.
- Colors: natural white for a ready-to-install classic look or easily painted with vinylsafe paint for maximum customizability.

Cedar Impressions®

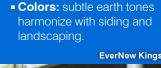
Double 7" Straight Edge Shake- or shingle-style siding is Perfection Shingles an attractive accent option for your home's architectural features (like dormers and gables), and a great way to convey eye-catching curb appeal.

- Design: 6 style options with TrueTexture[™] finish from classic perfection style to rustic rough split shakes.
- Performance: engineered and tested to withstand hurricane force winds.
- Colors: 30 low-gloss colors to complement or contrast with CertainTeed siding.

EverNew® Railing, Porch and Decking

A wide variety of materials, styles and colors to expand your home's Living Spaces beyond four walls.

- Design: stylish options for porches, balconies, stairs and walkways.
- Performance: Features heavy-duty construction for enduring strength and integrity.









Polymer Shakes & Shingles





Fence



Insulated Sidina



PVC Exterior Trim & Beadboard



Decking and Railing



Vinyl Siding



Vinyl Carpentry® Trim



Housewrap



Professional: facebook.com/CertainTeedFreedomofChoice Consumer: facebook.com/CertainTeedLivingSpaces

[Be Certain] Confidence worth building on.™

ASK ABOUT OUR OTHER CERTAINTEED® PRODUCTS AND SYSTEMS:

ROOFING . SIDING . TRIM . DECKING . RAILING . FENCE GYPSUM . CEILINGS . INSULATION

www.certainteed.com

http://blog.certainteed.com

CertainTeed Corporation P.O. Box 860

Valley Forge, PA 19482

Professional: 800-233-8990 Consumer: 800-782-8777

© 4/14 CertainTeed Corporation, Printed in U.S.A. Code No. CTS373

