November 11, 2014

Urban Design Commission Department of Planning and Development 215 Martin Luther King, Jr. Blvd. Madison, WI 53701

#### Re: Comp Design: Sign Package 829 E. Washington

Project Name:

829 E. Washington/Rol	binia
Madison, WI	
Parcel# 070913410034	

Owner:

PAMAF LLC

629 S DICKENSON ST MADISON, WI 53703

- Architect: Till Architecture LLC
- Signage Subcontractor: Sign Art Studio 126 S. First Street Mount Horeb, WI 53572

Alderman: Marsha Rummel

Enclosed you will find our formal sign plan submittal for a Comprehensive Design Review.

This particular site is unique in its use which poses several challenges when it comes to planning an aesthetically pleasing yet effective sign package. While there is only one single occupancy permit issued for the location, there are three businesses inside that require the great exposure that East Washington Ave provides.

Chapter 31 sign code would only allow for one sign in one signable area and one blade sign. With that in mind we were left with either choosing one of the four small wall sign areas or choosing the roof sign option, which would also be code complaint. If we chose the roof sign option we would have had 67sq.ft. of signage which would have been our largest code complaint sign option. The roof sign option would not be aesthetically pleasing nor would it have been effective in terms of readability and exposure due to the roof gables on the building.

What we have proposed includes three individual tenant wall signs, one doublesided building ID blade sign and one below canopy sign.

The proposed tenant wall signs consists of dimensional letters mounted to an architectural frame that bumps out and around a fabric awning. The fabric awning is proposed to have code complaint valance lettering. The design of this sign type would not normally be allowed by code in that it extends beyond the nearest signagable area. In addition, the combination of wall sign letters and an awning as a sign component would not be code compliant. External down lights are proposed to illuminate the signage. It should also be noted that the main sign portions are not to exceed 8sq.ft. We feel that this design and layout is not only unique; it is aesthetically pleasing, tasteful and effective.

The proposed blade sign consists of fabricated aluminum cabinets with pushthrough acrylic letters and internal LED illumination. This sign is complaint with Chapter 31 sign code.

The below canopy sign consists of a reverse cut aluminum panel that is backed with translucent acrylic. The intent of the sign is to direct patrons to the open hallway and the courtyard beyond. The location of this sign and the selection of translucent material for the letters were carefully selected. During the evening hours of operation the hallway and courtyard will be illuminated. With the sign placed where it is the ambient lighting will allow for the letters in the panel to appear subtly illuminated which will create a nice soft effect. This sign type itself would normally be code compliant; however its addition to the other three wall signs makes this sign non-compliant as below canopy signs are only to be used in lieu of a wall sign. In summary we are asking for a sign package that allows for more signable areas than code would normally allow for. We are also asking that exceptions to signable area boundaries be made in order to present unique and pleasing signage. A final note that all of our combined sign square footage comes to 40.4sq.f.t which is 26.8sq.ft. less than the allowable roof sign option.

Thank you for your time.

Regards

Dan Yoder Sign Art Studio 608-437-2320

#### 829 E. Washington Ave Signage Details

Please see West Elevation for signage locations

#### Tenant Wall Signs: (See Sheet TWS)

-Main signs shall consist of 1/2" thick painted PVC letters stud mounted to 1/8" ACM backer panel.

-Main sign letters and backer panel to be fastened to 3"x6" aluminum sign bracket

-5" tall tagline to be printed on awning valance

-Main signs shall not exceed 1'-10" in height or 8'-3" in width -Main signs shall not exceed 8sg.ft.

-Taglines to be 5" tall but not to exceed 8'-3" in width

-Tenant may choose colors for main sign with landlord approval

-Tagline lettering to be white

-Sign bracket to be painted black

-All paints to be Matthews Satin Urethane

-Lighting to be external via gooseneck fixtures

#### Building ID Blade Sign: (See Sheet BLADE)

-Blade sign cabinets to be fabricated aluminum

- -Letters to be <sup>3</sup>/<sub>4</sub>" push-through acrylic
- -Steel frame and plate mounts

-Overall size to be 7'-0"x 1'-5"

-Please refer to sheet BLADE for color details -All paints to be Matthews Satin Urethane

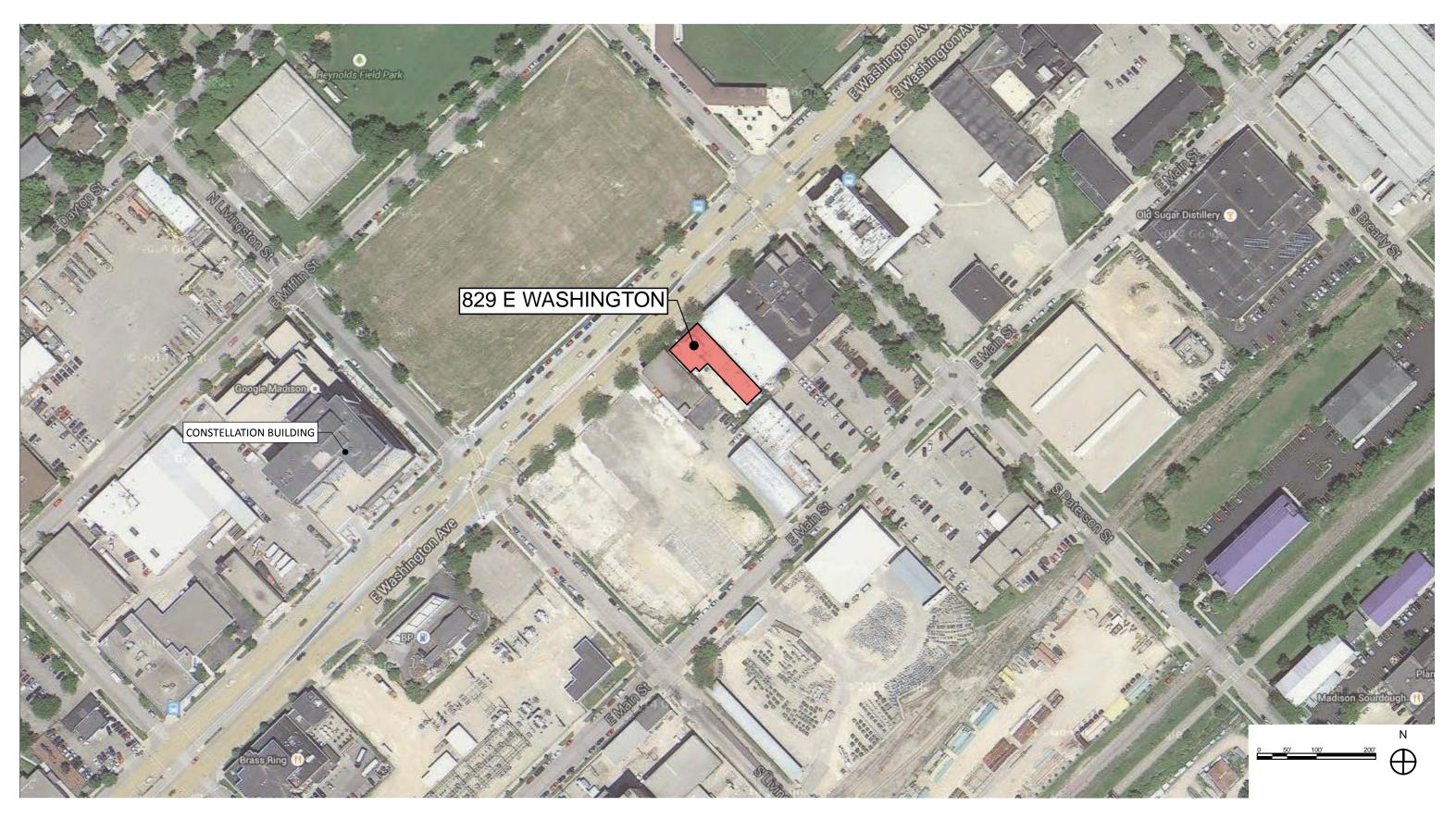
-Lighting to be internal white LED

### Courtyard /Below Canopy Sign: (See Sheet CDS

-Courtyard sign to be reverse cut out ¼" aluminum plate -Letters backed with translucent acrylic

-Overall size to be 1'-0"x 6'-6"

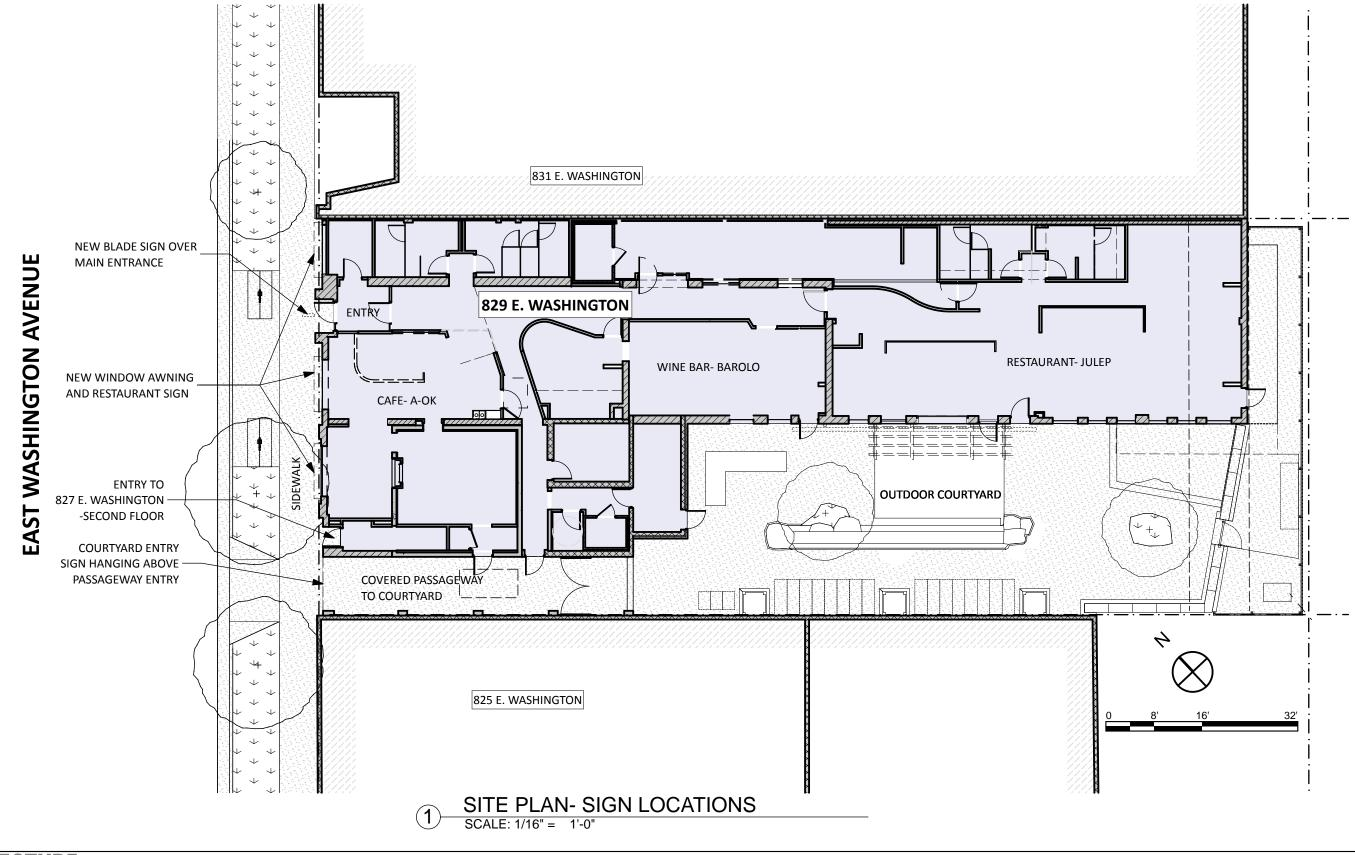
-Please refer to sheet CDS for color details





# 829 EAST WASHINGTON-RESTAURANT GROUP 11/10/14

SITE CONTEXT



TILLS ARCHITECTURE

# 829 EAST WASHINGTON-RESTAURANT GROUP 11/10/14





26 S. FIRST ST. MT HOREB, WI 53572 P-608.437.232 WWW.SIGNARTMADISON.COM







126 S. FIRST ST. MT HOREB, WI 53572 P-608.437.2320 WWW.SIGNARTMADISON.COM










# TILLS ARCHITECTURE



\*\*\*For approved sign locations see West Elevation Signage drawing\*\*\*

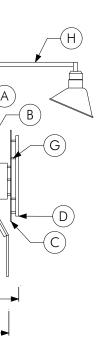


Sample sign type: Sequoya Commons



**CUSTOMER APPROVAL:** DATE: LANDLORD APPROVAL: By signing this approval you are hereby authorizing Sign Art Studio LLC to proceed with the work as described. Any deviation from these specifications will become the customer's financial responsibility.

© The above artwork and or conceptual design, less customer provided artwork or plans, is property of Sign Art Studio and may not be reproduced without written consent



### **KEY NOTES:**

A- Fabric Awning B- Main sign brackets: 3"x6" Aluminum rectangle tubing with 3/8" thick mounting plates C- 1/8" ACM Panel D- 1/2" Thick PVC E- Screen printed letters F- Wall surface G- Stud mounts H- External sign lighting

### **FINISHES:**

- Sunbrella-SLate Gray (Fabric Awning) Matthews Satin Paint: Black
- (Main sign bracket)
- Nazdar Ink- White (valance lettering)

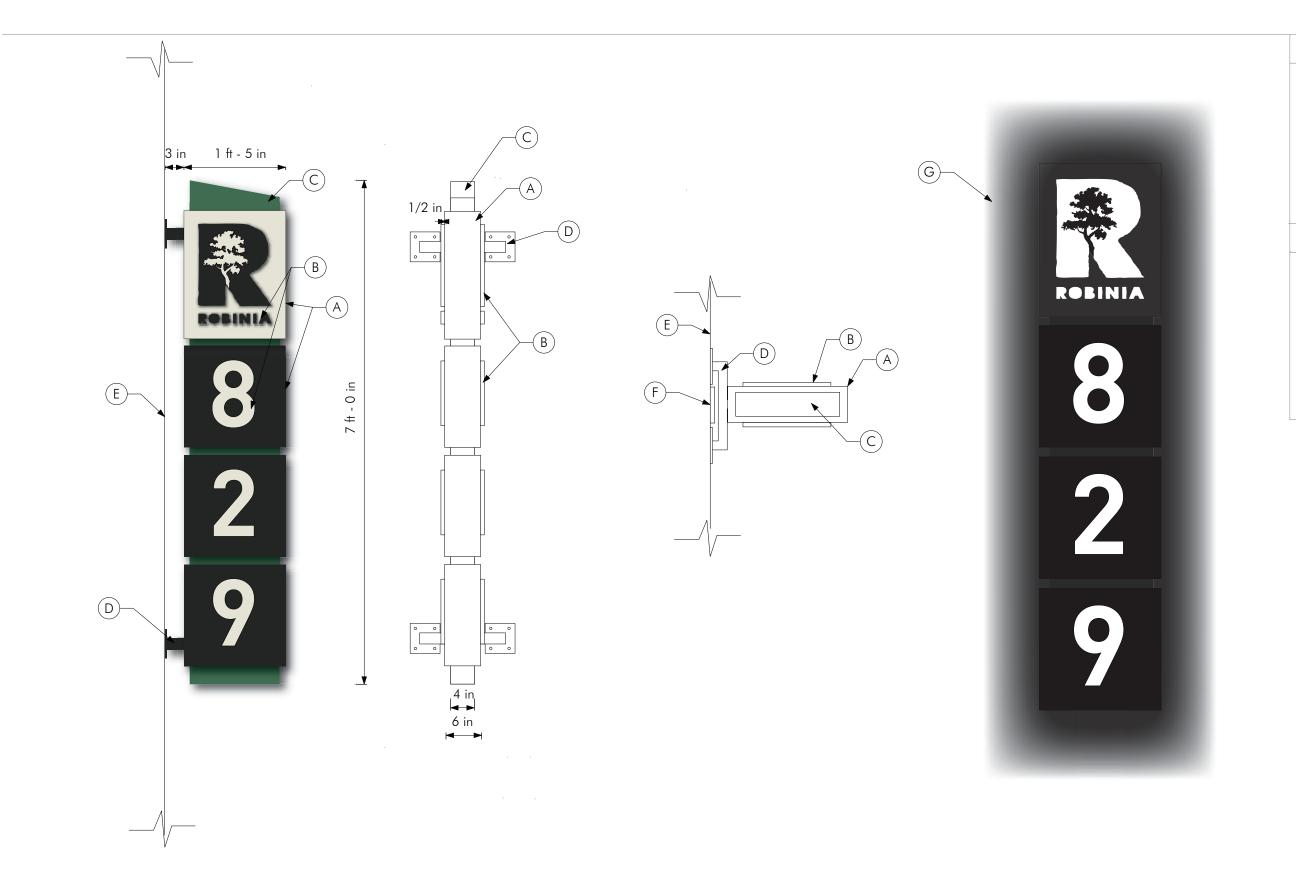
\*\*\*All signage to be painted using Matthews Satin Urethane\*\*\*

SHEET

**TWS** 

DATE:







CUSTOMER APPROVAL:	DATE:	LANDLORD APPROVAL:
By signing this approval you are hereby authorizing Sign Art Studio LLC to proceed	d with the work as described.	Any deviation from these specifications will become the customer's financial responsibility.

© The above artwork and or conceptual design, less customer provided artwork or plans, is property of Sign Art Studio and may not be reproduced without written consent .

#### **KEY NOTES:**

A- 6" Deep fabricated aluminum cabinets with 3/4" push through acrylic letters. White LED illumination. B- 3/4" Push through letters

- C- 2"x4" shrouds/caps
- D- 1.5"x1.5" Steel frames/brackets (to straddle
- existing wall trim)
- E- Wall surface
- F- Wall trim

#### **FINISHES:**

Matthews Satin Paint: Pantone 7534 (Main cabinet)
Matthews Satin Paint: Black (Address Cabinets, Frames)
Matthews Satin Paint: SW6439 Greenfiel (Shrouds/caps)
3M Dual Color Trans Vinyl: Pantone 753 (Adress number faces)
3M Dual Color Trans Vinyl (Logo on main cabinet)

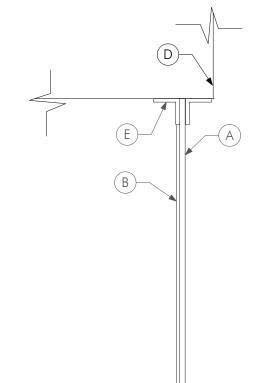
Т S 4 3 . 0 N 00 Ζ U S 4  $\mathbf{\Omega}$ 

DATE:









\*\*\*For courtyard sign location see West Elevation Signage drawing\*\*\*



**CUSTOMER APPROVAL:** DATE: LANDLORD APPROVAL: By signing this approval you are hereby authorizing Sign Art Studio LLC to proceed with the work as described. Any deviation from these specifications will become the customer's financial responsibility.

© The above artwork and or conceptual design, less customer provided artwork or plans, is property of Sign Art Studio and may not be reproduced without written consent

#### **KEY NOTES:**

- A- 1/4" Aluminum plate with reverse cut out letters
- B- 1/8" clear acrylic with translucent vinyl applied to face. Adhered to back side of 1/4″ alum plate
- C- Hand painted border around letters. Applied to alum plate face
- D- Ceiling/"Canopy edge"
- E- 1"x1"x 1/4" Aluminum angle painted to sign face

## **FINISHES:**

- Matthews Satin Paint: Pantone 7534 (Letters)
- Matthews Satin Paint: Black (Letters)
- Matthews Satin Paint: Pantone 347 (Backer panel)



# SIGN LIGHTS



46,48,49,	E6,E7,E8,E9,	200W	26, 32 or 42W*	35, 50, 70, 100W*
50,51,52,	E10,E11,E12,	200W	26, 32 or 42W*	35, 50, 70, 100W*
53,54,55,	E13,E18A,E19,			
57,58,59,	E20,E21,E22,	* See back cover for remote ballasts		
60,61,62,	E23,E24,E25	**	Available only on A	.807

A814

63

Available only on A807

\*\*\* For use with HID

2

10W

**CBC-Back Plate Cover** 

SQ-Square Backplate

FRT3-Frosted Tempered\*\*\*

PRT3-Prismatic Tempered\*\*\*

PR3-Prismatic 3"