APPLICATION FOR **URBAN DESIGN COMMISSION REVIEW AND APPROVAL**

AGENDA ITEM	I #
Project #	

DATE SUBMITTED: 8.30.11	Action Requested Informational Presentation	
UDC MEETING DATE: 9.21.11	Initial Approval and/or Recommendation Final Approval and/or Recommendation	
PROJECT ADDRESS: 2501 W. Beltline Hu	γ.	
ALDERMANIC DISTRICT:	•	
OWNER/DEVELOPER (Partners and/or Principals) Mortenson Investment Group 2001 Rolling	ARCHITECT/DESIGNER/OR AGENT: Gvant Signs	
3001 W. Beltline Huy. Madison, WI 53713	Mc Favland W 53558	
CONTACT PERSON: Enic Marty	1 (C) DIO (CADO)	
Address: 5119 Terminal Dr.		
	3498	
Phone: 838.7794		
Fax: \$38.7798		
E-mail address: <u>emarty@signfroducto</u>	chs.com	
TYPE OF PROJECT:		
(See Section A for:)		
Planned Unit Development (PUD) General Development Plan (GDP)	K	
Specific Implementation Plan (SIP)		
Planned Community Development (PCD)		
General Development Plan (GDP)		
Specific Implementation Plan (SIP)		
Planned Residential Development (PRD) New Construction or Exterior Remodeling in an Urban Design District * (A public hearing is required as		
well as a fee)		
School, Public Building or Space (Fee may be re-		
New Construction or Addition to or Remodeling of a Retail, Hotel or Motel Building Exceeding 40,000		
Sq. Ft. Planned Commercial Site		
(See Section B for:) New Construction or Exterior Remodeling in C4	District (Fee required)	
(See Section C for:) R.P.S.M. Parking Variance (Fee required)		
(See Section D for:)		
Comprehensive Design Review* (Fee required) Street Graphics Variance* (Fee required)		
Other		
Public Hearing Required (Submission Deadline 3 Week	s in Advance of Meeting Date)	

Where fees are required (as noted above) they apply with the first submittal for either initial or final approval of a project.

August 30, 2011 Urban Design Committee City of Madison

RE: The Egg & I Blade Signage - Comprehensive Design Review

Dear committee,

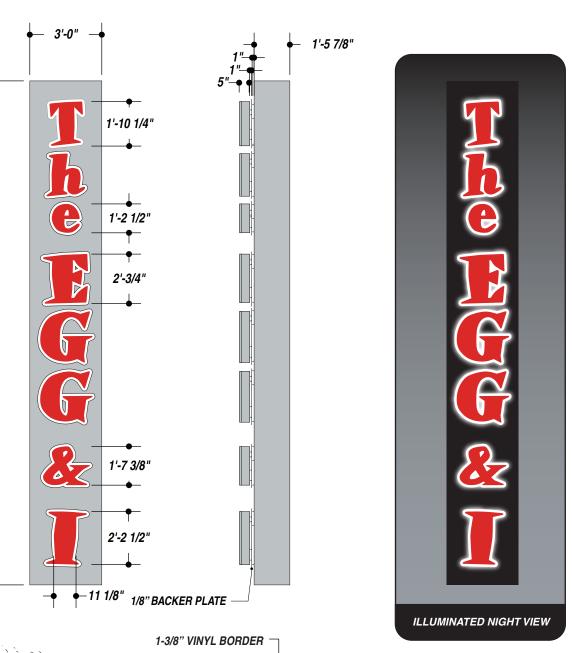
Attached is a proposed blade sign design for The Egg & I restaurant at 2501 W. Beltline Highway.

This application is to request an amendment to the existing sign plan at Arbor Gate, 2501 W. Beltline Highway. Currently, the Arbor Gate sign plan does not allow a blade sign for the restaurant tenant on the east elevation. We are seeking an amendment to allow a vertical blade sign for the restaurant tenant located on the east elevation. This sign will be identical in style & size as the west elevation vertical blade sign. (Bonfyre)

We are seeking final approval on this sign plan amendment. Thank you for your consideration.

Eric Marty

Grant Signs







JOB DESCRIPTION

S/F HALO-LIT AND FACE-LIT EXTERIOR CHANNEL LETTERS W/ CABINET

CHANNEL LETTER SPECS:

- -2793 RED ACRYLIC FACES
- -CLEAR ACRYLIC BACKS
- -5" RETURNS PAINTED AKZO NOBEL 355A2
- -1" CHROME TRIM CAP
- -ILLUMINATE W/ WHITE LEDs

CHANNEL LETTERS ARE STOOD OFF FROM PLATE 1" AND PLATE IS STOOD OFF FROM RACEWAY 1"

BACKER PLATE IS 1/8" PAINTED ALUMINUM W/ 1-3/8" WHITE VINYL BORDER.

FABRICATE CABINET/RACEWAY FROM ALUMINUM ANGLE AND SHEET. PAINT TO MATCH AKZO NOBEL 355A2.

FLUSH MOUNT TO BUILDING FASCIA WITH ANCHORS OR THRU-BOLTS CENTER SIGN HORIZONTALLY ON FASCIA

R2: 07.05.11 • WTD • CHANGED FACES TO RED ACRYLIC.

07.20.11 WTD CHANGED TO CHROME TRIME CAP.

R1: 06.30.11 • WTD • CHANGED BLACK BORDER TO WHITE.

7725-10 WHITE (VINYL)

AKZO NOBEL 355A2 (PAINT)

TOTAL SQ. FT. OF SIGNAGE: 63 sq. ft.

TOP VIEW

VIEWING DISTANCE OF PRIMARY SIGN COPY : 630 ft.

BACKER PLATE FACE DETAIL

2'-1'

21'-0"

LL FLUORESCENT LAMPS WILL BE T12-CW-HO LAMPS. ALL BALLASTS WILL BE COLD START ALL-WEATHER BALLASTS. ALL NEON TRANSFORMERS WILL BE BY OTHERS. INISH

THIS IS AN ORIGINAL COMPUTER GENERATED COLOR PRINT. COLORS REPRESENTED ON THIS PRINT MAY NOT MATCH THE PMS CHIP, VINYL OR PAINT COLORS EXACTLY. IT IS TO BE VIEWED AS A REPRESENTATION ONLY. ALL DESIGNS & SPECIFICATIONS ARE THE SOLE PROPERTY OF SIGN PRODUCTIONS, INC.
THEY ARE ONLY FOR THE CUSTOMERS USE IN CONNECTION WITH A PROPOSED PROJECT. ARTWORK AND PRINTED MATERIAL ARE NOT TO BE USED BY ANYONE OUTSIDE OF YOUR ORGANIZATION, NOR IS IT TO BE REPRODUCED, COPIED OR EXHIBITED IN ANY FORM WITHOUT THE CONSENT OF SIGN PRODUCTIONS, INC.

(C) COPYRIGHT 2010 BY GRANT SIGNS.

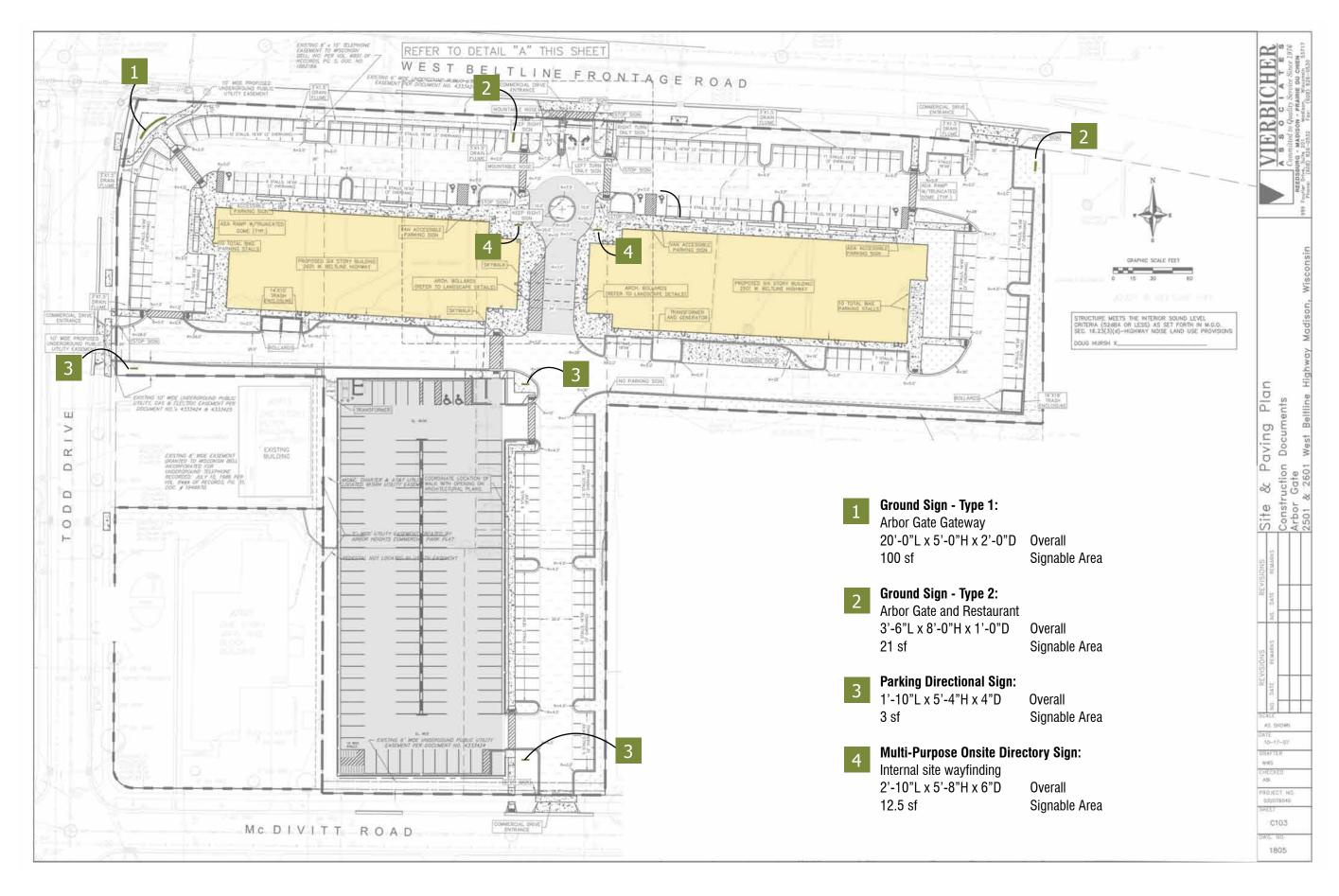
5119 - Terminal Dr. McFarland, Wisconsin 53558 • 608-838-7794

FILE NAME 27155-01-3 DATE 06.15.11 SCALE 1/4"= 1' JOB NAME THE EGG & I LOCATION <u>2501 BELTLINE HWY. SUITE 111, MADISON, WI</u> DRAWN BY WTD SALESMAN <u>ERIC MARTY</u>

AUTHORIZED SIGNATURE



Comprehensive Signage Package



Signage Site Plan

Ground Sign - Type 1

Quantity: 1

Signable Area: 100 sf

Materials:

- Rough cut stone base in color similar to the limestone used in the building
- Individually constructed LED-illuminated letters and logo

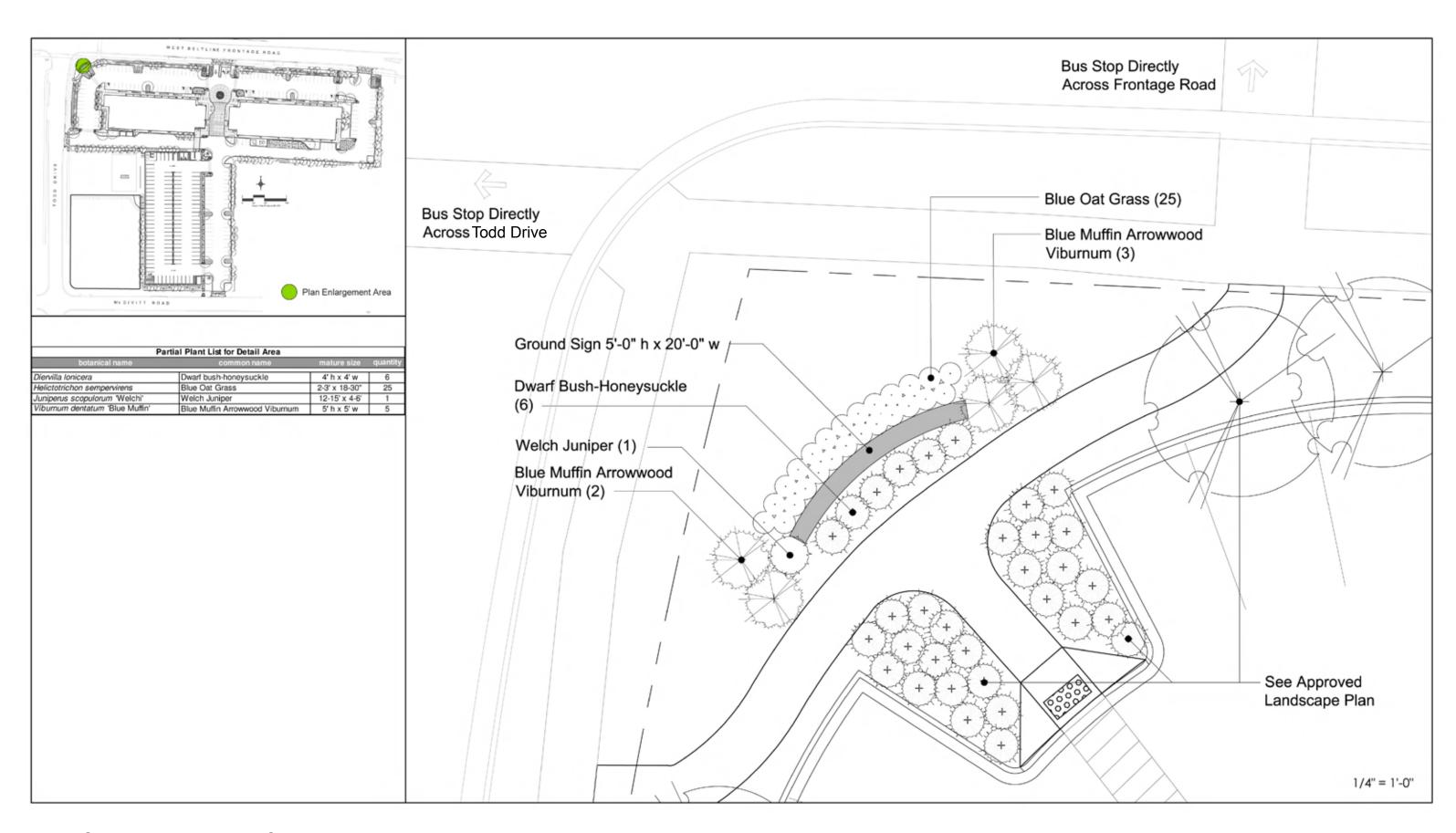




Arbor Gate Development, LLC

Ground Sign - Type 1

July 24, 2008



Ground Sign - Type 1 - Landscape Detail

Ground Sign - Type 2

Quantity: 2

Signable Area: 21 sf

Materials:

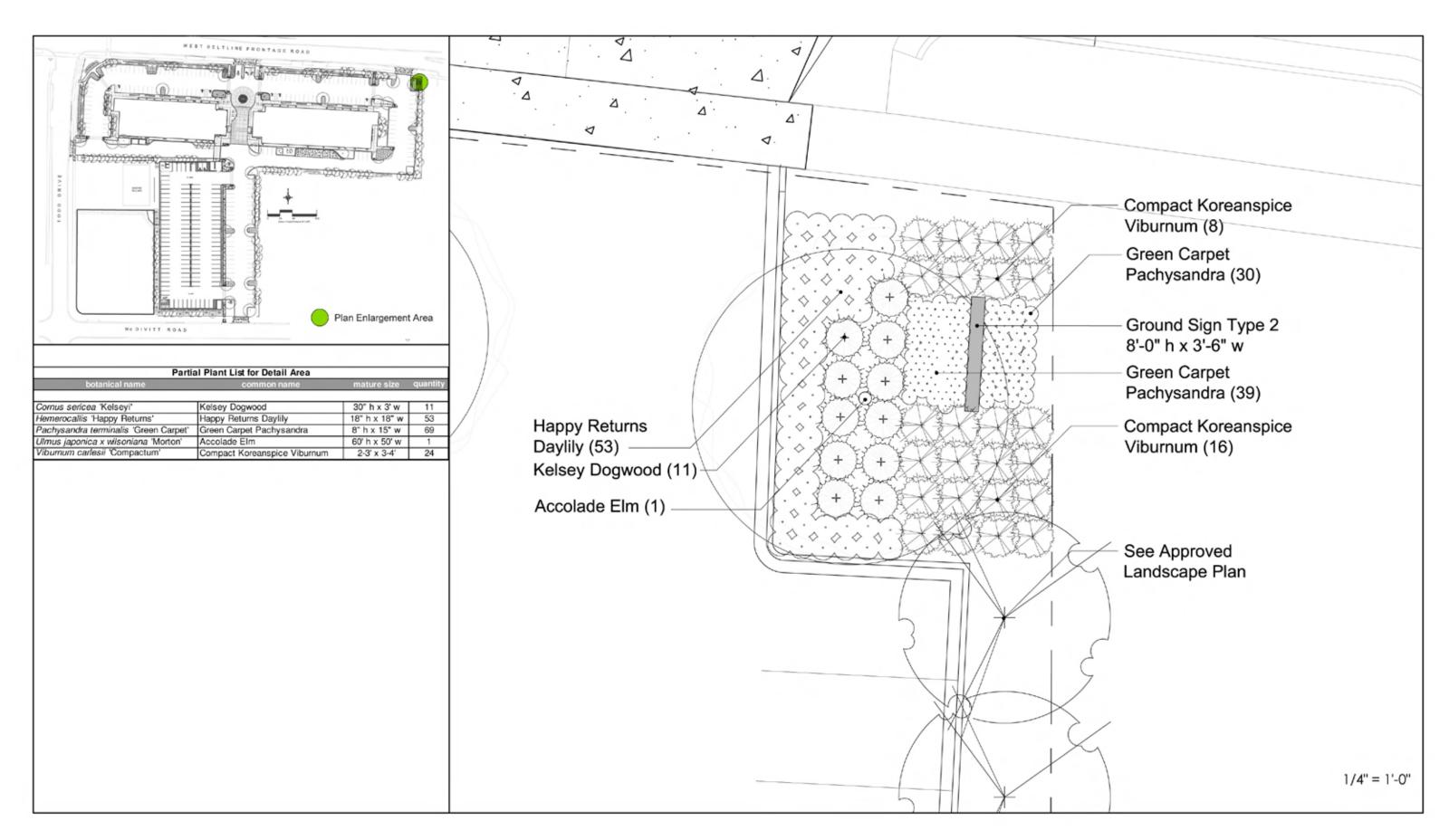
- Rough cut stone base in color similar to the limestone used in the building
- Individually constructed LED-illuminated letters and logo
- Resinous wood panel sign face



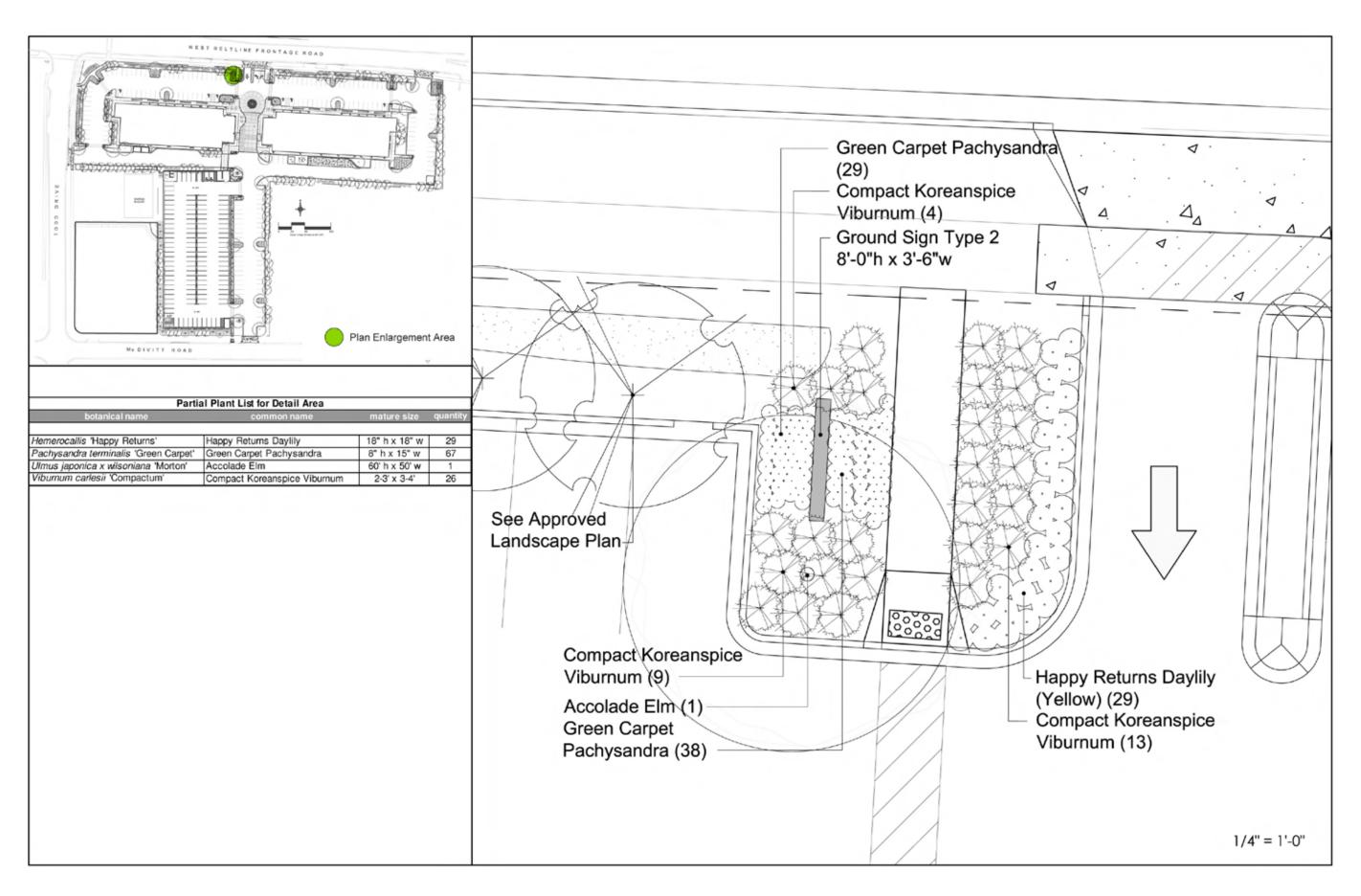


Arbor Gate Development, LLC

Ground Sign - Type 2



Ground Sign - Type 2 - East Landscape Detail



Arbor Gate Development, LLC

Ground Sign - Type 2 - Central Landscape Detail

Parking Directional Sign

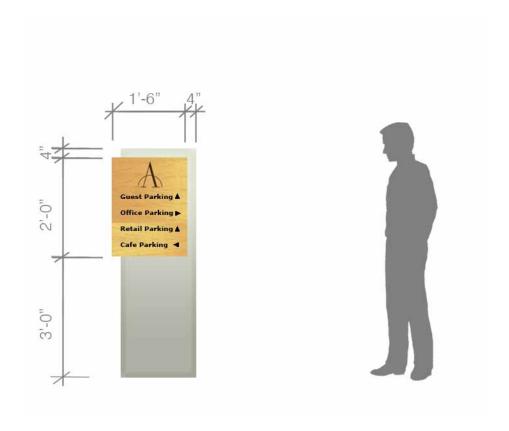
Quantity: 3

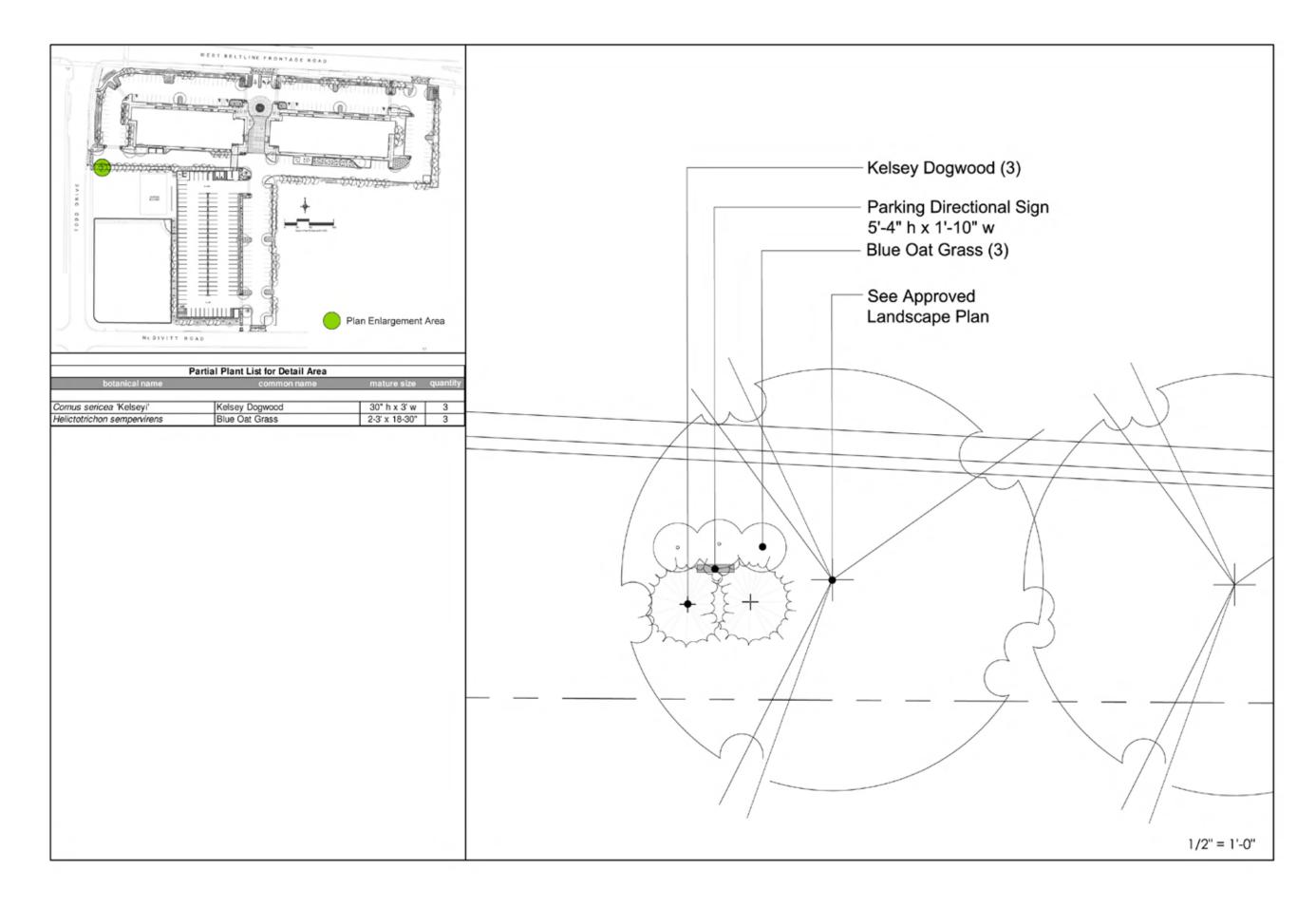
Signable Area: 3 sf

Materials:

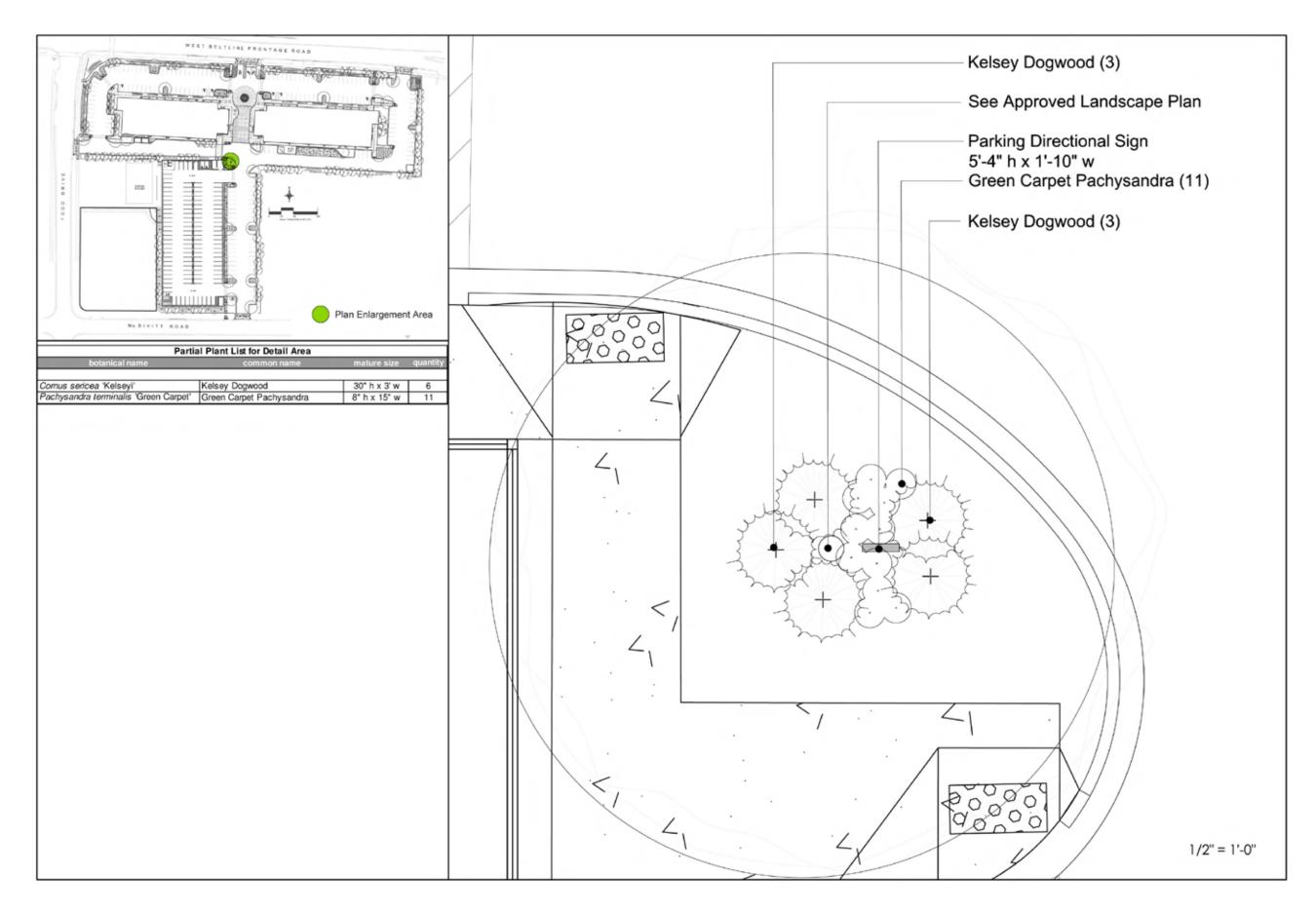
• Resinous wood and metal sign case

Vinyl or metal lettering and logo

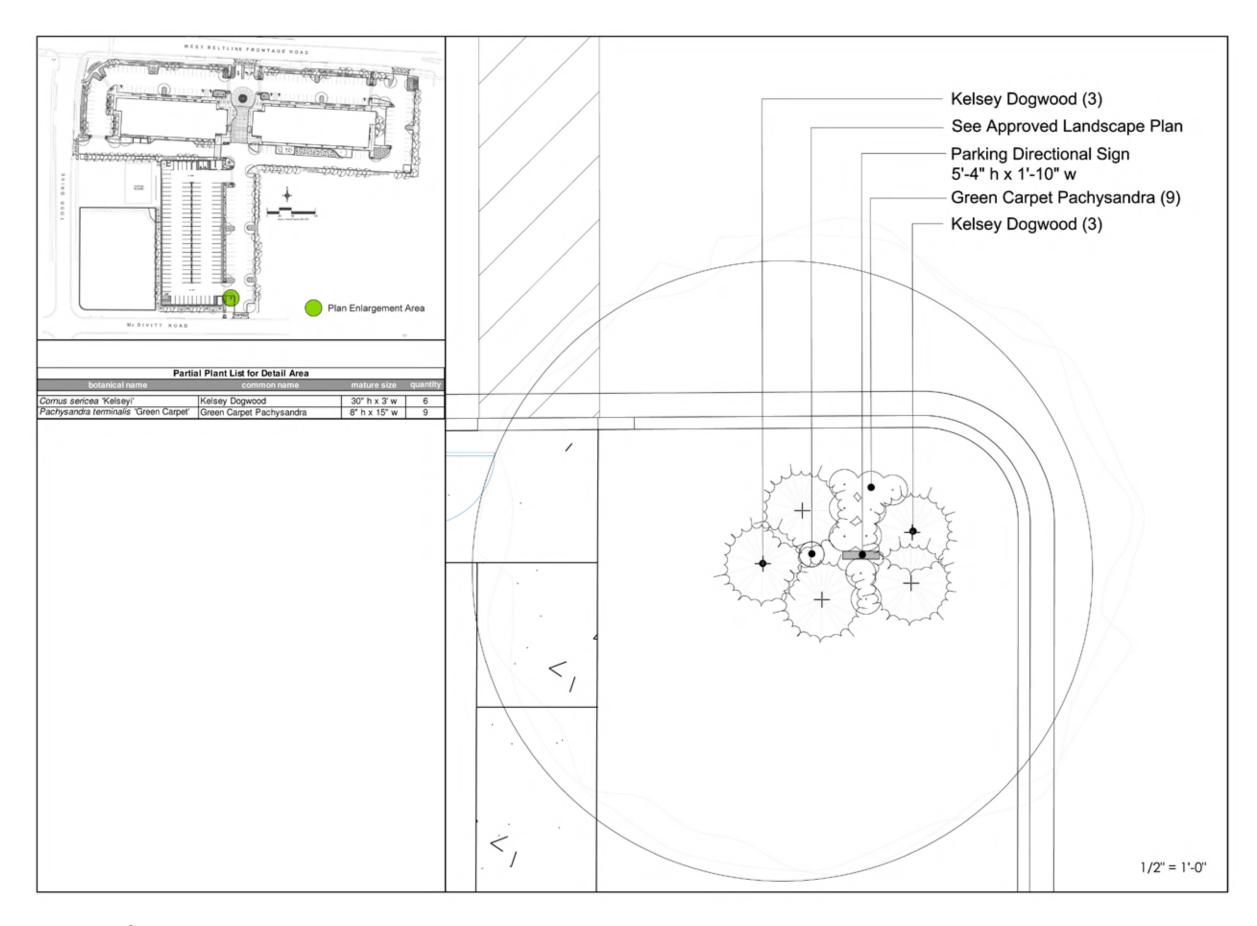




July 24, 2008



Arbor Gate Development, LLC



Arbor Gate Development, LLC

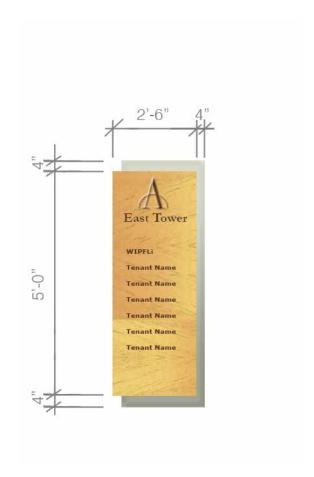
Multi-Purpose Onsite Directory Sign

Quantity: 2

Signable Area: 12.5 sf

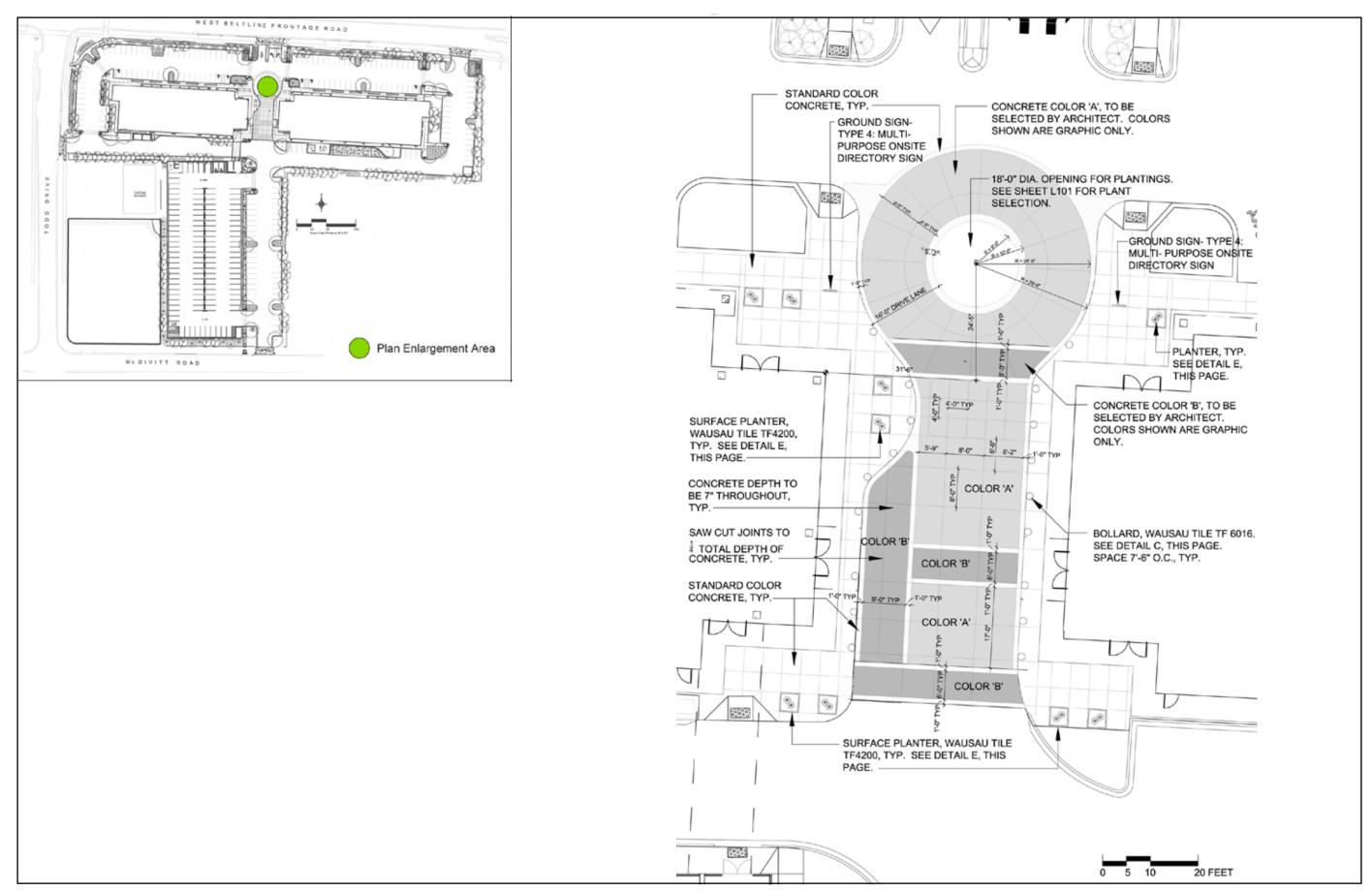
Materials:

- Resinous wood and metal sign case
- Vinyl or metal lettering and logo





July 24, 2008



Arbor Gate Development, LLC

Ground Sign - Type 4 - Courtyard Landscape Detail

Building Identification Signs

10"H dimensional metal letters located above lobby doors at each tower. Color shall match window mullions.

- · East Tower text shall read: 2501 East
- West Tower text shall read: 2601 West

Anchor Tenant Signs

- The permitted maximum gross area of the anchor tenant signs is eight feet (8'-0") high by thirty-three feet (33'-0") wide (264 SF - 40% of the possible signable area).
- Signs will be composed of individually-constructed illuminated letters and logo graphics.
- Letter faces must be 3/16" Plexiglas or equivalent material. Letters are to be made of minimum 0.090 aluminum backs and 0.063 aluminum returns with a painted finish to match sign face, trimmed with one (3/4") Jewelite trim cap around the Plexiglas edge. All aluminum surfaces inside the letters shall be painted high gloss white. Illumination will be provided using fluorescent and/or LED lighting.
- Baseline for sign is to be horizontal and in line with the horizontal designated signage area.
- Tenant may use corporate colors but must submit color faces of sign to be approved by landlord to ensure harmonious overall appearance of signage on building facade.

Secondary Tenant Signs

- The permitted maximum number of secondary tenant signs in the stone signage band of the East Tower is three: two on the north and one on the east, as shown.
- The permitted maximum number of secondary tenant signs in the stone signage band of the West Tower is three: two on the north and one on the east, as shown.
- The permitted maximum gross area of each secondary tenant sign is two feet six inches (2'-6") high by twenty-six feet (26'-0") wide (65 SF).
- Signs will be composed of individually-constructed illuminated letters and/ or logo/corporate identity element(s). Logo/corporate identity element(s) shall comprise no more than thirty percent (30%) of the allowable secondary tenant signage area.
- Secondary tenant signs may be either a 'dark pewter' color or black.
- Colored logo elements are allowed as administratively approved by the Secretary of the Urban Design Commission with any appeal requiring formal consideration by the Urban Design Commission.
- Letter and/or logo/corporate identity element sidewalls shall be fabricated 3" deep.
- Letter and/or logo/corporate identity element faces must match sidewalls.
- Tenant must submit color faces of sign to be approved by landlord to ensure harmonious overall appearance of signage on building facade.
- Letters and/or logo/corporate identity element(s) shall have clear lexan backs and shall be backlit using either white or corporate color LED.
- Letters and/or logo/corporate identity element(s) shall project 2 ½" from face of building.
- Signs shall be aligned with and located on the stone signage band as indicated.

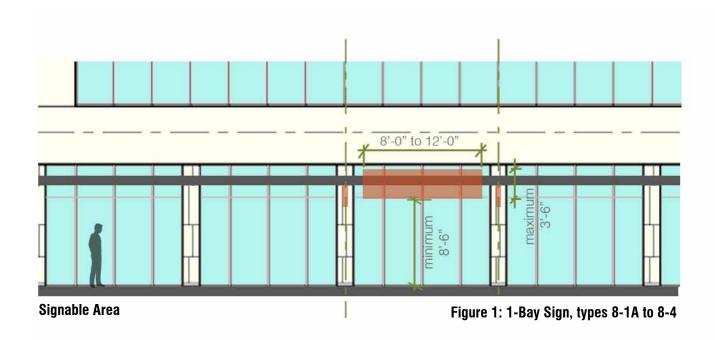
See Retail **Signage Options**

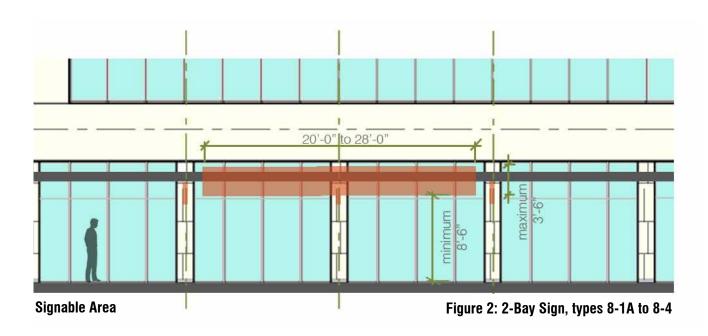
'Retail Parking Only' Signs

'Retail Parking Only' signs shall be 12"W x 9"H resinous panels with vinyl letters affixed to every other column at 36" above the sidewalk.



Arbor Gate Development, LLC





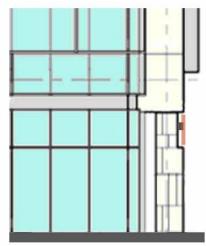
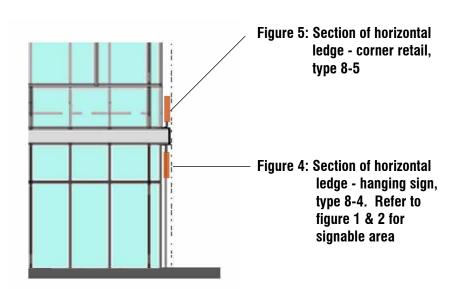


Figure 3: Section of retail signage placement, types 8-1A to 8-3





Type 8-1A: Individual letters, no logo

Individual, internally LED-lit letters, no logo: Letters must have metal sides and back with the same finish and must have a minimum depth of 6".



Type 8-2A: Box sign, no logo

Box sign: A single, internally fluorescent or LED-lit, metal box on all sides with die cut letters. Shape of box may be rectangular, but more unique shapes are encouraged. Sign must appear monolithic and have the same finish on the front, sides, and back. Box must have a minimum depth of 6". Of all allowable options, this style is the least encouraged.



Type 8-1B: Individual letters, with individual logo Individual, internally LED-lit letters, with individual internally LED-lit logo: Logo must be formed to logo's specific shape. Letters and logo must have metal sides and back with the same finish and must have a minimum

depth of 6".



Type 8-2B: Box sign, with logo

Box sign: A single, internally fluorescent or LED-lit, metal box on all sides with die cut letters and logo die cut to logo's specific shape. Shape of box may be rectangular, but more unique shapes are encouraged. Sign must appear monolithic and have the same finish on the front, sides, and back. Box must have a minimum depth of 6".



Type 8-2C: Multiple box signs

Multiple box signs: Two internally fluorescent or LED-lit, metal-clad boxes (all sides). One with die cut letters and second with logo die cut to logo's specific shape. Shape of boxes may be rectangular, but more unique shapes are encouraged. Sign must appear monolithic and have the same finish on the front, sides, and back. Boxes must have a minimum depth of 6".

Arbor Gate Development, LLC

Retail Signage Options





Type 8-3: Hybrid sign

Hybrid sign: A single, internally fluorescent or LED-lit, metal box on all sides with die cut letters and logo die cut to logo's specific shape. Additionally, some or all of the letters and/or logo may extend beyond the limits of the box' perimeter. Shape of box may be rectangular, but more unique shapes are encouraged. Box must have a minimum depth of 6" and projecting letters and/or logo must be internally lit and protrude 4" minimum additionally in front of metal box. Box portion of sign must appear monolithic and have the same finish on the front, sides, and back.

Type 8-4: Hanging sign

Unique to the East Tower, retail signs for tenant space between the colonnade zones shall follow the guidelines for colonnade zone retail sign types 8-1A through 8-3, as noted above. Additionally, attachment below the horizontal shelf must be metal. shall not move, and must use 100% concealed fasteners.



Level 1 100' - 0" Type 8-6: Projecting blade signs

Type 8-5: Corner restaurant sign

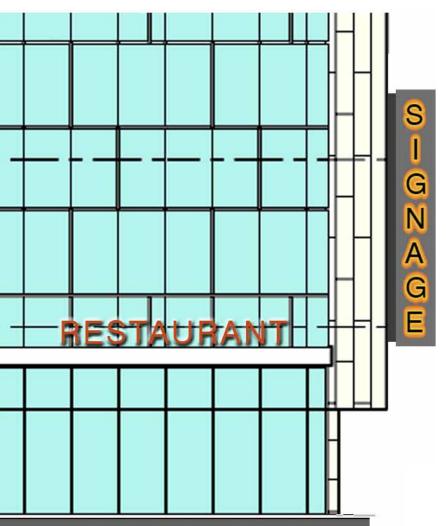
Individual, internally LED-lit letters, with individual internally LED-lit logo. Logo must be formed to logo's specific shape. Letters and logo must have metal sides and back with the same finish and must have a minimum depth of 6". Letters shall be located above the horizontal ledge at the outside corner of either tower.



additions:

Approved blade sign concepts are the same as the building signage concepts above with the following

- 1. Blade sign may be internally fluorescent or LED-lit
- 2. Blade sign may include tenant's logo/corporate identity element
- 3. Blade sign may be single- or double-sided
- 4. All sides of blade sign must be metal and be finished to match the tenant's building signage or the approved building standard finish
- 5. The permitted maximum face size of the blade sign is three feet (3') wide by twenty-one feet (21') high
- 6. Blade sign may be oriented from 45 degrees (diagonal) to 90 degrees (perpendicular) to the major façade of the building and must be a minimum twelve inches (12") deep
- 7. Blade signage within this location on the building requires administrative approval by the Secretary of the Urban Design Commission with any appeal requiring formal approval by the Urban Design Commission.



Arbor Gate Development, LLC

Office: Examples of anchor and secondary tenant signage - secondary tenant signs to be backlit











Site: Example of ground placement of multi-purpose onsite directory



Retail: Examples of retail signage at retail signage band





Arbor Gate Development, LLC Signage Examples