APPLICATION FOR URBAN DESIGN COMMISSION REVIEW AND APPROVAL

| AGENDA | ITEM # | |
|---------------|--------|-----|
| Project #_ | | |
| | 3-12 | -10 |

| DATE SUBMITTED: <u>4-29-10</u> UDC MEETING DATE: <u>5-5-10</u> | Informational Presentation Initial Approval and/or Recommendation Final Approval and/or Recommendation |
|---|--|
| PROJECT ADDRESS: VFW - 4622 ALDERMANIC DISTRICT: 1 | DUTCHMILL RD. MADISON, WIT. |
| OWNER DEVELOPER (Partners and/or Principa | als) ARCHITECT DESIGNER OR AGENT: |
| VFW - JOE ELLIS | ALL CONSTRUCTION & DESIGN, INC. |
| 30 COTTAGE GROVE RD | P.O. Box 246 |
| MADISON, W.T. 53716 | |
| CONTACT PERSON: STEVEN R. | RING |
| well as a fee) School, Public Building or Space (Fee may) | n an Urban Design District * (A public hearing is required as |
| New Construction or Exterior Remodeling in | n C4 District (Fee required) |
| (See Section C for:) R.P.S.M. Parking Variance (Fee required) | |
| (See Section D for:) Comprehensive Design Review* (Fee required) Street Graphics Variance* (Fee required) | red) |
| Other | _ |
| *Public Hearing Required (Submission Deadline 3 V | Weeks in Advance of Meeting Date) |
| YY75 C | , |

Where fees are required (as noted above) they apply with the first submittal for either initial or final approval of a project.

Bing Maps

My Notes

FREE! Use Bing 411 to find movies, businesses & more: 800-BING-411

SITE PLAN # 4





4

Bird's eye view maps can't be printed, so another map view has been substituted.

Bing Maps

My Notes

FREE! Use Bing 411 to find movies, businesses & more: 800-BING-411

SITE PLAN # 2





1

Bird's eye view maps can't be printed, so another map view has been substituted.



P.O. Box 246 Cottage Grove, WI 53527 608-839-4440 Office 608-839-4448 Fax

www.allconstruct.net

VFW 4622 Dutch Mill Road Madison, WI

April 29, 2010

| Original Submittal | Asphalt | Concrete |
|---|-----------------|------------|
| 1. Bldg. Parallel w/Dutch Mill Rd. | 612 sy's | 613 sf |
| 2. Revised w/Ped. Walk | 514 sy's | 655 sf |
| Original Alt. Submittal | | |
| 3. Bldg. Perpendicular w/Dutch Mill Rd. | 724 sy's | 796 sf |
| 4. Revised w/Ped. Walk | 667 sy's | 887 sf |
| Site Plan 4 vs. 2 | 2 = <153 sy's > | < 232 sf > |
| Impervious – with-in Prop. Lines | | |
| #2 Site Plan | | |

| Total Lot Area | 14,500 sf |
|----------------|--------------|
| Building | < 2,380 sf > |
| Asphalt | < 4,626 sf > |

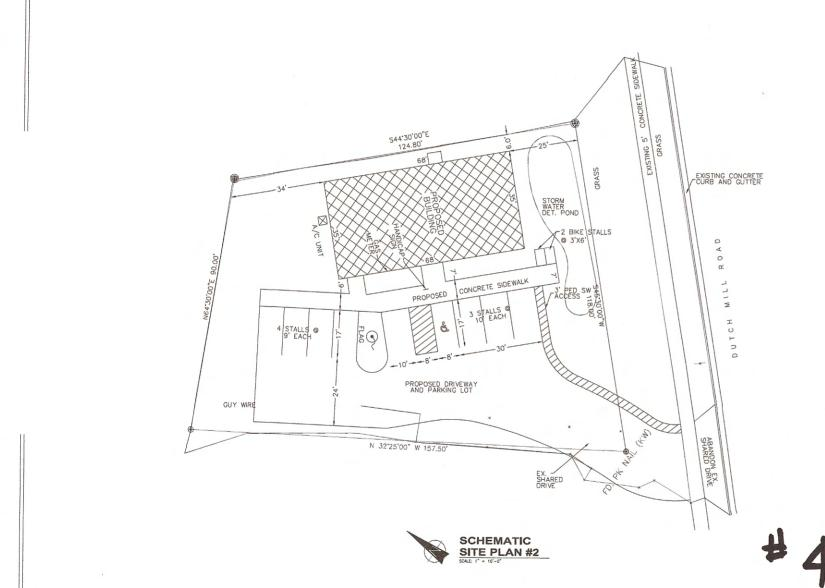
Concrete < 655 sf >

6,839 Green Space 47%

#4 Site Plan

Total Lot Area 14,500 sf
Building < 2,380 sf>
Asphalt < 5,193 sf>
Concrete < 887 sf>

6,040 Green Space 42%



ALL CONSTRUCTION

4916 TRIANGLE STR. McFARLAND, WI 533558

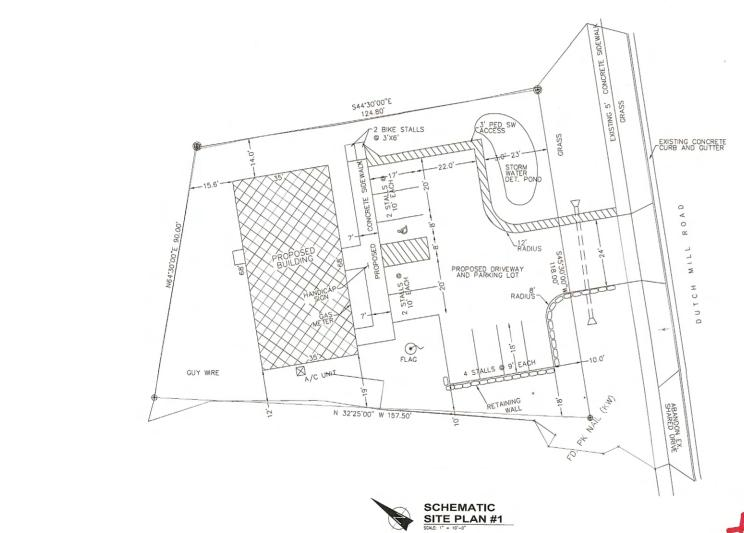
Phone: 608.838.8830 Fax: 608.838.6860 www.allconstruct.net

VETERANS OF FOREIGN WARS
V STATE HEADQUARTERS
4622 DUTCH MILL ROAD
MADISON, WSCONSIN NEW

SHEET TITLE SITE PLAN REVISIONS

PROJECT DATA 4-28-2010

10-002 SHEET NUMBER:



CONSTRUCTION
& DESIGN, INC

4916 TRIANGLE STR.
McFARLAND, VII
533558

Phone: 608.838.8830 Fax: 608.838.6860 www.allconstruct.net

VETERANS OF FOREIGN WARS

V STATE HEADQUARTERS

4622 DUTCH MILL ROAD

MADISON, WISCONSIN NEW

SHEET TITLE SITE PLAN REVISIONS

PROJECT DATA

4 PREV. APPROVED

VFW STATE HEADQUARTERS

MADISON, WI

DESIGN PIRMs.
MORPH DESIGNS
CONTACT: ROGER SCHREGAROUS W10953 DEAD END ROAD WALIPLAN BY 539CS

SUPERVISING PROFESSIONAL-KURT M-GULLOCH, ARCHITECT 6954 FORSETH COURT WEST BEND, WI 53090

P.O. BOX 1623 4676 COTTAGE GROVE ROAD

GENERAL CONTRACTOR: ALL CONSTRUCTION # DESIGN INC. CONTACT: STEVE RING 4619 TRIANGLE STREET McFARLAND, WI 53558

GENERAL BUILDING SPECIFICATIONS:

SINCE PRIVATES THE ALL STREAMS THAN SHALL SELECTION TO CONTROL TO CONTROL AND CONTROL TO CONTROL TO

STE UTUINDS ALL UTUTOS SPINL DE MISTALLO PER INCUSTRY STANDARDS. MAJERISANTARY JAD STORM SENDR SHALL DE INSTALLED PER MINARAND EPIDIN CATOR I CR. SINER, AND MATER CONCERNICION MINISCONDRY.

ROOF INFLOAD 20 PSF BASIG ROOF DEAD LOAD 20 PSF

CONCRET.

SPECIAL AND COMMISSIONAL OF ALL CAST HE PLACE CONCRETE WORK SPAIL CONTROL TO A ID 318 AND DESTRUMBBRISHMENT OF ALL CAST HE PLACE CONCRET. WITH CASH CONTROL WITH A MID AND THE PLACE CONTROL

NATINEL ISTITUTES, CONTON KOPE WEEP HOLES AT BOTTOM COURSE OF SLOCK, ABOVE UNITED AND BOND BEAMS AT 52" ON CENTER OR AS INDICATED ON THE DRAWNIGS.

ALL EVERTOR CONCRETE MACONEY SUPFLATES SHALL BE SEALED WITHING COASE TAXINS OF OUI-SIDE WHITE RETRIEVER WITHOUT SEALER WITHOUT SHALL BE AND THE CREATIONS OF THE CREATIONS OF THE CREATION OF

SPECTIONS STEEL PROBLEMS OF THE PER PROPRIES AS STEEL OF THE PER PROPRIES AS STEEL A

CR INDUSTRY SHALL BE CONCIDE AND SERVED AS RECEASED AS FEBRUAL ELAND SECTION WITH SHALL BLACK ELEGIST MAJOR STRUCKED AS A STRUCK BLACK SHALL BLACK SHA

BOARD

ALL DESCRIPTION AND THE STORMERSHIP OF THE AGE
ALL DESCRIPTION AND THE STORMERSHIP OF THE AGE
MINDS PROMOTED THE CARDIN A PROMOTED ONE BOOKED AND SPACES, SAME SHALL DESCRIPTION AND THE WALL ABLICHED

THE FROM A PROMOTED THE STORMERSHIP OF THE AGE AND THE CARD. AND THE WALL ABLICHED

THE FROM A PROMOTED THE STORMERSHIP OF THE AGE AND THE STORMERSHIP OF THE STORMERSHIP OF THE AGE AND THE AGE AN

THE CONSTRUCTION OF THE PROPERTY OF THE PROPER

PARAMONE SEX.

PARAMONE SEX.

SET THE SECOND SET THE CONTROL SET THE THAT HAS SECOND SECOND. SECOND SET ALL SHARPED FOR A SECOND SECOND

| SHEET INDEX | | | | |
|-------------|---|---|--|--|
| SHEET | DESCRIPTION | CITY SUBMITAL | | |
| G1.0 | TITLE SHEET, BUILDING DATA, GEN. BLDG. SPECS. | 2-25-10 | | |
| CIVIL | | | | |
| C1.0 | EXISTING SITE PLAN | 2-25-10 | | |
| C2.0 | SITE LAYOUT PLAN | 2-25-10 | | |
| C3.0 | GRADING AND ERGSION CONTROL PLAN | 2-25-10 | | |
| C4.0 | SITE DETAILS | 2-25-10 | | |
| L1.0 | LANDSCAPE PLAN | 2-25-10 | | |
| RCHITI | ECTURAL | 100000000000000000000000000000000000000 | | |
| A1.0 | MAIN LEVEL FLOOR PLAN | 2-25-10 | | |
| A2.0 | ELEVATIONS | 2-25-10 | | |
| A3.0 | BUILDING SECTION, 3d PERSPECTIVES | 2-25-10 | | |
| A4.0 | MISC, DETAILS | 2-25-10 | | |
| A5,0 | BUILDING SECTION, DETAILS | 2-25-10 | | |
| A6.0 | BUILDING DETAILS | 2-25-10 | | |
| TRUCT | URAL | | | |
| S1.0 | FOUNDATION PLAN | 2-25-10 | | |

PROJECT DATA:

BUILDING CODE

2006 INTERNATIONAL BUILDING CODE (IBC) 2006 INTERNATIONAL EXISTING BUILDING CODE (IEBC) 2003 AMERICAN NATIONAL STANDARDS (ICC/ANSI AT 17.1-2003)

NEW BUILDING FOOTPRINT: 2,380 saft

TOTAL BUILDING VOLUME IS UNDER 50,000 cuft

BUILDING DATA

COUNTY LOCATION: PROJECT TYPE: NEW FACILITY OCCUPANT LOAD 15 PEOPLE REQUIRED SEPARATION: UNSEPARATED USES

CONSTRUCTION CLASSIFICATION

HEW BUILDING: TYPE IIB - METAL FRAME W/ NON-COMBUSTIBLE INTERIOR FRAMING WITHOUT AUTOMATIC SPRINKLER SYSTEM

OCCUPANCY CLASSIFICATION

NEW BUILDING - B BUSINESS

PER IBC TABLE 1016.1 - 200 FT. DISTANCE

TOILETS

WOMENS I WE I IAV

LOCATION MAP:



4916 TRIANGLE STR. McFARLAND, WI

Phone: 608.838.8830 Fox: 508 838 6860 www.allconstruct.net

/ETERANS OF FOREIGN WARS

STATE HEADQUARTERS
4622 DUTCH MILL ROAD
MADISON, WISCONSIN

NEW

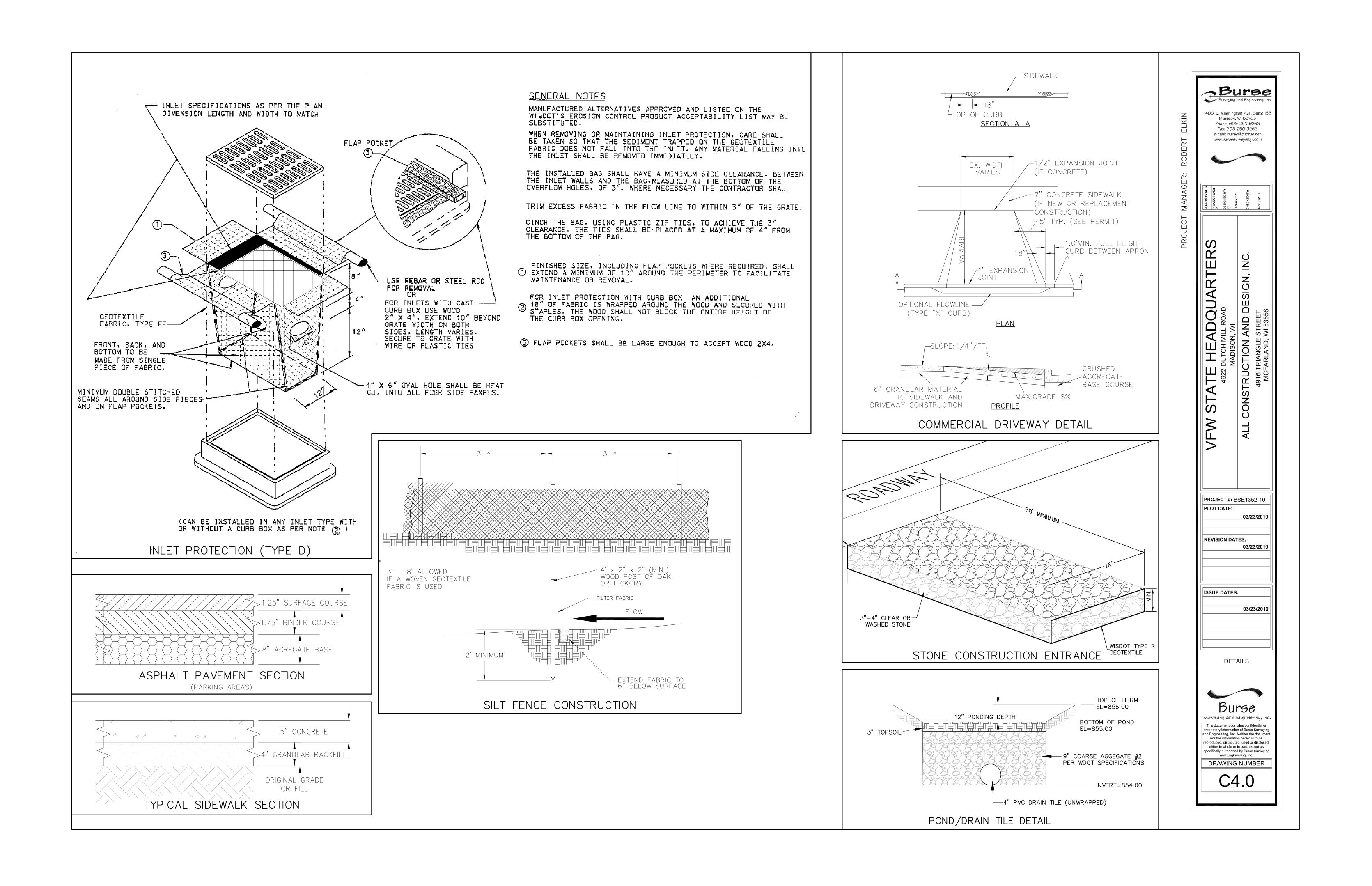
TITLE SHEET, BUILDING DAT

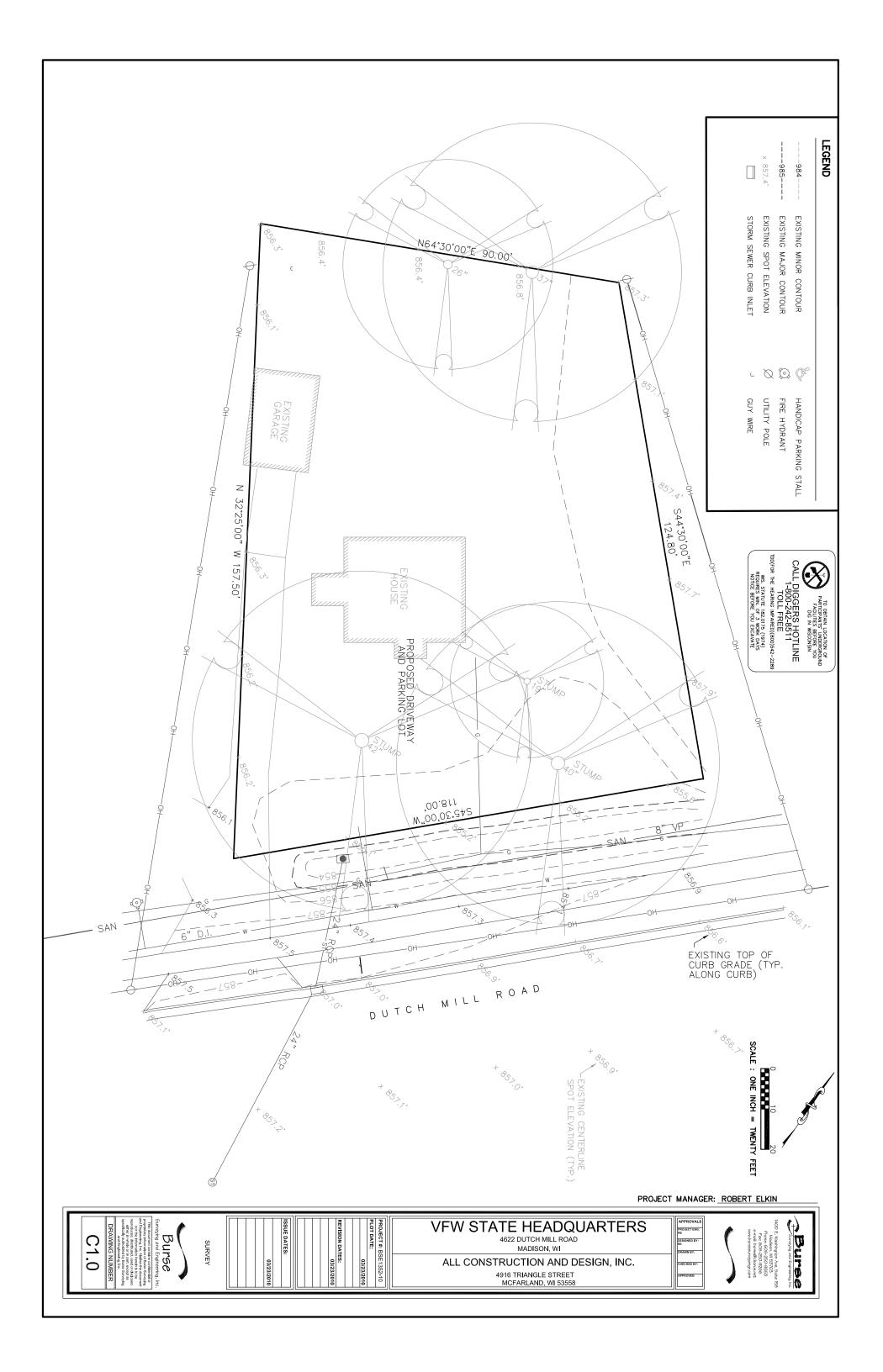
REVISIONS

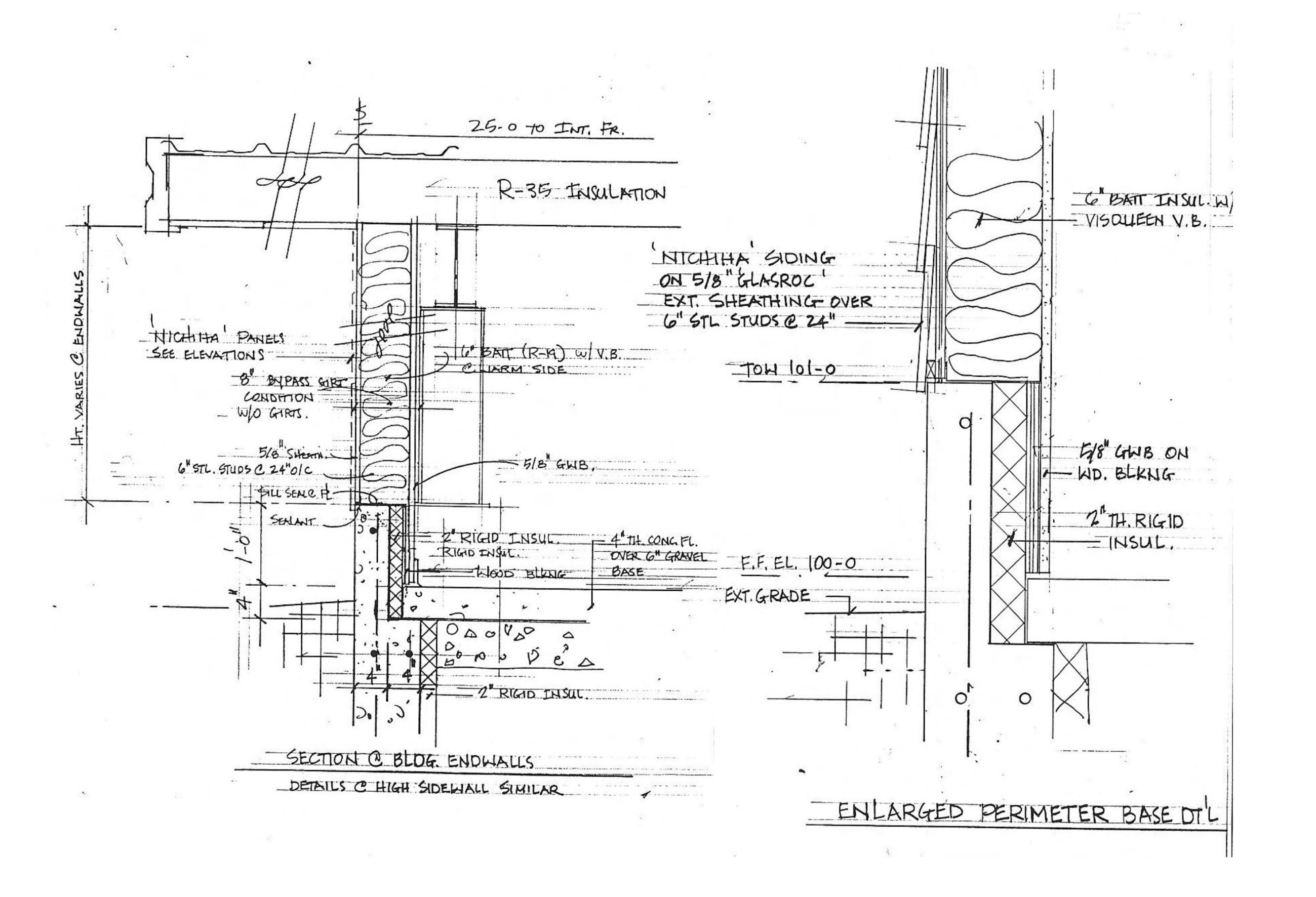
PROJECT DATA

2-25-2010 10-002

G1.0







CONSTRUCTION

4916 TRIANGLE STR. McFARLAND, WI 533558

Phone: 608.838.8830 Fax: 608.838.6860 www.allconstruct.net

DQUARTERS

4622 DUTCH MILL ROAD MADISON, WISCONSIN

SHEET TITLE

BUILDING DETAILS

DOOR & WINDOW

REVISIONS

2-25-10

PROJECT DATA

IOD

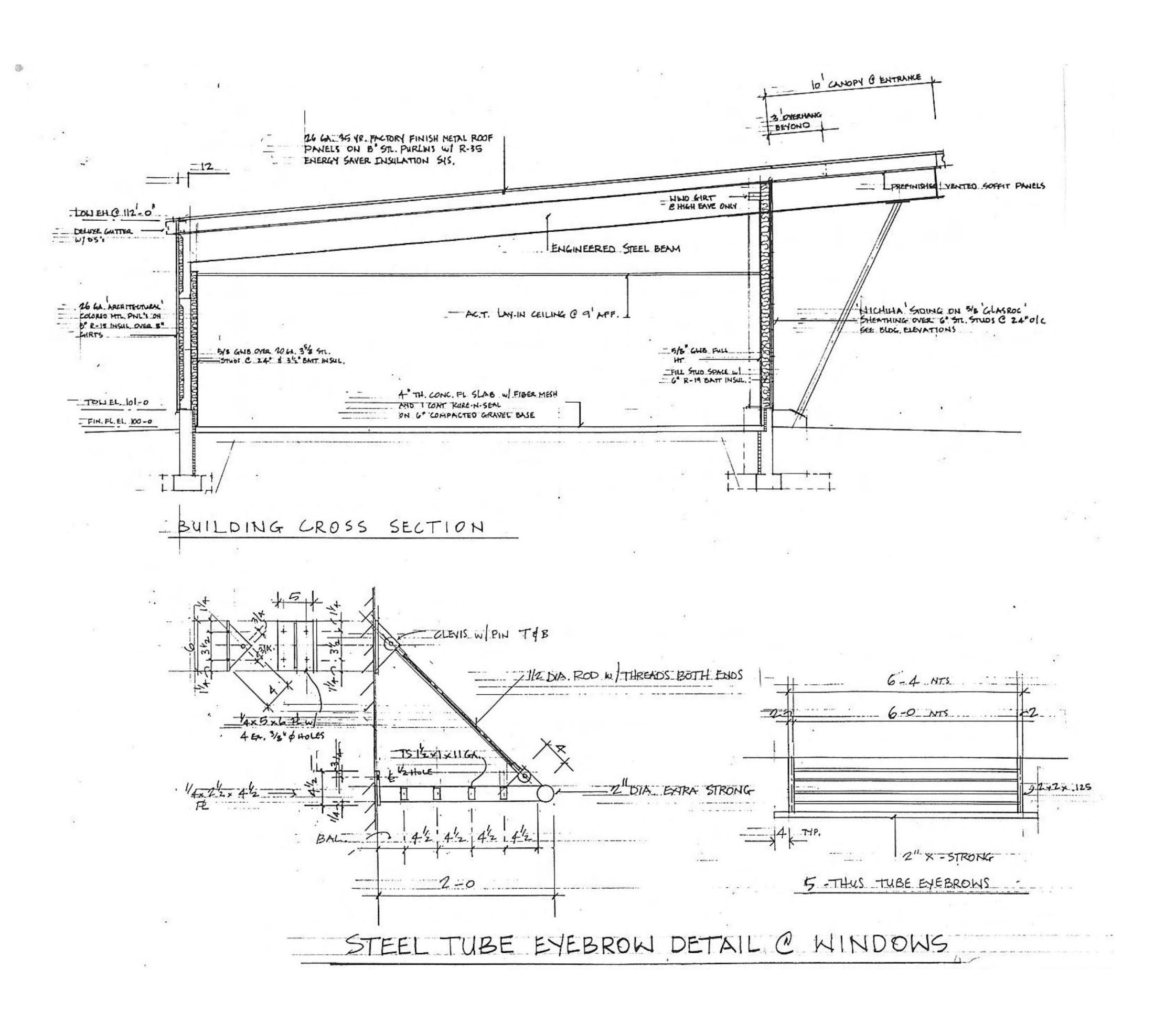
JOB NUMBER:

SHEET NUMBER:

A6.0

2-25-2010

10-002



CONSTRUCTION & DESIGN INC

4916 TRIANGLE STR.
McFARLAND, WI
533558

Phone: 608.838.8830 Fax: 608.838.6860 www.allconstruct.net

ADQUARTERS

MILL ROAD

FOREIGN WARS

VETERANS OF

4622 DUTCH MILL ROAD MADISON, WISCONSIN

SHEET TITLE

BUILDING SECTION, DETAILS

BUILDING DETAILS

REVISIONS

2-25-10

PROJECT DATA


DATE:

2-25-2010 JOB NUMBER: 10-002

SHEET NUMBER:

A5.0



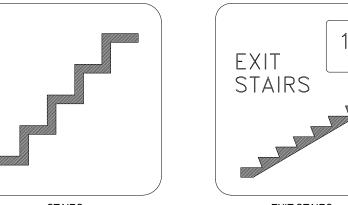


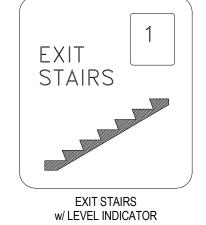




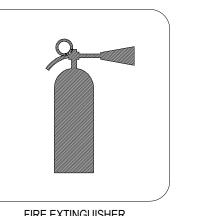
MEN'S RESTROOM w/ ACCESSIBLE FIXTURES

WOMEN'S RESTROOM w/ ACCESSIBLE FIXTURES

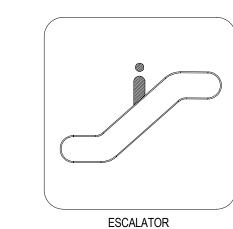







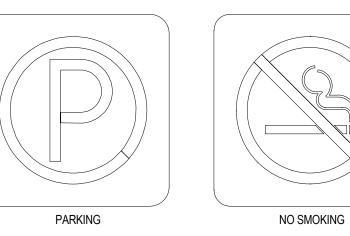


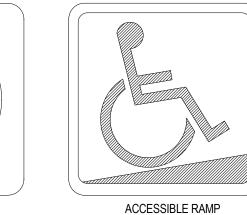
RESTROOMS





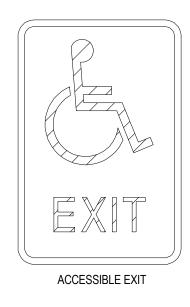










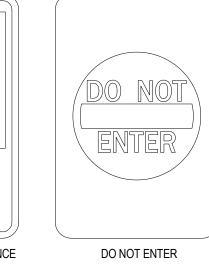








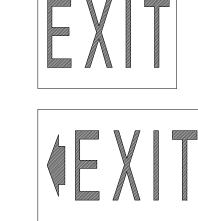








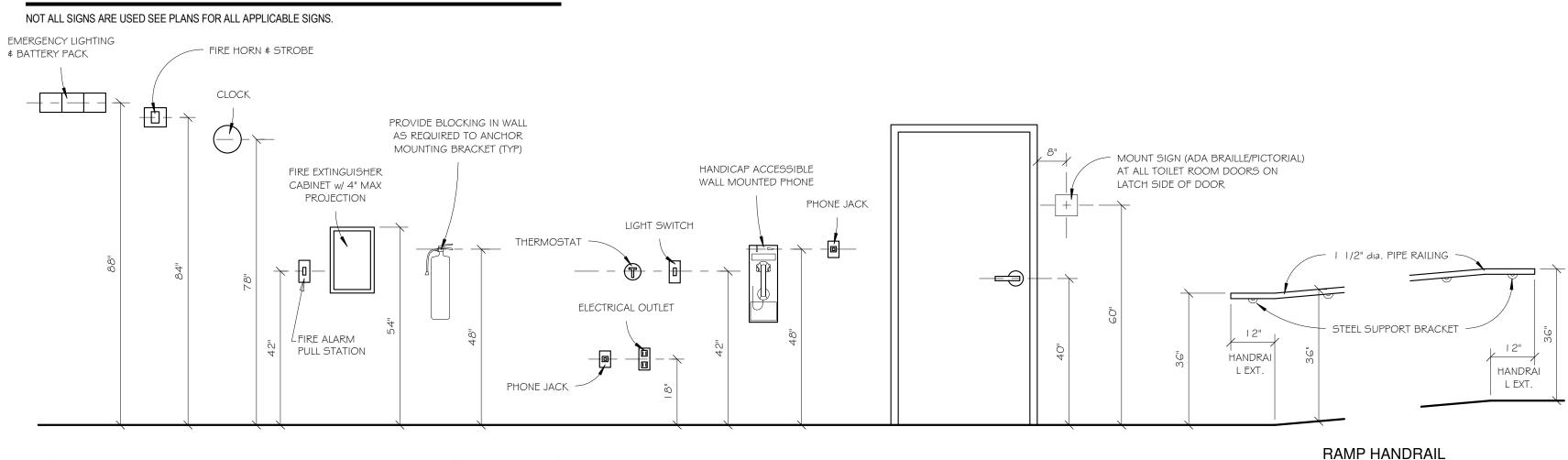
IN CASE OF FIRE

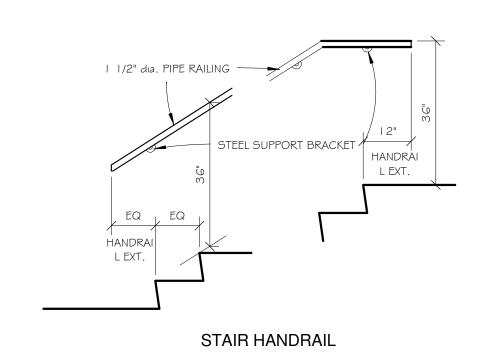


STANDARD EXIT SIGN

DO NOT USE ELEVATOR

TYPICAL PROJECT SIGNAGE





STANDARD MOUNTING HEIGHT NOTES: 1. ALL SIGNAGE SHALL MEET THE REQUIREMENTS OF ADA AND ANSI A117.1 2. SIGN SHALL BE MOUNTED WHERE INDICATED. WHERE THERE IS NO WALL SPACE ADJACENT TO LATCH SIDE OF DOOR, SIGN SHALL BE MOUNTED ON NEAREST ADJACENT WALL. 3. MOUNTING LOCATION FOR SIGNAGE SHALL BE SO THAT A PERSON MAY APPROACH WITHIN 3" OF SIGNAGE WITHOUT ENCOUNTERING PROTRUDING OBJECTS OR STANDING WITHIN THE SWING OF THE DOOR. 4. FACILITIES AND ELEMENTS REQUIRED TO BE IDENTIFIED AS ACCESSIBLE SHALL INCLUDE THE INTERNATIONAL SYMBOL OF ACCESSIBILITY. 5. CONTRACTOR SHALL PROVIDE FIRE TREATED WOOD BLOCKING IN DRYWALL PARTITIONS FOR MOUNTING OF WALL ATTACHED ITEMS INCLUDING, BUT NOT LIMITED TO: - CABINETS / SHELVING - ACCESSORIES - DOOR BUMPER STOPS 6. STANDARD MOUNTING HEIGHTS APPLY TO DRAWINGS UNLESS INDICATED OTHERWISE. 7. GRAB BARS SHALL BE INSTALLED PLUMB OR LEVEL.

TOILET ROOM NOTES:

1. 6-1/2" MAXIMUM SINK DEPTH. 2. INSULATE PIPES BELOW COUNTERTOPS (WATER AND WASTE LINES w/ PVC MOLDED PROTECTION. 3. FLUSH VALVE FOR URINAL MUST NOT EXCEED 44" IN HEIGHT. 4. PROVIDE LEVER FAUCETS HANDLES AT ALL SINKS AND LAVATORIES. 5. ALL DIMENSIONS SHOWN ARE FROM WALL FINISH.

8. NOTIFY STRUC RITE DESIGN OF ANY DISCREPANCIES.

DRINKING FOUNTAIN NOTES:

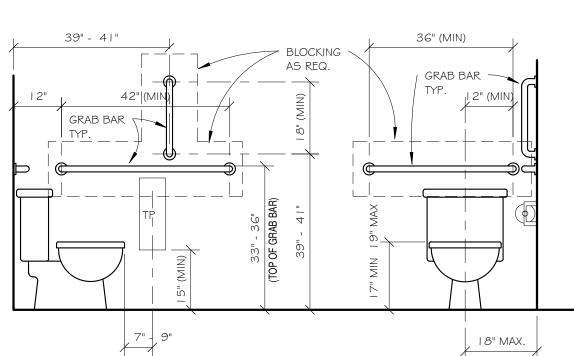
1. CONTROLS MUST BE MOUNTED IN FRONT OR SIDE MOUNTED NEAR FRONT EDGE 2. PROVIDE 30" x 48" CLEAR FLOOR SPACE

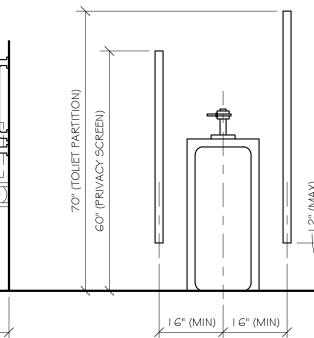
TOWEL DISPENSER HAND DRYER WATER FOUNTAIN KNEE \$ TOE CLEARANCE WASTE RECEPTACLE

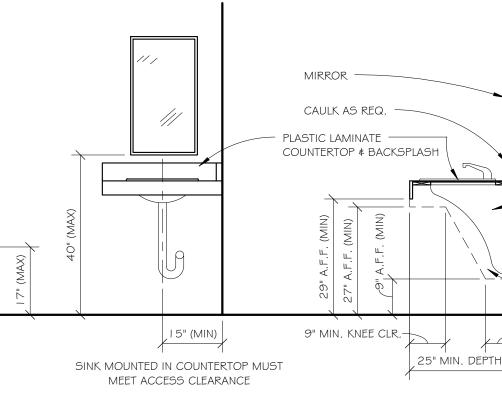
NOT ALL ARE USED. SEE PLANS FOR APPLICABLE FIXTURES \$ ACCESSORIES. FOR INFORMATION ONLY.

STANDARD MOUNTING HEIGHTS

NOT ALL ARE USED. SEE PLANS FOR APPLICABLE FIXTURES \$ ACCESSORIES. FOR INFORMATION ONLY.







CONT. 2x2 LEDGER SCREW INTO WOOD PLASTIC LAM. COVERED BRACKET CAPABLE OF SUPPORTING 300 lbs. PROVIDE WOOD BLOCKING AS REQUIRED (TYP) - EQUIPMENT PERMITTED ONLY IN SHADED AREA 6" MIN. TOE CLR.

- INSULATE PIPE PER ANSI 117.1 KNEE & TOE CLEARANCE . 17" MIN.

WALL HUNG SINK

8" (MIN) 6" (MAX) 18" MAX. TYP. TOILET ROOM A.D.A. ACCESSORY ELEVATIONS

COUNTERTOP DROP-IN SINK

FOREIGN WARS

VETERANS

4916 TRIANGLE STR. McFARLAND, WI 533558

Phone: 608.838.8830 Fax: 608.838.6860 www.allconstruct.net

SHEET TITLE MISC. DETAILS

REVISIONS

2-25-10

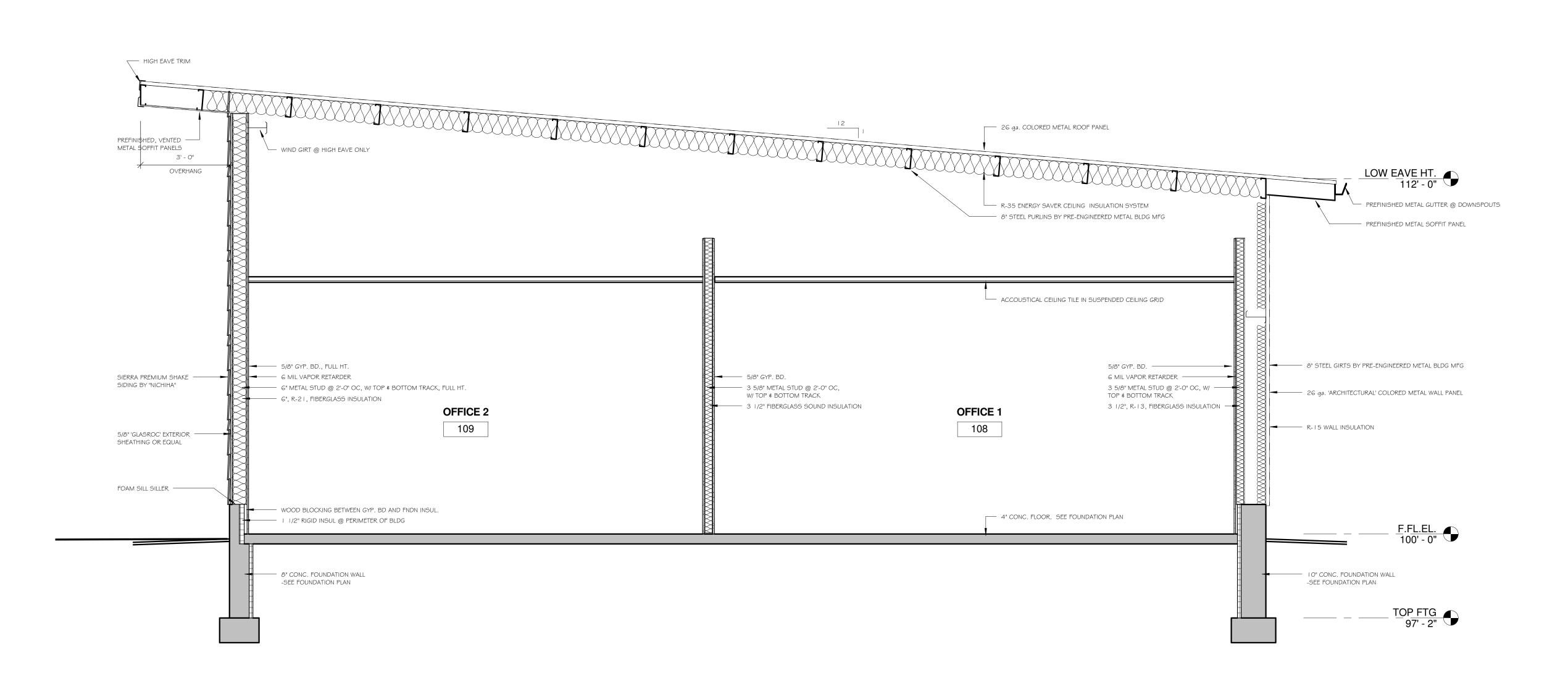
PROJECT DATA

2-25-2010 JOB NUMBER: 10-002

SHEET NUMBER:







A3.0 1/2" = 1'-0"

BUILDING SECTION

4916 TRIANGLE STR. McFARLAND, WI 533558

Phone: 608.838.8830 Fax: 608.838.6860 www.allconstruct.net

STATE HEADQUARTERS

VETERANS OF FOREIGN WARS

SHEET TITLE BUILDING SECTION, 3d PERSPECTIVES

NEW

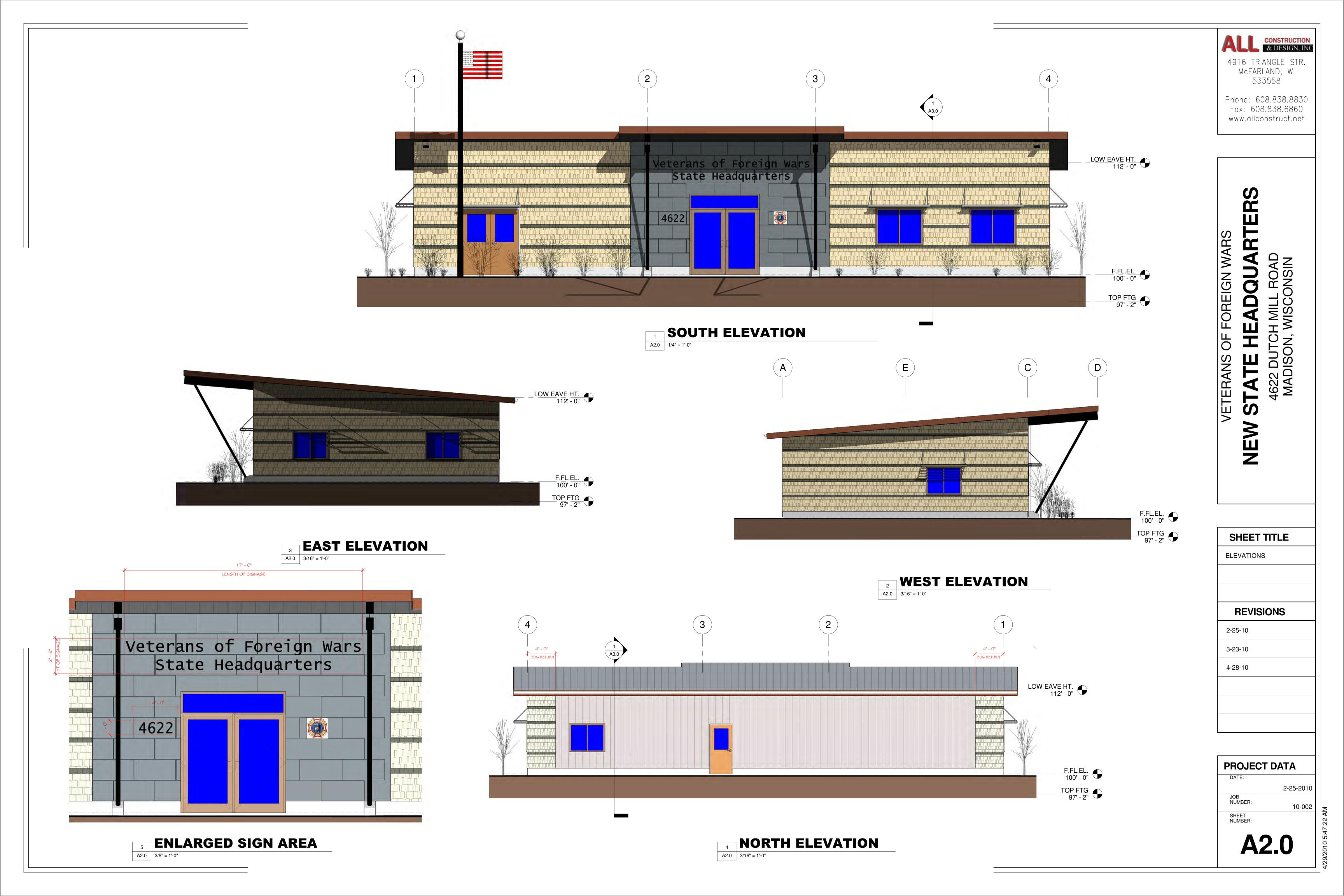
REVISIONS

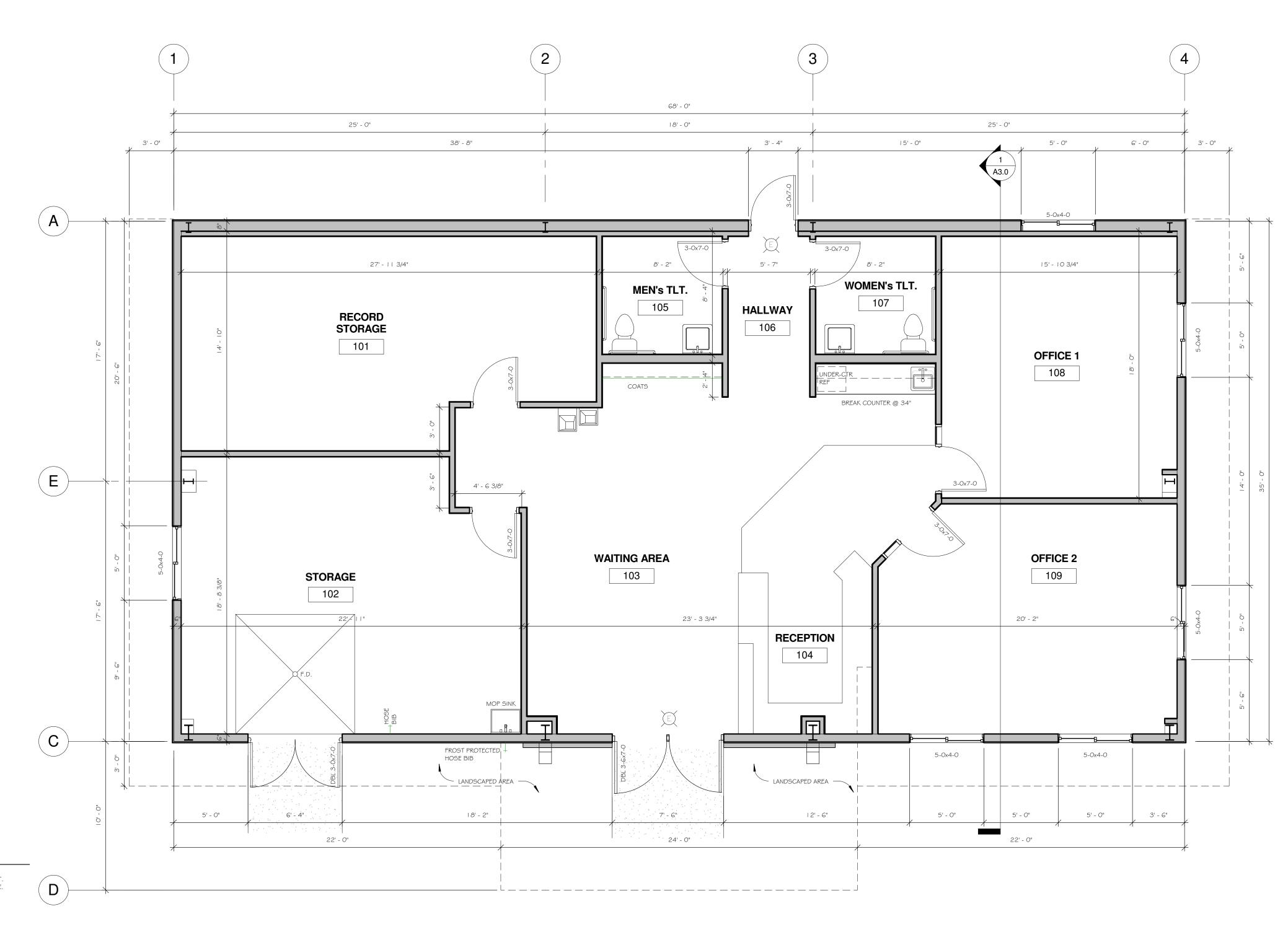
2-25-10 3-23-10

PROJECT DATA

2-25-2010 JOB NUMBER: 10-002

SHEET NUMBER:





DOOR & DOOR FRAME NOTES:

- INSULATE ALL HOLLOW METAL DOOR FRAMES WITH FIBERGLASS INSULATION. - PROVIDE ALL HOLLOW METAL FRAMES W/ (1) COAT PRIMER AND (2) COATS PAINT.
- ALL HOLLOW METAL FRAMES TO BE REINFORCED AND PREPARED FOR HARDWARE. - ALL WELDED FRAMES SHALL BE 16 ga. (MIN.)
- ALL HOLLOW METAL DOORS SHALL BE 18 ga. (MIN.) - ALL EXTERIOR DOORS SHALL BE PROVIDED WITH WEATHERSTRIPPING.
- ALL DOOR THRESHOLDS SHALL NOT EXCEED 1/2" IN HEIGHT. - ALL DOORS SHALL MEET A.D.A. REQUIREMENTS.
- PROVIDE LEVER TYPE HANDLES ON ALL DOORS. - PROVIDE CAULKING AT ALL DOOR FRAMES, WINDOWS AND WHERE NOTED ON PLANS.
- PROVIDE DOOR COORDINATORS ON PAIRS OF DOORS AS REQUIRED. - VERIFY W/ H.V.A.C. CONTRACTOR FOR DOOR UNDERCUTS AND GRILLES.
- ALL SIGNAGE TO BE MOUNTED AT A.D.A. HEIGHT (SEE GENERAL SPECIFICATIONS).
- ALL INTERIOR DOORS TO BE OAK WOOD W/ STAIN AND VARNISH (COLOR BY OWNER). - O.H. DOORS TO BE PROVIDED WITH ELECTRIC DOOR OPERATOR WITH 3-BUTTON CONTROLS.
- UNLESS NOTED OTHERWISE, ALL OVERHEAD DOORS SHALL HAVE A U-FACTOR OF 0.2 OR BETTER. - UNLESS NOTED OTHERWISE, ALL EXTERIOR WALK DOORS SHALL HAVE A U-FACTOR OF 0.45 OR BETTER.

DOOR & DOOR HARDWARE NOTES:

- I. ALL HANDLES, PULLS, LATCHES, LOCKS, AND OTHER PARTS ON ACCESSIBLE DOORS SHALL HAVE A SHAPE THAT IS EASY TO GRASP WITH ONE HAND AND DOES NOT REQUIRE TIGHT GRASPING. PINCHING, OR TWISTING OF THE WRIST TO OPERATE. SUCH HARDWARE SHALL BE 34 INCHES MINIMUM TO 48 INCHES MAXIMUM ABOVE THE FLOOR OR GROUND. WHERE SLIDING DOORS ARE IN THE FULLY OPEN POSITION, OPERATING HARDWARE SHALL BE EXPOSED
- AND USABLE FROM BOTH SIDES. 2. DOOR CLOSERS SHALL BE ADJUSTED SO THAT FORM AN OPEN POSITION OF 90 DEGREES, THE TIME TO MOVE THE DOOR TO AN OPEN POSITION OF 12 DEGREES SHALL BE 5 SECONDS MINIMUM.
- 3. DOOR SWING HINGES SHALL BE ADJUSTED SO THAT THE OPEN POSITION OF 70 DEGREES, THE DOOR SHALL MOVE TO THE CLOSED POSITION IN 1.5 SECONDS MINIMUM, MEASURED UNDER AMBIENT CONDITIONS. 4. FIRE DOORS SHALL HAVE THE MINIMUM OPENING FORCE ALLOWABLE BY THE APPROPRIATE AUTHORITY. THE MAXIMUM FORCE FOR PUSHING OPEN OR PULLING OPEN DOORS OTHER THAN FIRE DOORS SHALL BE AS FOLLOWS:
- A. INTERIOR HINGED DOOR: 5.0 POUNDS (22.2N) B. SLIDING OR FOLDING DOOR: 5.0 POUNDS (22.2N)

EXCEPTIONS:

- THESE FORCES DO NOT APPLY TO THE FORCE REQUIRED TO RETRACT LATCH BOLTS OR DISENGAGE OTHER DEVICES THAT HOLD THE DOOR IN A CLOSED POSITION. 5. DOOR SURFACE WITHIN 10 INCHES OF THE FLOOR OR GROUND MEASURED VERTICALLY SHALL BE A SMOOTH SURFACE
- ON THE PUSH SIDE EXTENDING THE FULL WIDTH OF THE DOOR. PARTS CREATING HORIZONTAL OR VERTICAL JOINTS IN SUCH SURFACE SHALL BE WITHIN 1/16 INCH OF THE SAME PLANE AS THE OTHER. CAVITIES CREATED BY ADDED KICK PLATE SHALL BE CAPPED.
- A. SLIDING DOORS B. TEMPERED GLASS DOORS WITHOUT STILES AND HAVING A BOTTOM RAIL OR SHOE WITH THE TOP LEADING EDGE TEMPERED AT NO LESS THAN GO DEGREES FROM THE HORIZONTAL SHALL NOT BE REQUIRED TO MEET THE 10 INCH
- C. DOORS WHICH DO NOT EXTEND TO WITHIN 10 INCHES OF THE FLOOR OR GROUND. 6. DOOR AND SIDELIGHTS ADJACENT TO DOORS CONTAINING ONE OR MORE GLAZING PANELS THAT PERMIT VIEWING THROUGH THE PANELS SHALL HAVE THE BOTTOM OF AT LEAST ONE PANEL 43 INCHES MAXIMUM ABOVE THE FLOOR OR GROUND.







ROOM FINISH NOTES:

- ALL WALL SURFACES TO HAVE ORANGE-PEEL TEXTURE. VERIFY ALL COLORS W/ OWNER.
- ALL FLOORING SHALL BE FIRMLY ATTACHED TO FLOOR BELOW AND AT ALL TRANSITIONS BETWEEN FLOOR MATERIAL EDGES SHALL BE ATTACHED FIRMLY AND SHALL NOT EXCEED AN ELEVATION CHANGE OF A 0.25" VERTICALLY OR A 0.5" WITH A BEVELED EDGE.
- EXPOSED EDGES OF CARPET SHALL BE FASTENED TO FLOOR OR GROUND SURFACES AND SHALL HAVE TRIM ALONG THE ENTIRE LENGTH OF THE EXPOSED EDGE.
- ALL INTERIOR FINISHES TO FOLLOW IBC CHAPTER 8.

ALL TOILET ROOMS TO FOLLOW IBC 1210.

- FLOOR FINISHES IN TOILET ROOMS MUST CONFORM WITH THE FOLLOWING. THE FLOOR SURFACE SHALL HAVE A SMOOTH, HARD, NONABSORBENT SURFACE THAT EXTENDS UPWARD ONTO THE WALLS AT LEAST 6 INCHES.
- WALL FINISHES IN TOILET ROOMS MUST CONFORM WITH THE FOLLOWING ALL WALLS SHALL HAVE A SMOOTH, HARD, NONABSORBENT SURFACE, TO A HEIGHT OF 4 FEET ABOVE THE FLOOR AND THE MATERIALS USED IN SUCH WALLS SHALL BE OF A TYPE THAT IS NOT ADVERSELY AFFECTED BY MOISTURE.

FLOOR PLAN NOTES:

- DO NOT SCALE THE DRAWINGS. WRITTEN DIMENSIONS OR NOTES SHALL GOVERN, AND IF THERE ARE ANY MISSING DIMENSIONS OR DISCREPANCIES, IT IS THE RESPONSIBILITY OF THE CONTRACTOR TO CONTACT THE DESIGNER PRIOR TO FABRICATION / CONSTRUCTION BEGINS.
- ALL CONSTRUCTION TO CONFORM W/ CURRENT WISCONSIN STATE BUILDING CODES AND STANDARDS FOR ACCESSIBILITY.
- ALL CONTRACTORS SHALL FAMILIARIZE THEMSELVES WITH THE CONSTRUCTION DOCUMENTS AND NOTIFY THE DESIGNER OF ANY DISCREPANCIES.
- ALL INTERIOR DIMENSIONS ARE FROM FACE-OF-STUD TO FACE-OF-STUD.
- ALL INTERIOR WALLS TO BE 3 5/8" OR 6", 25 ga METAL STUDS @ 24" OC, (SEE FLOOR PLAN FOR SIZE) W/ GYPSUM BD. BOTH SIDES. U.N.O. STUDS EXTENDED TO METAL DECK SHALL HAVE SLIP CONNECTION TO ALLOW FOR DEFLECTION.
- PROVIDE 3 1/2" SOUND BATT INSULATION AROUND PERIMETER OF TOILET ROOM AND OFFICE WALLS.
- PROVIDE WOOD BLOCKING FOR ALL GRAB BARS @ 3'-0" A.F.F. AS SHOWN ON TOILET ROOM ELEVATIONS. - PROVIDE WOOD BLOCKING FOR ANY
- FURNISHINGS BY OWNER (VERIFY LOCATIONS). - WHERE FLOOR FINISH CHANGES FROM ONE ROOM TO ANOTHER, SET JOINT OF THE FLOOR MATERIALS AT THE
- CENTER OF THE COMMUNICATING DOOR. - SEAL PENETRATIONS IN FIRE RATED ASSEMBLIES AND SMOKE BARRIERS TO MEET REQUIRED RATINGS. UTILIZE UL APPROVED METHODS.
- ALL EXTERIOR WINDOWS TO HAVE GYP. BD. RETURNS @ HEAD \$ JAMBS \$ PLASTIC LAMINATE COVERED SILLS.
- ALL CABINETS \$ COUNTERTOPS TO HAVE PLASTIC LAMINATE FRONTS AND TOPS. U.N.O.
- WATER HEATER SHALL BE DIRECT VENTED, SEALED COMBUSTION OR ELECTRIC.
- H.V.A.C. UNITS SHALL BE DIRECT VENTED, SEALED COMBUSTION.
- ALL EXITS AND MEANS OF EGRESS ILLUMINATION FOR INTERIOR AND EXTERIOR EXIT DISCHARGE AREA TO FOLLOW IBC SECTION 1006. SEE ELECTRICAL DRAWINGS FOR GENERAL LIGHTING AND EMERGENCY LIGHTING PLANS.
- TOILET ROOMS TO BE PROVIDED W/ EXHAUST VENTILATION PER WISCONSIN STATE CODE. SIZE TO BE DETERMINED BY H.V.A.C. CONTRACTOR.
- OWNER TO PROVIDE AREA ON SITE FOR TEMPORARY STORAGE OF RECYCLABLE MATERIALS PER COMM. 62.0400(2), DURING CONSTRUCTION STAGE.
- PROVIDE FIRE EXTINGUISHERS @ MIN. 75'-O" PER IBC 906. I OR PER FIRE MARSHALL'S REQUIREMENTS.

4916 TRIANGLE STR.

McFARLAND, WI 533558

Phone: 608.838.8830 Fax: 608.838.6860 www.allconstruct.net

NEW

SHEET TITLE

MAIN LEVEL FLOOR PLAN

REVISIONS

2-25-10

3-23-10

PROJECT DATA

2-25-2010 NUMBER: 10-002

SHEET NUMBER:



VETERANS OF FOREIGN WARS STATE HEADQUARTERS

e green with PO BOX 185, 750 S. 920–478–2121

Nursery Company PAUL HAFFELY McKA

PO BOX 185, 750 S. MONROE ST, WATERLOO, W 535 920—478—2121 www.mckaynursery.c



