

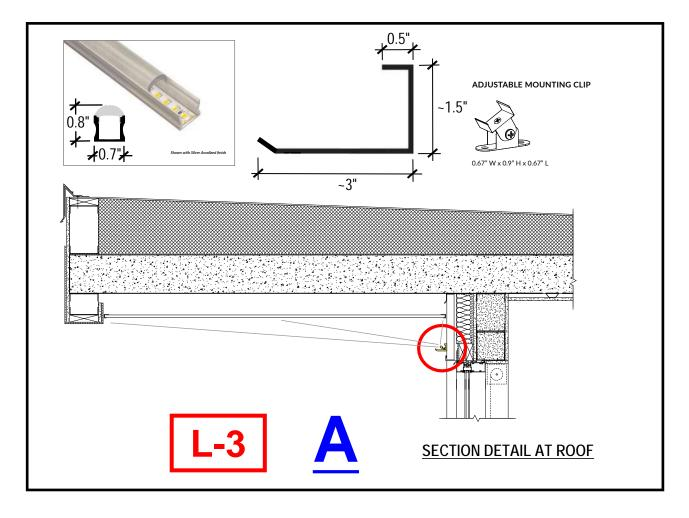


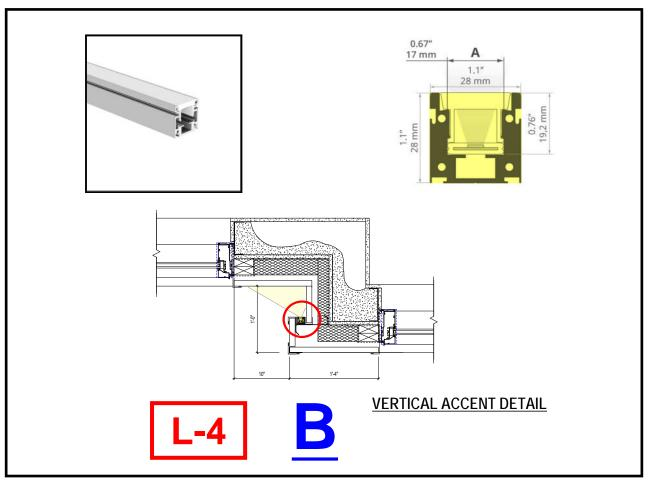
THE MOMENT NIGHT TIME VIEW 10.02.2023


01













PROJECT THE MOMENT SPECIFIER KLEIN LTG SKU LLI #LLI-DEP-B-G-2.2W-65-30K-24V-94IN QUANTITY TBD DATE 3/14/23

# 





#### **SPECIFICATIONS**

FINISH	Silver Anodized, Black Powder Coat, White Powder Coat
LENS	15° Grazing
WATTAGE	1.5W/ft to 7.6W/ft
IP RATING	IP20, IP65 - rating applies to tapelight, see page 2 for details
CCT / COLOR	2200K - 5200K; RGB; RGBW; tunable white; warm fade
BEAM SPREAD	15° typical with Grazing lens
INPUT VOLTAGE	24VDC
LENGTH	Made to order. Actual lengths vary by LED tapelight cut points. Maximum assembled length is 94in. Lengths over 94in are made with multiple sections, shipped unassembled.
OUTPUT	117 to 651 lm/ft
LEDS	Single binned LEDs +/- 30-70 CCT, MacAdam 3 SDCM
MATERIAL	Extrusion - Anodized aluminum; Lens - Polycarbonate
MOUNTING	Mounting clips recommended
POWER SUPPLY	Requires a 24V power supply – see page 5
WARRANTY	IP20 - 5 year limited, IP65 - 3 year limited

#### 5 YEAR LIMITED WARRANTY





#### FEATURES & RECOMMENDED APPLICATIONS

Surface-mount extrusion with a deep profile and 15° Clear Grazing lens. Highlight textured walls and irregular surfaces, bringing features to life. Ideal for textured plaster, brick surfaces, stone facades, wave walls, and corrugated surfaces.



PRODUCT: LLI-DEP-SG-H4.4W-30K-24V-94IN



## **DEEP GRAZER EXTRUSION + LED TAPELIGHT**

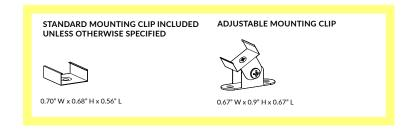
### ORDERING GUIDE (CONTINUED)

#### 5. LENGTH

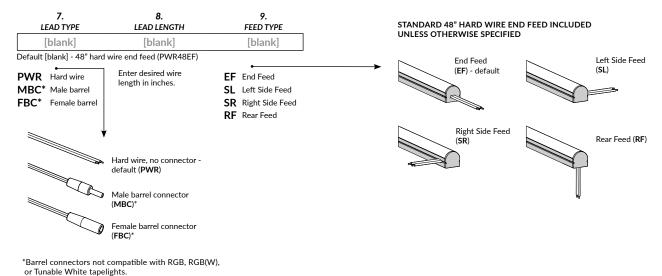


Enter overall extrusion length in inches. Maximum assembled length is 94in. Lengths over 94in are made with multiple sections, shipped unassembled. Overall Extrusion+LED tapelight length will be rounded down based on nearest LED tapelight cut point.

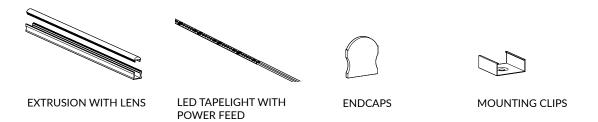




#### 7-9. POWER FEED (OPTIONAL)



#### WHAT'S INCLUDED





Ref. arch C1844



















- For installation on facades
- Designed for IP68 and IK10 protection ratings
- Corrosion resistance at high salinity
- Corresponds to the width of the HR-MAX facade system
- Adjustable lighting angle

#### **APPLICATION**

- decorative lighting

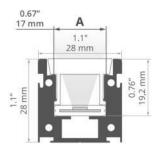
#### **MOUNTING**

- to the surface, using dedicated accessories

#### **ADDITIONAL INFORMATION**

- possibility to fasten the lighting fixture with the back or side to the mounting surface
- possibility of smooth transition from a facade into an in-ground lighting fixture
  standard lengths of KLUŚ profiles and covers: 1000 mm (tolerance ± 1.5 mm) and 2005 mm / 3010 mm (tolerance + 5 mm); for selected covers: 6050 mm, 10050 mm (tolerance + 5 mm)
- when choosing a different length of profiles / covers than available in the standard, you should additionally choose the cutting service at KLUŚ

#### **TECHNICAL DRAWING**



#### **TECHNICAL SPECIFICATIONS**

Materia <b>l</b>	aluminum		
Color	silver anodized		
Possible fixture IP	20, 65, 68		
Possible fixture shapes	linear		
Profile cross-section	rectangular		
Width	1.1"		
Height	1.1"		
LED gluing width A	0.67"		
Number of LED strips A (8 mm wide)	2		
Lighting angle adjustment up to	240		
Corrosion resistance at high salinity	yes		
Impact protection IK10	yes		
Building type	Outdoor, Commercial, Retail, Hotel / Restaurant		
Facility zone	urban architecture, fascade lighting, wall lighting, green architecture		
The cover is cut to the length of the profile	yes		
Wire out back of extrusion	yes		

Length	Ref
39.37"	A01844A_1 C1844ANODA_1
78.94"	A01844A_2 C1844ANODA_2
9'11"	A01844A_3 C1844ANODA_3



Ref. arch C1844

#### **SAMPLE PROJECTS**







#### **RELATED ACCESSORIES > COVERS**

NAME	N	MATERIAL	MATERIAL TRANSMITTANCECOLOR		REF.
HR-21	-	PMMA	45 %	frosted	B17152M 17152

#### **RELATED ACCESSORIES > END CAPS**

NAME	MATERIAL	COLOR	REF.
HR-OPTI-STN	stainless steel	gray	C28019N00 24387

#### RELATED ACCESSORIES > OTHER ACCESSORIES > MOUNTING BRACKETS



MOUNTING BRACKET HR-OPTI-45 C28091N00 Ref. arch 42125



MOUNTING BRACKET **HR-OPTI-75** C28092N00 Ref. arch 42138



MOUNTING BRACKET **HR-OPTI-90** C28093N00 Ref. arch 42170



MOUNTING BRACKET HR-OPTI-105 C28094N00 Ref. arch 42126



MOUNTING BRACKET **HR-OPTI-155** C28095N00 Ref. arch 42124



Ref. arch C1844



HR-OPTI C28090N00 Ref. arch 42121

#### RELATED ACCESSORIES > OTHER ACCESSORIES > OTHER



HERMETIC COUPLER C28239C02 Ref. arch 42702



GLAND M16x1,5 C42271C02 Ref. arch 42271



ANGULAR GLAND **M16x1,5-L90** C28158C02 Ref. arch 42289