# LANDMARKS COMMISSION APPLICATION

Complete all sections of this application, making sure to note the requirements on the accompanying checklist (reverse).

If you need an interpreter, translator, materials in alternate formats or other accommodations to access these forms, please call (608) 266-4635

1. LOCATION

Property Owner's Signature:

City of Madison Planning Division 215 Martin Luther King Jr Blvd, Ste 017 PO Box 2985 Madison, WI 53701-2985 (608) 266-4635

Date:

# Project Address: 2. PROJECT

Project Title/Description:

**This is an application for:** (check all that apply)

inis is an application for: (c	песк ан тпат арріу)			Legistar #:	
or Designated Landma		toric District			
Mansion Hill	Third Lake Ridge	First Settlement		DATE STA	MP
University Heights	Marquette Bungalows	🗆 Landmark		DEGE	MGW
Land Division/Combination or to Designated Landu Mansion Hill	ation in a Local Historic District mark Site (specify):	□ First Settlement	ANNC	<b>KIEUE</b> 4/3/2	<b>3</b>
University Heights	Marquette Bungalows	🗆 Landmark	DPCED USE ONLY	2:41 pm	
Demolition			DPCE		
Development adjacent	t to a Designated Landmark				
$\Box$ Variance from the Hist	oric Preservation Ordinance (C	Chapter 41)			
	<b>/Rescission or Historic District</b> istoric Preservation Planner for spe				
Informational Present	ation				
<b>Other</b> (specify):					
3. <u>APPLICANT</u>					
Applicant's Name:		Company:			
Address:					
	Street		City	State	Zip
Telephone:		Email:			
Property Owner (if not appl	icant):				
Address:					
	Street		City	State	Zip

NOTICE REGARDING LOBBYING ORDINANCE: If you are seeking approval of a development that has over 40,000 square feet of non-residential space, or a residential development of over 10 dwelling units, or if you are seeking assistance from the City with a value of \$10,000 (including grants, loans, TIF or similar assistance), then you likely are subject to Madison's lobbying ordinance (Sec. 2.40, MGO). You are required to register and report your lobbying. Please consult the City Clerk's Office for more information. Failure to comply with the lobbying ordinance may result in fines.

#### 4. APPLICATION SUBMISSION REQUIREMENTS (see checklist on reverse)

All applications must be filed by 12:00pm on the submission date with the Preservation Planner. Applications submitted after the submission date or incomplete applications will be postponed to the next scheduled filing time. Submission deadlines can be viewed here: https://www.cityofmadison.com/dpced/planning/documents/LC Meeting Schedule Dates.pdf



## Alder District:

To: Landmarks Commission, Madison, WI

From: Andrew Rubsam

Re: Variance request and dormer addition approval - 710 Orton Court, Madison, WI 53703

I am the co-owner of 710 Orton Court, Madison, WI 53703, a single-family home in the Third Lake Ridge Historic District. This is my letter of intent regarding my proposed project to add a dormer to the rear side of our home.

The home is a 3-story building that was constructed in 1914. The first floor consists of a living room, dining room, kitchen, and half bathroom. The first-floor half bathroom appears to be an addition by a prior owner. The second floor consists of three bedrooms, a full bathroom, and a small storage room. The small storage room leads outside to an upstairs balcony on the rear of the house that is above the first-floor half bathroom. The third story is an unfinished attic. The current architectural drawings of the home are attached as **Exhibit A**.

The house roof is currently covered with asphalt shingles. The home currently has a 100amp above-ground electrical service and has a mix of knob and tube wiring and modern wiring. All the windows on the house were replaced by a prior owner on an unknown date, except the four front porch windows, which appear to be original. The current windows, including the original front porch windows, have a white exterior. All but two of the windows on the first and second floor are double-hung windows. A prior owner added vinyl siding to the home on an unknown date, but cedar siding is underneath the vinyl siding. I have not been able to confirm whether the cedar siding under the vinyl siding is the home's original siding.

My proposed plan is to do the following:

1. Upgrade the electrical service to the home to 200-amp above-ground service and abate any remaining knob and tube wiring in the home with modern wiring.

1

- Re-roof/re-shingle the front roof of the home (the top-level front roof and the front porch roof) with asphalt shingles that are of a similar (or same) color, shape, and style to the existing asphalt shingles.
- 3. Add a shed roof dormer to the rear of the home and install a metal roof on the dormer. A metal roof is required for the dormer because the pitch of the dormer roof will not be suitable for asphalt shingles. The architectural drawings for the proposed changes are attached as **Exhibit B**.
- 4. Re-roof/re-shingle the part of the rear roof that will not be removed to create the dormer with asphalt shingles that are of a similar (or same) color, shape, and style to the existing asphalt shingles.

This project will result in the attic being a finished living space. The attic interior will include a bathroom and loft/bedroom. The dormer will not be visible from the developed public right-of-way because the dormer will run along the back plane of the roof. The ridge line of the dormer will not extend above the ridge line of the main roof and will not extend beyond the face of the main structure wall below.

The attic space will be heated and cooled by a Mitsubishi Electric heat pump unit, which will be installed outside the home together with an interior wall-mounted unit. The Mitsubishi Electric product flyer is included with this application as **Exhibit C**.

The roof for the dormer, which will be nearly flat, will be a Panel-Loc Plus metal roof manufactured by Central States Manufacturing. The dormer roof will not be visible from the developed public right-of-way. The color of the metal roof will be selected to be as close as possible to match the color of the existing asphalt shingles, which is dark gray. A copy of the metal roof manufacturer's product <u>flyer</u> is included with this application as **Exhibit D**.

The exterior of the dormer will be sided with Diamond Kote lap siding. The siding will be smooth without a faux woodgrain. The profile of the siding will likely be 8" class lap siding, which is the approximate profile size of the current vinyl siding and may be the lap profile size of the original cedar siding underneath the vinyl siding.<sup>1</sup> However, if the cedar siding underneath the vinyl siding is not 8" profile, then the Diamond Kote lap siding will be installed to be a closer match to the profile of the original cedar siding. Eventually, the vinyl siding will be removed and I intend to re-side the rest of the house with Diamond Kote lap siding with a profile that matches the cedar siding. The manufacturer's product <u>flyer</u> is included with this application as **Exhibit E**.

The four windows along the back of the dormer will be <u>Andersen 400 Series Woodwright</u> <u>Double-Hung windows</u> with a white exterior. The window on the southeast side of the dormer will be an Andersen 400 Series awning window with a white exterior because that space is too small for a double-hung window. There will not be a window on the northwest side of the dormer. The current attic windows on each side of the home will be converted to Andersen 400 Series Woodwright Double-Hung windows with a white exterior. The windows will have similar dimensions, operation, components, and finish as the historic windows of the home. The manufacturer's flyer for the 400 Series windows is available at

https://aw930cdnprdcd.azureedge.net/-/media/aw/files/brochures/1903\_400series\_pg\_lrcompressed-22.pdf.<sup>2</sup>

<sup>&</sup>lt;sup>1</sup> Note that the side view plans indicate that the siding on the dormer will match the existing house. This references the lap profile size, not the material.

<sup>&</sup>lt;sup>2</sup> The flyer is more than 20 megabytes so it could not be separately included with this submission.

#### **Historic Design Variance request**

(a) The property owner provides photographic or other evidence to show that other local structures, of similar age and style, incorporated similar elements as part of the original design.

- I have attached photos of other properties in the area, including properties that neighbor the subject property and two that are on the same street as the subject property, which show that other properties include front and rear shed dormers. I am seeking to install a rear shed dormer, not a front dormer. (File title: Rubsam – properties with shed dormers)
- Although the shed dormers included with this submission are not all identical, they are evidence that a shed dormer is a feature of other homes in the area.

(b) The proposed alteration complies with all other applicable standards under Sec. 41.18.

The proposed alteration (creating a shed dormer) complies with the standards in sec.
41.18 because dormers are permitted additions under 41.26(4)(f) and this proposed dormer complies with the conditions of 41.26(4)(f).

(c) The alteration will not destroy significant architectural features on the building.

• This factor is met because the alteration will only result in removal of part of the rear roof and replacement with a shed dormer. The rear roof is not a significant architectural feature of the building because the rear roof is flat and does not contain any ornamental features.

4

#### **Alternative Design Variance request**

(a) The elements will enhance the quality of the design.

• The elements will enhance the quality of the design of the property because it will add more livable space to the property and will create a more visually appealing rear view of the property.

(b) The design complies with all other applicable standards under Sec. 41.18.

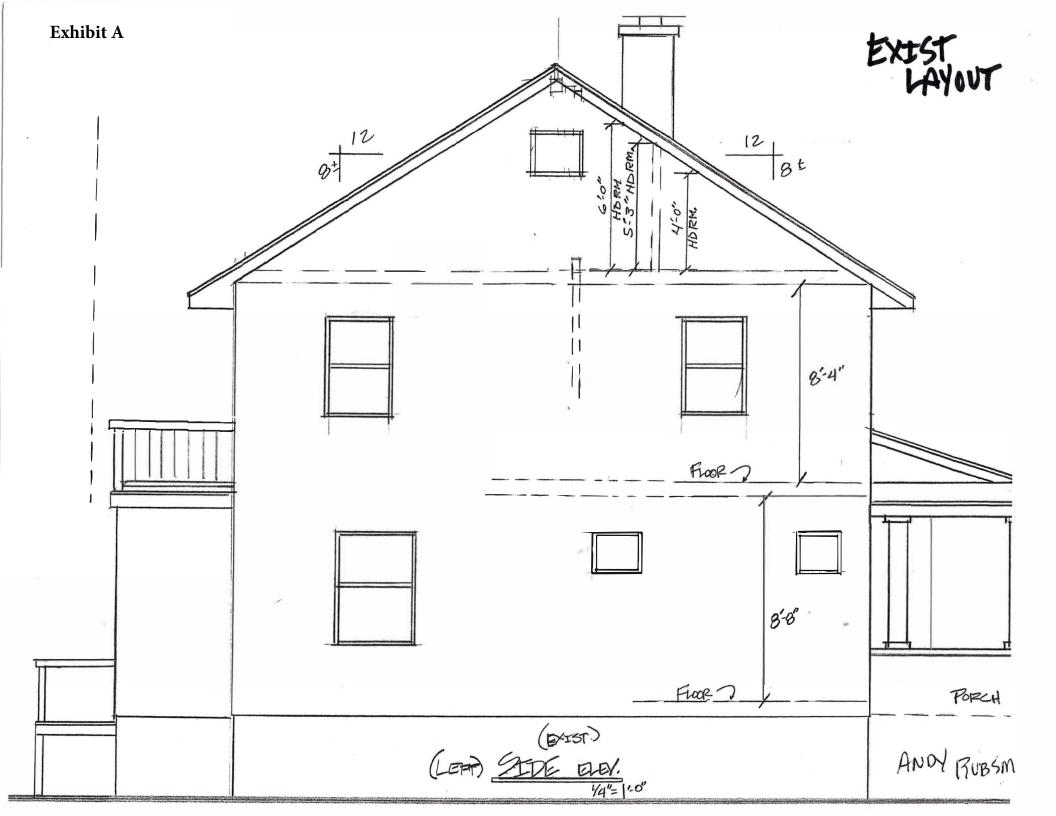
The proposed alteration (creating a shed dormer) complies with the standards in sec.
41.18 because dormers are permitted additions under 41.26(4)(f) and this proposed dormer complies with the conditions of 41.26(4)(f).

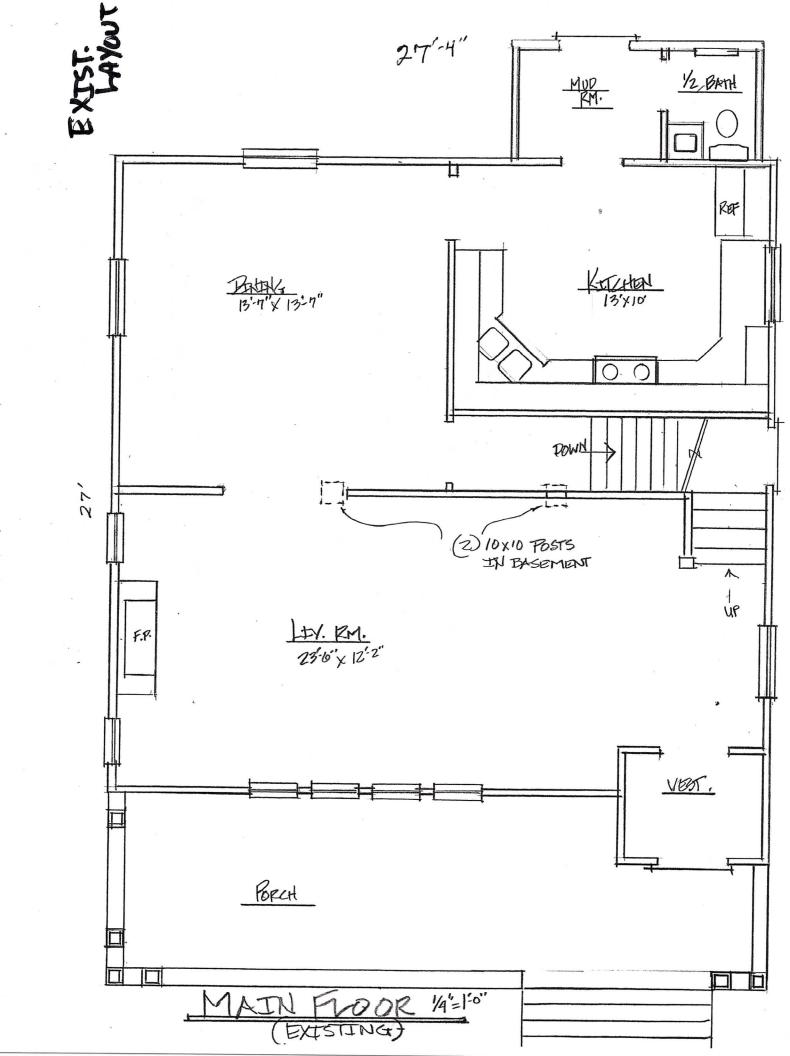
(c) The design does not allow material deviations from historic district standards and guidelines that would undermine the character or purpose of the historic district.

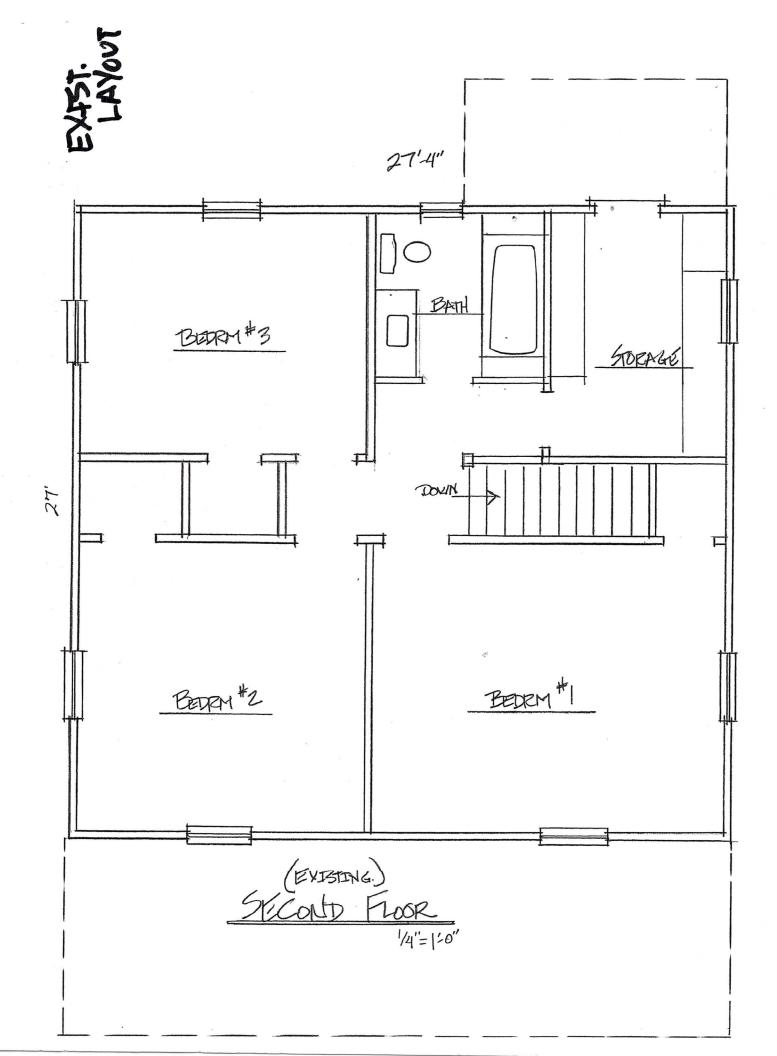
• The design is consistent with other shed dormers in the area. The proposed alteration (creating a shed dormer) complies with the standards in sec. 41.18 because dormers are permitted additions under 41.26(4)(f) and this proposed dormer complies with the conditions of 41.26(4)(f).

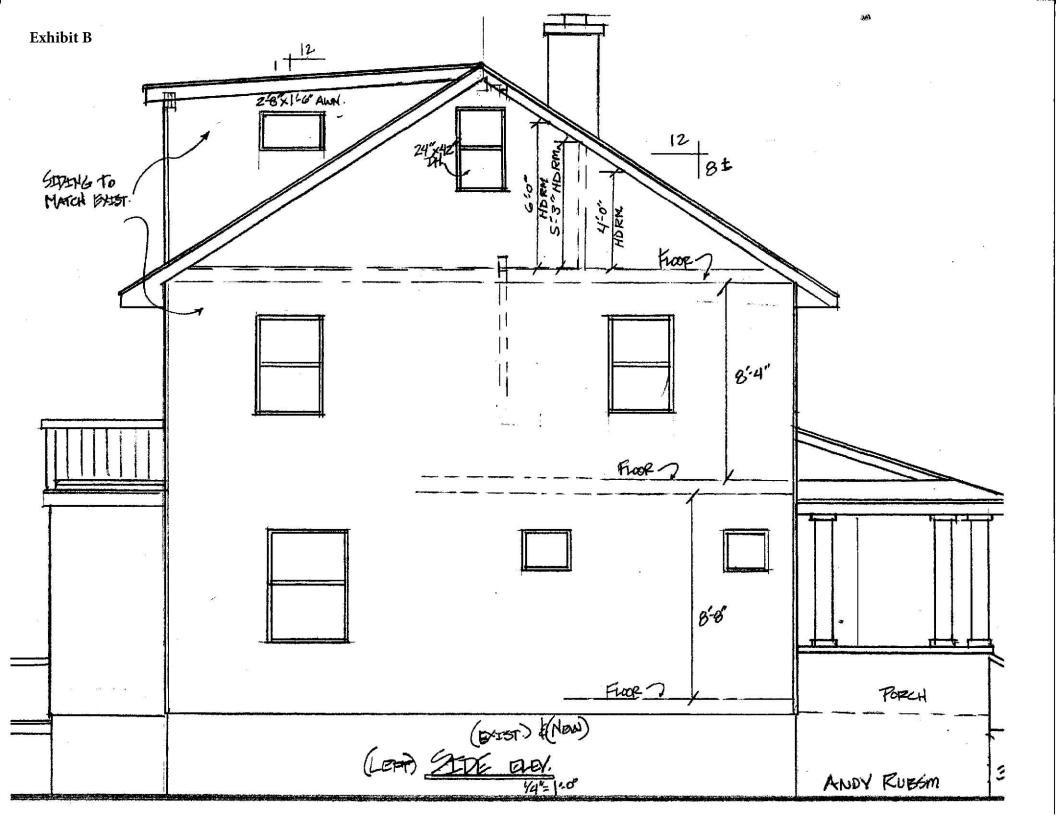
(d) The design will have a beneficial effect on the historic character of the area within two hundred (200) feet of the subject property.

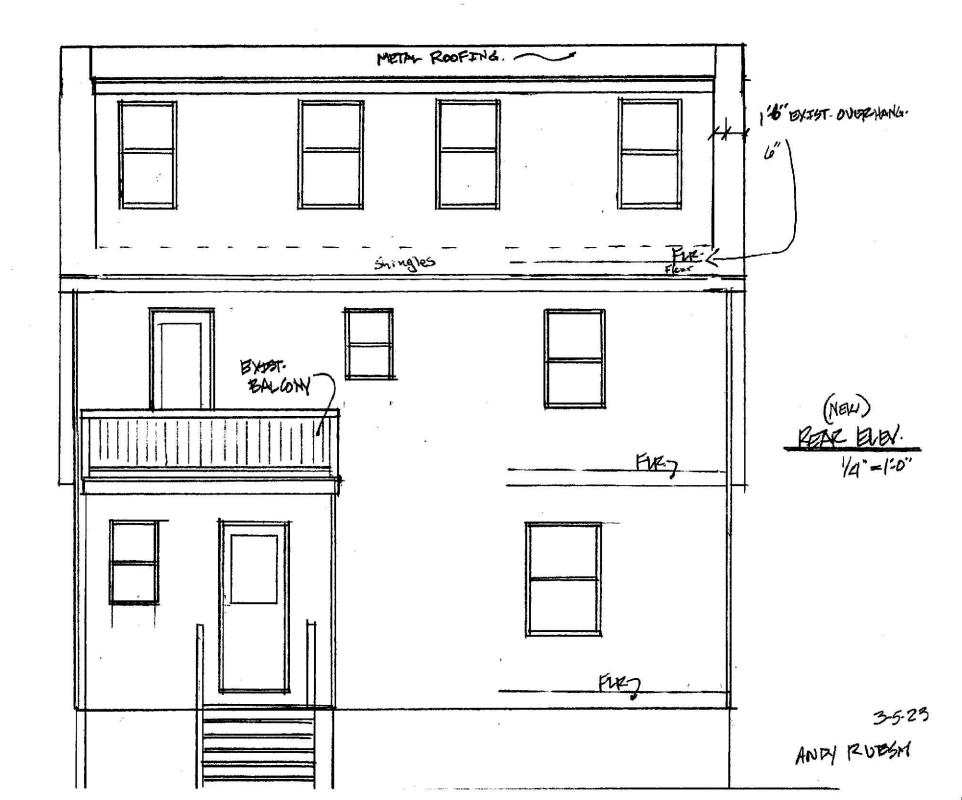
• The design will implement a feature that is present on other properties within 200 feet of the subject property.





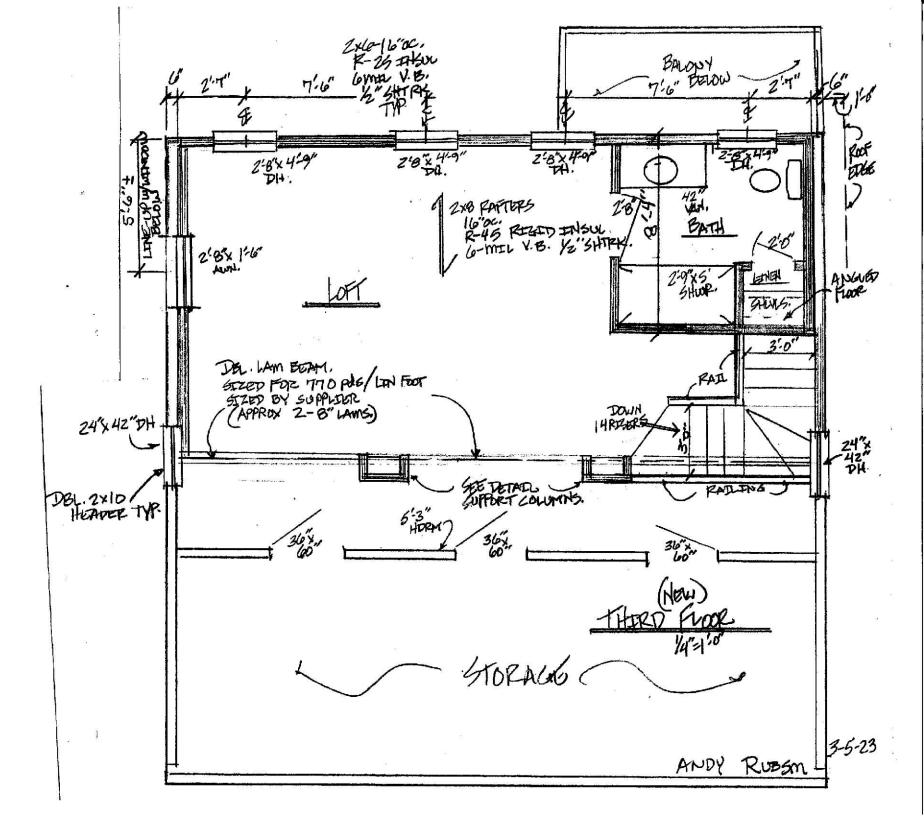


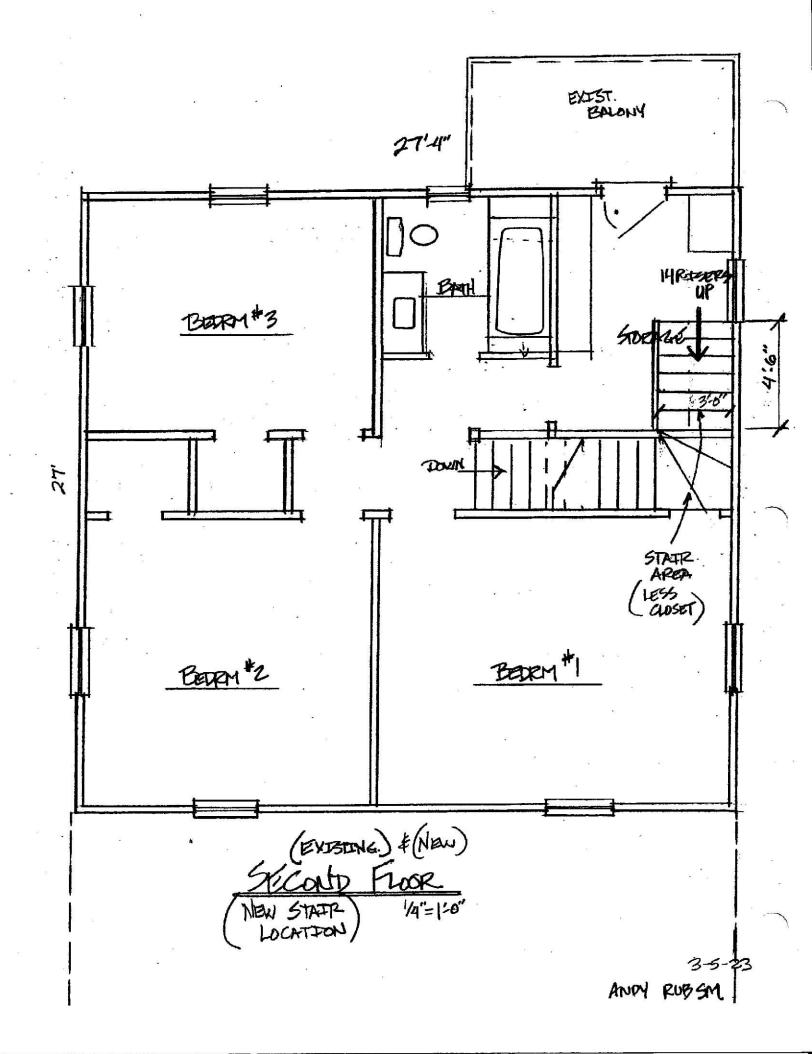


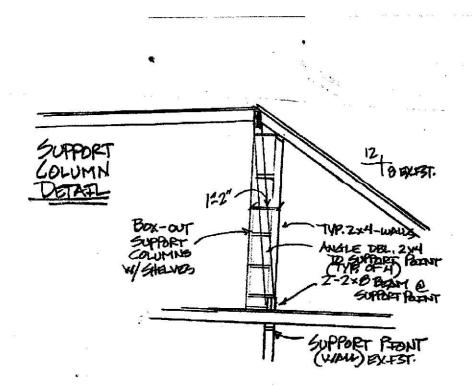


• ir.

•







ANDY RUBSM.

## 710 Orton Court – subject property

Front



Northwest side



#### Front and southeast side






Rear


# Properties with shed dormers

617 Riverside Drive





716 Orton Court (shed dormers on both sides)





1201-1203 Jenifer Street (shed dormers on both sides)



Rear of 705 Orton Court



Rear of 1227 Rutledge Street




### 1241 Morrison Court



## Side view of 1049 Rutledge Street



### 1614 Jenifer Street



1145-1151 Rutledge Street



## Properties 200 feet from 710 Orton Court


711-713 Orton Court (left) and 717 Orton Court (right)



## 711-713 Orton Court




709 Orton Court



705 Orton Court



720 Orton Court



716 Orton Court



View of rear of 1227 Rutledge Street (right) and side roof of 1225 Rutledge Street (left)



View of rear of 1225 Rutledge from rear of subject property



View of rear of 1213-1221 Rutledge Street from rear of subject property




View of parking lot of 1219 Rutledge Street from rear of subject property





View of 1211 and 1219 Rutledge Street from rear of subject property

View of 1219 Rutledge Street (right) and rear of 716 Orton Court (center left) from rear of subject property (white)



1226, 1232, and 1238 Rutledge Street (left, center, right)



1227 Rutledge (left) and 1225 Rutledge (right)



1225 Rutledge Street (left), 1221 Rutledge Street (center), 1213-127 Rutledge Street (right)



802 South Baldwin



Morrison Court




1252 Morrison Court




706 South Baldwin Street



1251 Rutledge (left) and 1245 Rutledge (right)



1237 Rutledge (left), 1227 Rutledge (right)





#### MSZ-FS12NA & MUZ-FS12NAH 12,000 BTU/H DELUXE WALL-MOUNTED INDOOR UNIT 12,000 BTU/H HYPER-HEATING OUTDOOR UNIT W/BASE PAN HEATER



#### Job Name:

System Reference:

Date:



Indoor Unit	MSZ-FS12NA
Outdoor Unit	MUZ-FS12NAH



#### INDOOR UNIT FEATURES

- · Slim wall-mounted indoor units provide zone comfort control
- · Dual Barrier Coating applied to the heat exchanger, vanes and fan to prevent hydrophilic and hydrophobic dirt build-up
- Multiple fan speed options: Quiet, Low, Medium, High, Super-high, Auto
- 3D i-see Sensor® enables advance features:
  - o Indirect or Direct Airflow for personalized comfort
  - $\circ~$  Absence Detection for energy-saving mode
- · Double Vane features:
  - Separates airflow to deliver air across a large area
  - · Simultaneously deliver to air separate sections of a room
  - · Generates more comfortable natural airflow pattern
- Multiple control options available:
  - o Back-lit screen handheld remote controller (provided with unit)
  - kumo cloud<sup>®</sup> smart device app for remote access
  - Third-party interface options
  - $\circ~$  Wired or wireless controllers
- Triple-action Filtration: Nano Platinum Filter, Deodorizing Filter, & Electrostatic Anti-Allergy Enzyme Filter
- · Hot-Start Technology: no cold air rush at equipment startup or when restarting after Defrost Cycle
- Quiet operation

#### OUTDOOR UNIT FEATURES

- · INVERTER-driven compressor and LEV provide high efficiency and comfort while using only the energy needed to maintain maximum performance
- H2i plus<sup>™</sup> performance offers 100% heating capacity at -5° and 70% to 81% heating capacity at -13° F
- · Blue Fin anti-corrosion treatment applied to the outdoor unit heat exchanger for increased coil protection and longer life
- · Built-in base pan heater

## SPECIFICATIONS: MSZ-FS12NA & MUZ-FS12NAH

	<sup>3</sup> Heating at 17°F (Indoor // Outdoor)	°F	70 DB, 60 WB // 17 DB, 15 WB
Conditions	<sup>4</sup> Heating at 5°F (Indoor // Outdoor)	°F	70 DB, 60 WB // 5 DB, 4 WB
	<sup>6</sup> Heating at -5°F (Indoor // Outdoor)	°F	70 DB, 60 WB // -5 DB, -6 WB
	<sup>7</sup> Heating at -13°F (Indoor // Outdoor)	°F	70 DB, 60 WB // -13 DB, -14 WB

\*Indoor/Outdoor Unit Operating Temperature Range (Cooling Air Temp [Maximum / Minimum]): • Applications should be restricted to comfort cooling only; equipment cooling applications are not recommended for low ambient temperature conditions.

\*\*Outdoor Unit Operating Temperature Range (Cooling Thermal Lock-out / Re-start Temperatures; Heating Thermal Lock-out / Re-start Temperatures): • System cuts out in heating mode to avoid thermistor error and automatically restarts at these temperatures.

## SPECIFICATIONS: MSZ-FS12NA & MUZ-FS12NAH

	MCA	A	10.0
	MOCP	A	15
	Fan Motor Full Load Amperage	A	0.5
	Fan Motor Output	W	55
	Airflow Rate [Cooling / Heating]	CFM	1215 / 1201
	Refrigerant Control		LEV
	Defrost Method		Reverse Cycle
	Coating on Heat Exchanger		Blue Fin Coating
	Sound Pressure Level, Cooling <sup>1</sup>	dB(A)	49
	Sound Pressure Level, Heating <sup>2</sup>	dB(A)	51
utdoor Unit	Compressor Type		Twin Rotary
	Compressor Model		SNB140FQUMT
	Compressor Rated Load Amps	A	9.2
	Compressor Locked Rotor Amps	A	7.4
	Compressor Oil [Type // Charge]	OZ.	FV50S // 0.35
	External Finish Color		Munsell 3Y 7.8/1.1
	Base Pan Heater		Built-in
	Unit Dimensions	W x D x H: In. [mm]	31-1/2 x 11-1/4 x 21-5/8 [800 x 285 x 550]
	Package Dimensions	W x D x H: In. [mm]	37 x 15 x 24-1/2 [940 x 380 x 630]
	Unit Weight	Lbs. [kg]	84 [38]
	Package Weight	Lbs. [kg]	91 [41]
	Cooling Air Temp [Maximum / Minimum]*	°F	115 DB / 14 DB
utdoor Unit Operating Temperature	Cooling Thermal Lock-out / Re-start Temperatures**	°F	-4 / 0
ange	Heating Air Temp [Maximum / Minimum]	°F	75 DB, 65 WB / -13 DB, -14 WB
	Heating Thermal Lock-out / Re-start Temperatures**	°F	-18 / -14
	Туре		R410A
ofrigorout	Maximum Charge Quantity	Lbs, oz	2.0, 9.0
efrigerant	Initial Charge Quantity	Ft. [m]	25.0 [7.5]
	Additional Refrigerant Charge Per Additional Piping Length	oz./Ft. [g/m]	0.216 [20]
	Gas Pipe Size O.D. [Flared]	In.[mm]	3/8 [9.52]
	Liquid Pipe Size O.D. [Flared]	In.[mm]	1/4 [6.35]
ping	Maximum Piping Length	Ft. [m]	65 [20]
	Maximum Height Difference	Ft. [m]	40 [12]
	Maximum Number of Bends		10

N	1(	J	ΙĿ	-S	:	

AHRI Rated Conditions (Rated data is determined at a fixed compressor speed)	<sup>1</sup> Cooling (Indoor // Outdoor) <sup>2</sup> Heating at 47°F (Indoor // Outdoor) <sup>3</sup> Heating at 17°F (Indoor // Outdoor)	°F °F °F	80 DB, 67 WB // 95 DB, 75 WB 70 DB, 60 WB // 47 DB, 43 WB 70 DB, 60 WB // 17 DB, 15 WB
Conditions	<sup>4</sup> Heating at 5°F (Indoor // Outdoor)	°F	70 DB, 60 WB // 5 DB, 4 WB
	<sup>6</sup> Heating at -5°F (Indoor // Outdoor)	°F	70 DB, 60 WB // -5 DB, -6 WB
	<sup>7</sup> Heating at -13°F (Indoor // Outdoor)	°F	70 DB, 60 WB // -13 DB, -14 WB

\*Indoor/Outdoor Unit Operating Temperature Range (Cooling Air Temp [Maximum / Minimum]): • Applications should be restricted to comfort cooling only; equipment cooling applications are not recommended for low ambient temperature conditions.

\*\*Outdoor Unit Operating Temperature Range (Cooling Thermal Lock-out / Re-start Temperatures; Heating Thermal Lock-out / Re-start Temperatures): • System cuts out in heating mode to avoid thermistor error and automatically restarts at these temperatures.

## **INDOOR UNIT ACCESSORIES: MSZ-FS12NA**

	BACnet® and Modbus® Interface	PAC-UKPRC001-CN-1
	CN24 Relay Kit	CN24RELAY-KIT-CM3
	IT Extender	PAC-WHS01IE-E
Control Interface	kumo station® for kumo cloud®	PAC-WHS01HC-E
	System Control Interface	MAC-334IF-E
	Thermostat Interface	PAC-US445CN-1
	USNAP Adapter	PAC-WHS01UP-E
	Wireless Interface for kumo cloud®	PAC-USWHS002-WF-2
Remote Sensor	Wired Remote Sensor	M21EAA307
Remote Sensor	Wireless temperature and humitity sensor for kumo cloud®	PAC-USWHS003-TH-1
	Deluxe Wired MA Remote Controller <sup>†</sup>	PAR-40MAAU
Vired Remote Controller	Simple MA Remote Controller <sup>†</sup>	PAC-YT53CRAU-J
	Touch MA Controller <sup>†</sup>	PAR-CT01MAU-SB
	kumo touch <sup>™</sup> RedLINK <sup>™</sup> Wireless Controller	MHK2
Vireless Remote Controller	Lockdown bracket for remote controller	RCMKP1CB
Condensate	Blue Diamond (Advanced) Mini Condensate Pump w/ Reservoir & Sensor (208/230V) [recommended]	X87-721
	Blue Diamond (MicroBlue) Mini Condensate Pump (110/208/230V) up to 18,000 BTU/H	X86-003
	Blue Diamond Alarm Extension Cable—6.5 Ft.	C13-192
	Blue Diamond MultiTank — collection tank for use with multiple pumps	C21-014
	Blue Diamond Sensor Extension Cable — 15 Ft.	C13-103
	Drain Pan Level Sensor/Control	SS610E
	Fascia Kit for MicroBlue Pump, mounts the MicroBlue and sensor directly beneath indoor unit	T18-016
	Refco Condensate Pump (100-240 VAC)	GOBI-II
	Refco Condensate Pump (100-240 VAC) up to 120,000 BTU/H	COMBI
	Sauermann Condensate Pump	SI30-230
	(30A/600V/UL) [fits 2" X 4" utility box] - Black	TAZ-MS303
Disconnect Switch	(30A/600V/UL) [fits 2" X 4" utility box] - White	TAZ-MS303W
	Electro Static Anti-allergy Enzyme Filter	MAC-2330FT-E
ilter	Platinum Deodorizing Filter	MAC-3000FT-E
	15' x 1/4" x 15' / 3/8" Lineset (Twin-Tube Insulation)	MLS143812T-15
	30' x 1/4" x 30' / 3/8" Lineset (Twin-Tube Insulation)	MLS143812T-30
ineset	50' x 1/4" x 50' / 3/8" Lineset (Twin-Tube Insulation)	MLS143812T-50
	65' x 1/4" x 65' / 3/8" Lineset (Twin-Tube Insulation)	MLS143812T-65

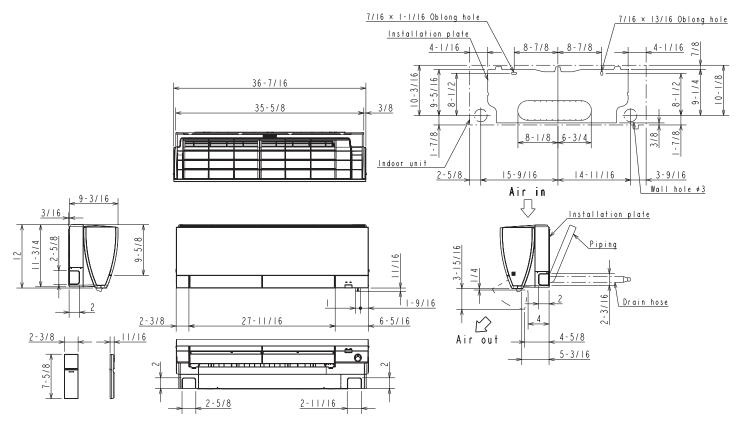
NOTES: TRequires MAC-334IF-E • M-Series EZ FIT® Recessed Ceiling Cassette, Floor-mount and Wall-mount Allows indoor units to connect to an MA Controller: Deluxe MA Remote Controller Simple MA Controller Touch MA Controller

## OUTDOOR UNIT ACCESSORIES: MUZ-FS12NAH

Drain Socket	Drain Socket	MAC-811DS
Hail Guards	Hail Guard	HG-B4
	14 Gauge, 4 wire MiniSplit Cable—250 ft. roll	S144-250
Mini-Split Wire	14 Gauge, 4 wire MiniSplit Cable—50 ft. roll	S144-50
	16 Gauge, 4 wire MiniSplit Cable—250 ft. roll	S164-250
	16 Gauge, 4 wire MiniSplit Cable—50 ft. roll	S164-50
Mounting Pad	Condensing Unit Mounting Pad: 16" x 36" x 3"	ULTRILITE1
	Outdoor Unit 3-1/4 inch Mounting Base (Pair) - Plastic	DSD-400P
Stand	18" Single Fan Stand	QSMS1801M
	24" Single Fan Stand	QSMS2401M
	Condenser Wall Bracket	QSWB2000M-1
	Condenser Wall Bracket - Stainless Steel Finish	QSWBSS
	Outdoor Unit Stand — 12" High	QSMS1201M

## **INDOOR UNIT DIMENSIONS: MSZ-FS12NA**

#### Unit: inch



#### (06/09/12 KBTU/H)

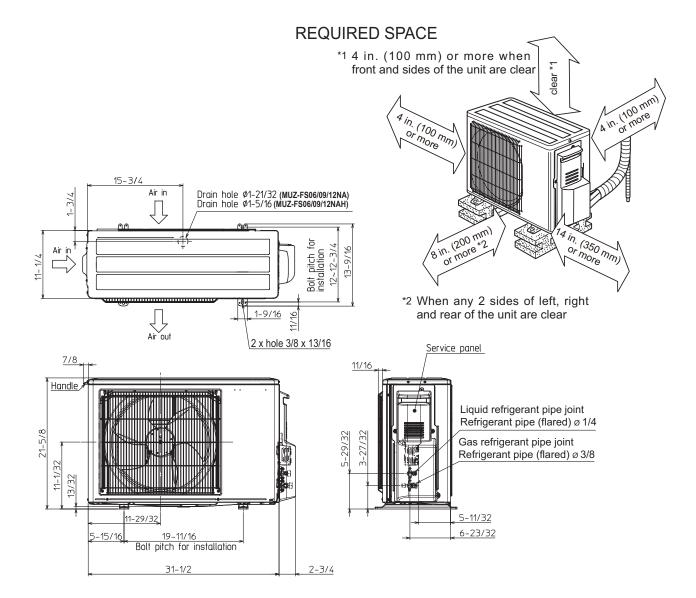
Piping

#### (15/18 KBTU/H)

·····		
Insulation #1-7/16 O.D	Insulation #1-7/16 0.D	
Liquid line  #1/4 19-11/16 (Flared connection #	/4) 🔚 Liquid line #1/4 19-11/16 (Flared connection #1/4	1)
Gas line #3/8 16-15/16 (Flared connection #	8/8) 🗧 Gas line #3/8 16-15/16 (Flared connection #1/2	?)
Drain hose Insulation #1-1/8 Connected part #	/8 O.D Drain hose Insulation #1-1/8 Connected part #5/8	0.D

#### OUTDOOR UNIT DIMENSIONS: MUZ-FS12NAH

Unit: inch



1340 Satellite Boulevard Suwanee, GA 30024 Toll Free: 800-433-4822 www.mehvac.com



FORM# MSZ-FS12NA & MUZ-FS12NAH - 202303


# Panel-Loc Plus<sup>™</sup>

Wall and Roof Panel

# Superior *durability* with an attractive appearance

Panel-Loc Plus gives residential, agricultural, and light commercial projects the protection of steel with an attractive appearance. It features an extra striation on top of the rib to give it superior durability and protection against extreme weather. Panel-Loc Plus is available in 3 qualities: Standard, Prime, and Ultra.

- Engineered with a Siphon Groove to minimize leaks.
- Wide fastening surface for easy application.
- Unique lap groove hides the overlap giving a smooth, clean appearance.





CENTRALSTATESMFG.COM

Copyright © 2021, Central States Manufacturing, Inc., All Rights Reserved. CentralGuard® is a trademark of Central States® Manufacturing, Inc. Galvalume® is a registered trademark of BIEC International, Inc. C E FLYR\_PLP\_210712

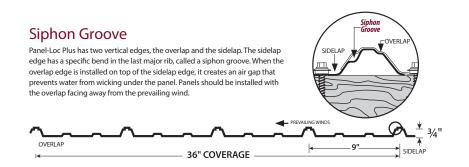
# Choose CentralGuard<sup>®</sup> for the best protection and a lifetime warranty.

CentralGuard is our specific combination of everything that goes into making the highest-quality metal panels. Available on our Prime and Ultra panels, the CentralGuard name is a guarantee that you have the best protection and a lifetime paint warranty.

Choose CentralGuard for the perfect balance of fade protection, rust blocking, and dent resistance.

		OUR BEST SELLER!	
FADE PROTECTION	STANDARD	<b>PRIME</b> CentralGuard	<b>ULTRA</b> CentralGuard
Paint Warranty	40-YEAR	LIFETIME	LIFETIME
Paint Thickness	THICK .90 mil	THICKER 1.0 mil	THICKER 1.0 mil
Fade Warranty	30-YEAR	30-YEAR	30-YEAR
Fade Protection	$\checkmark$	$\checkmark\checkmark$	$\checkmark\checkmark$
RUST BLOCKING			
Advanced Rust Blocking	-	$\checkmark$	$\checkmark$
Perforation Warranty	-	20-YEAR	20-YEAR
Substrate Thickness	1.12 mil	1.60 mil	1.60 mil
DENT RESISTANCE			
Advanced Dent Resistance	_	$\checkmark$	$\checkmark\checkmark$
Steel Thickness	THIN	THICK	THICKEST
Steel Gauge	29 ga.	29 ga.	26 ga.

Panel-Loc Plus features UL2218 approval for impact resistance and may qualify for a homeowners insurance discount. See your local insurance agent for qualifications.



# Find more information at centralstatesmfg.com

#### MINIMUM SPECIFICATIONS FOR ULTRA AND PRIME PAINTED PANELS

GAUGE Ultra 26 ga. | Prime 29 ga.

STEEL THICKNESS Ultra 0.0185" | Prime 0.0150"

#### **PAINT THICKNESS**

Top coat paint: .70 mil Top coat primer: .30 mil Bottom coat backer: .35 mil Bottom coat primer: .35 mil

#### TOTAL THICKNESS Ultra 0.0202" | Prime 0.0167"

**RUST PROTECTANT SUBSTRATE** Galvalume® AZ50

#### STEEL STRENGTH 80,000 PSI min

PAINT SYSTEM SMP

#### WARRANTY

Lifetime limited paint adhesion 30-yr. chalk and fade 20-yr. Galvalume perforation

## **TESTING & APPROVALS**

TESTING	
TAS 100-95	Wind Driven Rain Test
TAS 125-03	Uplift Resistance Test, 29 ga. Prime only
ASTM-E455	Diaphragm Shear Standard Test, 26 ga.
ASTM-E455	Diaphragm Shear Standard Test, 29 ga.
APPROVALS	
UL2218	UL Approval,
UL580	Impact Resistance, Class 4 UL Approval, Uplift Resistance, Class 90
UL790	UL Approval, Fire Resistance, Class A
RC-325	Texas Windstorm Approval, 29 ga. Over Wood Purlins
RC-326	Texas Windstorm Approval,
FL14026	29 ga. Over Decking Florida Approval, Roof Panel Over 15⁄2" Plywood
FL14026	(HVHZ, Miami-Dade Approved) Florida Approval, Roof Panel Over <sup>15</sup> / <sub>32</sub> " Plywood (NON-HVHZ)
FL14026	Florida Approval, Panel Over 2x4's (NON-HVHZ)

**Exhibit** E

# **DIAMOND** KOTE® Building Products



## **PRODUCT GUIDE 2020** SIDING DESIGNED WITH THE INSTALLER IN MIND

diamondkotesiding.com



# **TABLE OF CONTENTS**

PRODUCT COMMON DESCRIPTION FOR:

## SIDING

SIDING
6 in. Lap Siding - 3/8 in04
8 in. Lap Siding - 3/8 in04
6 in. RigidStack <sup>™</sup> Siding06
8 in. RigidStack <sup>™</sup> Siding06
12 in. RigidStack <sup>™</sup> Siding06
12 in. Vertical Siding08
16 in. Vertical Siding08
3 in. Batten Trim08
4x8 No Groove Panel - 3/8 in 10
4x9 No Groove Panel - 3/8 in 10
4x10 No Groove Panel - 3/8 in10
4x8 8 in. OC Grooved Panel - 3/8 in 12
4x9 8 in. OC Grooved Panel - 3/8 in 12
4x10 8 in. OC Grooved Panel - 3/8 in 12
4x8 8 in. OC Grooved Panel - 7/16 in 14
4x9 8 in. OC Grooved Panel - 7/16 in 14
4x10 8 in. OC Grooved Panel - 7/16 in
4x8 4 in. OC Grooved Panel - 7/16 in 16
4x9 4 in. OC Grooved Panel - 7/16 in 16
4x10 4 in. OC Grooved Panel - 7/16 in 16
7 in. RigidShake <sup>™</sup> Staggered Edge 18
7 in. RigidShake <sup>™</sup> Straight Edge 18
9 in. RigidShake <sup>™</sup> Staggered Edge20
9 in. RigidShake <sup>™</sup> Straight Edge20
12 in. RigidShake <sup>™</sup> Staggered Edge22
12 in. RigidShake <sup>™</sup> Straight Edge22
12 in. Scallop - Historic Collection24
12 in. Octagon - Historic Collection24

#### CORNERS

4 in. Nail Fin Outside Corner - 10 ft	. 26
6 in. Nail Fin Outside Corner - 10 ft	. 26
4 in. Nail Fin Outside Corner - 16 ft	28
6 in. Nail Fin Outside Corner - 16 ft	28
3 in. Nail Fin Inside Corner	28

## TRIM

4 in. Nail Fin Trim	30
6 in. Nail Fin Trim	30
Trim Clip	30
5/4x2 in. Smart Trim	32
5/4x3 in. Smart Trim	32
5/4x4 in. Smart Trim	32

2 | Diamond Kote<sup>®</sup> Product Guide All sizes and product descriptions are listed as nominal dimensions. Refer to product drawings for actual dimensions.

#### PRODUCT COMMON DESCRIPTION FOR:

5/4x6 in. Smart Trim	34
5/4x8 in. Smart Trim	34
5/4x10 in. Smart Trim	34
5/4x12 in. Smart Trim	36
4/4x2 in. Smart Trim	36
4/4x4 in. Smart Trim	38
4/4x6 in. Smart Trim	38
4/4x8 in. Smart Trim	38
4/4x10 in. Smart Trim	40
4/4x12 in. Smart Trim	40
4 in. Arch Trim	42
6 in. Arch Trim	42
4 in. Keystone	44
6 in. Keystone	

#### TRIM ACCENTS

4x4 Pro-Post Wrap <sup>™</sup>	46
4x6 Pro-Post Wrap <sup>™</sup>	46
6x6 Pro-Post Wrap <sup>™</sup>	46

#### SOFFIT

6 in. Plowed Fascia	48
8 in. Plowed Fascia	48
4x8 No Groove Soffit	50
10 ft. Soffit Channel	50
12 in. Soffit Vented	52
16 in. Soffit Vented	52
24 in. Soffit Vented	52
12 in. Soffit Solid	54
16 in. Soffit Solid	54
24 in. Soffit Solid	54

#### FLASHING

DIVERTER FLASHING	56
Drip Cap	56
Spacer Flashing	56
Brick Ledge Flashing	58
Z-Flash	
J-Channel	60
Trim Coil	60

#### SIDING ACCESSORIES

Universal RigidMount <sup>™</sup>	62
Blank Universal RigidMount <sup>™</sup>	
UL Electrical RigidMount <sup>™</sup>	64
Receptacle RigidMount <sup>™</sup>	64
Oversized RigidMount <sup>™</sup>	66
Split RigidMount <sup>™</sup>	66
Personalized RigidMount <sup>™</sup>	
Blank Horizontal RigidMount <sup>™</sup>	68
5 in. H-Molding	70
7 in. H-Molding	70
11 in. H-Molding	70
Metal Starter Strip	72
8 in. Starter Board	72

#### FASTENERS

1-3/4 IN. RING SHANK HAND DRIVE	74
2-1/2 in. Painted Nails	74
Cortex Screws & Plugs for PVC	74

## 6 IN. LAP SIDING - 3/8 IN.

Function: Textured Lap Siding Part Description: 3/8X6 Precision Series Lap

#### ACTUAL DIMENSIONS

**Exposure: Variable** 

Min 1 in. - Max 2 in.

15.38 pc (1 in. Over Lap)

Min. Thickness: 0.315 in.

Pieces per square:

Length: 16 ft.

Height: N/A

Width: 5.84 in.

Overlap:

CONSTRUCTION Substrate: Strand

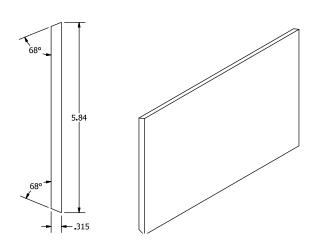
LP<sup>®</sup> SmartSide<sup>®</sup> Finish: Diamond Kote<sup>®</sup>

#### WEIGHT

Per Piece: 11.31 lbs. Per Bundle: 45.24 lbs. Per Pallet: 1900 lbs.

#### PACKAGING

Per Bundle: 4 Per Pallet: 168



## 8 IN. LAP SIDING - 3/8 IN.

Function: Textured Lap Siding Part Description: 3/8X8 Precision Series Lap

#### ACTUAL DIMENSIONS

Exposure: Variable Overlap: Min 1 in. - Max 2 in. Pieces per square: 10.90 pc (1 in. Over Lap) Length: 16 ft. Width: 7.84 in. Height: N/A Min. Thickness: 0.315 in.

#### CONSTRUCTION

Substrate: Strand LP<sup>®</sup> SmartSide<sup>®</sup> Finish: Diamond Kote<sup>®</sup> Other: N/A

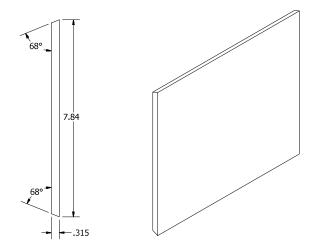
#### WEIGHT

Per Piece: 14.21 lbs. Per Bundle: 56.84 lbs. Per Pallet: 1989 lbs.

#### PACKAGING

Per Bundle: 4 Per Pallet: 140

#### DRAWINGS SHOW ACTUAL DIMENSIONS



#### DRAWINGS SHOW ACTUAL DIMENSIONS

## COLOR AVAILABILITY CHART PRODUCTS: LAP SIDING 3/8 INCH

SOLID COLORS	6 IN	8 IN
WHITE		
BISCUIT		
SAND		
OYSTER SHELL		
LIGHT GRAY		
CLAY		
PEWTER GREEN		
FRENCH GRAY		
PLATINUM		
TERRA BRONZE		
SEAL		
OLIVE		
PELICAN		
SMOKY ASH		
MOUNTAIN LAKE		
CINNABAR		
COFFEE		
CARIBOU		
MIDNIGHT		
GRAPHITE		
CLOVE		
BEIGE		
ONYX		
BEDROCK		
ELKHORN		
CANYON		
MAHOGANY		
GRIZZLY		
CHESTNUT		

NOT AVAILABLE

PAINTED TEXTURE & SMOOTH

## 6 IN. RIGIDSTACK<sup>™</sup> SIDING

Function: Stackable Textured Lap Siding Part Description: 3/8X6 RigidStack

#### ACTUAL DIMENSIONS

Exposure: 4.75 in. Overlap: 1-1/8 in. Pieces per square: 15.78 Length: 16 ft. Width: 5.84 in. Height: N/A Min. Thickness: 0.315 in. CONSTRUCTION

Substrate: Strand LP<sup>®</sup> SmartSide<sup>®</sup> Finish: Diamond Kote<sup>®</sup> Other: Plastic

#### WEIGHT

Per Piece: 11.49 lbs. Per Bundle: 45.96 lbs. Per Pallet: 1930.32 lbs.

#### PACKAGING

Per Bundle: 4 Per Pallet: 168

## 8 IN. RIGIDSTACK<sup>™</sup> SIDING

Function: Stackable Textured Lap Siding Part Description: 3/8X8 RigidStack

#### ACTUAL DIMENSIONS

Exposure: 6.75 in. Overlap: 1-1/8 in. Pieces per square: 11.11 Length: 16 ft. Width: 7.84 in. Height: N/A Min. Thickness: 0.315 in.

#### CONSTRUCTION

Substrate: Strand LP<sup>®</sup> SmartSide<sup>®</sup> Finish: Diamond Kote<sup>®</sup> Other: Plastic

#### WEIGHT

Per Piece: 15.43 lbs. Per Bundle: 61.72 lbs. Per Pallet: 2160.2 lbs.

#### PACKAGING

Per Bundle: 4 Per Pallet: 140

## **12 IN. RIGIDSTACK<sup>™</sup> SIDING**

Function: Stackable Textured Lap Siding Part Description: 3/8X12 RigidStack

#### ACTUAL DIMENSIONS

Exposure: 10.75 in. Overlap: 1-1/8 in. Pieces per square: 6.97 Length: 16 ft. Width: 11.84 in. Height: N/A Min. Thickness: 0.315 in.

#### CONSTRUCTION

Substrate: Strand LP<sup>®</sup> SmartSide<sup>®</sup> Finish: Diamond Kote<sup>®</sup> Other: Plastic

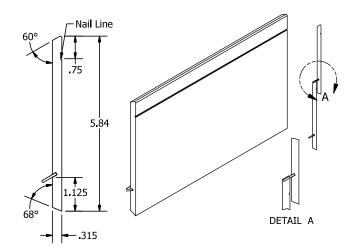
#### WEIGHT

Per Piece: 20.67 lbs. Per Bundle: 82.68 lbs. Per Pallet: 1736.28 lbs.

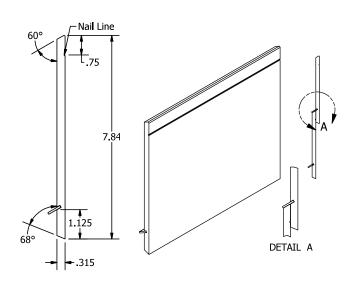
#### PACKAGING

Per Bundle: 4 Per Pallet: 84

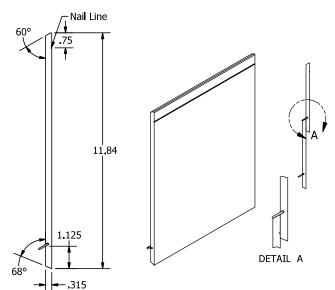




#### DRAWINGS SHOW ACTUAL DIMENSIONS



#### DRAWINGS SHOW ACTUAL DIMENSIONS



6 | Diamond Kote<sup>®</sup> Product Guide

## COLOR AVAILABILITY CHART PRODUCTS: RIGIDSTACK™ SIDING

SOLID COLORS	6 IN	8 IN	12 IN
WHITE			
BISCUIT			
SAND			
OYSTER SHELL			
LIGHT GRAY			
CLAY			
PEWTER GREEN			
FRENCH GRAY			
PLATINUM			
TERRA BRONZE			
SEAL			
OLIVE			
PELICAN			
SMOKY ASH			
MOUNTAIN LAKE			
CINNABAR			
COFFEE			
CARIBOU			
MIDNIGHT			
GRAPHITE			
CLOVE			
BEIGE			
ONYX			
BEDROCK			
ELKHORN			
CANYON			
MAHOGANY			
GRIZZLY			
CHESTNUT			

NOT AVAILABLE

PAINTED TEXTURE & SMOOTH

## **12 IN. VERTICAL SIDING**

Function: Base panel for Vertical Board and Batten Part Description: 12 in.X16 ft. 3/8 in. Vertical Panel

#### ACTUAL DIMENSIONS

Exposure: 10-3/4 in. (Between Battens) Overlap: 2.5 in. Minimum (On Batten Trim) Pieces per square: 6.32 Length: 16 ft. Width: 11.84 in. Height: N/A Min. Thickness: 0.315 in. CONSTRUCTION Substrate: Strand LP<sup>®</sup> SmartSide<sup>®</sup> Finish: Diamond Kote<sup>®</sup>

#### WEIGHT

Other: N/A

Per Piece: 20.67 lbs. Per Bundle: 81.4 lbs. Per Pallet: 1736 lbs.

#### PACKAGING

Per Bundle: 4 Per Pallet: 84

## 16 IN. VERTICAL SIDING

Function: Base panel for Vertical Board and Batten; Or Board on board installations Part Description: 16 in.X16 ft. 3/8 in. Vertical Panel

#### ACTUAL DIMENSIONS

Exposure: 13.25 in. (Between Battens) Overlap: 2.5 in. Minimum (On Batten Trim) Pieces per square: 4.68 Length: 16 ft. Width: 15.94 in. Height: N/A Min. Thickness: 0.315 in. CONSTRUCTION

Substrate: Strand LP<sup>®</sup> SmartSide<sup>®</sup> Finish: Diamond Kote<sup>®</sup> Other: N/A

#### WEIGHT

Per Piece: 27.72 lbs. Per Bundle: 27.72 lbs. Per Pallet: 1830 lbs.

#### PACKAGING

Per Bundle: 1 Each Per Pallet: 66

## **3 IN. BATTEN TRIM**

Function: Textured trim board used to accent any substrate Part Description: 19/32 in.X3X16 ft. Smart Trim Cedar

#### ACTUAL DIMENSIONS

Exposure: N/A Overlap: N/A Pieces per square: N/A Length: 16 ft. Width: 2.5 in. Height: N/A Min. Thickness: 0.53 in.

#### CONSTRUCTION

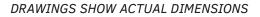
Substrate: Strand LP<sup>®</sup> SmartSide<sup>®</sup> Finish: Diamond Kote<sup>®</sup> Other: N/A

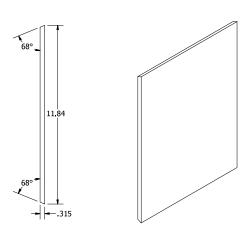
#### WEIGHT

Per Piece: 6.29 lbs. Per Bundle: 25.19 lbs. Per Pallet: 880.6 lbs.

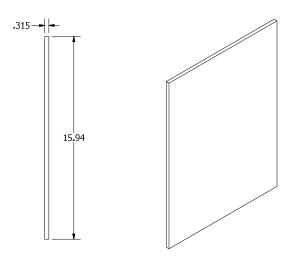
#### PACKAGING

Per Bundle: 4 Per Pallet: 140

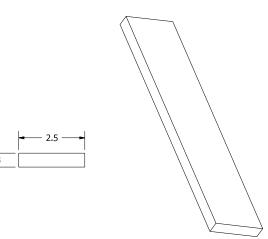




#### DRAWINGS SHOW ACTUAL DIMENSIONS



#### DRAWINGS SHOW ACTUAL DIMENSIONS



8 | Diamond Kote<sup>®</sup> Product Guide

## **COLOR AVAILABILITY CHART PRODUCTS: VERTICAL SIDING & BATTEN TRIM**

	VERTICAL SIDING		BATTEN TRIM
SOLID COLORS	12 IN	16 IN	3 IN
WHITE			
BISCUIT			
SAND			
OYSTER SHELL			
LIGHT GRAY			
CLAY			
PEWTER GREEN			
FRENCH GRAY			
PLATINUM			
TERRA BRONZE			
SEAL			
OLIVE			
PELICAN			
SMOKY ASH			
MOUNTAIN LAKE			
CINNABAR			
COFFEE			
CARIBOU			
MIDNIGHT			
GRAPHITE			
CLOVE			
BEIGE			
ONYX			
BEDROCK			
ELKHORN			
CANYON			
MAHOGANY			
GRIZZLY			
CHESTNUT			

NOT AVAILABLE

PAINTED TEXTURE & SMOOTH

## 4X8 NO GROOVE PANEL - 3/8 IN.

Function: Board & Patten Panel; Exterior Siding; Interior Accent Panel Part Description: 4x8 3/8 in. NGSL Cedar Panel

#### **ACTUAL DIMENSIONS**

Exposure: 48 in. Overlap: 0.563 in. Pieces per square: 3.125 Length: 96 in. Width: 48.563 in. Height: N/A Min. Thickness: 0.315 in. CONSTRUCTION Substrate: Strand LP<sup>®</sup> SmartSide<sup>®</sup> Finish: Diamond Kote® Other: N/A

#### WEIGHT

Per Piece: 43.68 lbs. Per Bundle: N/A Per Pallet: 1966 lbs.

#### PACKAGING

Per Bundle: 1 Each Per Pallet: 45

## 4X9 NO GROOVE PANEL - 3/8 IN.

Function: Board & Patten Panel; Exterior Siding; Interior Accent Panel Part Description: 4x9 3/8 in. NGSL Cedar Panel

#### **ACTUAL DIMENSIONS**

Exposure: 48 in. Overlap: 0.563 in. Pieces per square: 2.77 Length: 108 in. Width: 48.563 in. Height: N/A Min. Thickness: 0.315 in.

#### CONSTRUCTION

Substrate: Strand LP<sup>®</sup> SmartSide<sup>®</sup> Finish: Diamond Kote® Other: N/A

#### WEIGHT

Per Piece: 46.71 lbs. Per Bundle: N/A Per Pallet: 2102 lbs.

#### PACKAGING

Per Bundle: 1 Each Per Pallet: 45

## 4X10 NO GROOVE PANEL - 3/8 IN.

Function: Board & Patten Panel; Exterior Siding; Interior Accent Panel Part Description: 4x10 3/8 in. NGSL Cedar Panel

#### ACTUAL DIMENSIONS

Min. Thickness: 0.315 in.

Exposure: 48 in.

Length: 120 in.

Height: N/A

Width: 48.563 in.

Overlap: 0.563 in.

CONSTRUCTION Substrate: Strand

LP<sup>®</sup> SmartSide<sup>®</sup> Finish: Diamond Kote® Pieces per square: 2.5 Other: N/A

#### WEIGHT

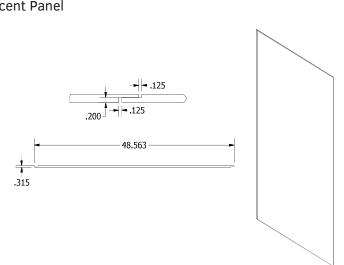
Per Piece: 51.28 lbs. Per Bundle: N/A Per Pallet: 2308 lbs.

#### PACKAGING

Per Bundle: 1 Each Per Pallet: 45

10 | Diamond Kote<sup>®</sup> Product Guide

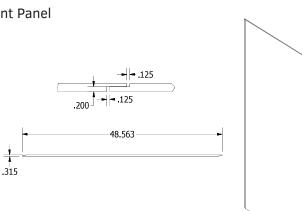
All sizes and product descriptions are listed as nominal dimensions. Refer to product drawings for actual dimensions.



#### DRAWINGS SHOW ACTUAL DIMENSIONS

# 48 563 .315

DRAWINGS SHOW ACTUAL DIMENSIONS



#### DRAWINGS SHOW ACTUAL DIMENSIONS

## **COLOR AVAILABILITY CHART PRODUCTS: NO GROOVE PANEL 3/8 INCH**

SOLID COLORS	4X8	4X9	4X10
WHITE			
BISCUIT			
SAND			
OYSTER SHELL			
LIGHT GRAY			
CLAY			
PEWTER GREEN			
FRENCH GRAY			
PLATINUM			
TERRA BRONZE			
SEAL			
OLIVE			
PELICAN			
SMOKY ASH			
MOUNTAIN LAKE			
CINNABAR			
COFFEE			
CARIBOU			
MIDNIGHT			
GRAPHITE			
CLOVE			
BEIGE			
ONYX			
BEDROCK			
ELKHORN			
CANYON			
MAHOGANY			
GRIZZLY			
CHESTNUT			

NOT AVAILABLE

PAINTED TEXTURE & SMOOTH

## 4X8 8 IN. OC GROOVED PANEL - 3/8 IN.

Function: Exterior Siding; Or Interior Accent Panel Part Description: 4X8 3/8 in. 8 in. OC Smart Pan Cedar

#### **ACTUAL DIMENSIONS**

Exposure: 48 in. Overlap: 0.563 in. Pieces per square: 3.125 Length: 96 in. Width: 48.563 in. Height: N/A Min. Thickness: 0.315 in. CONSTRUCTION Substrate: Strand LP<sup>®</sup> SmartSide<sup>®</sup> Finish: Diamond Kote® Other: N/A

#### WEIGHT

Per Piece: 40.78 lbs. Per Bundle: N/A lbs. Per Pallet: 1835 lbs.

#### PACKAGING

Per Bundle: 1 Each Per Pallet: 45

## 4X9 8 IN. OC GROOVED PANEL - 3/8 IN.

Function: Exterior Siding; Or Interior Accent Panel Part Description: 4X9 3/8 in. 8 in. OC Smart Pan Cedar

#### **ACTUAL DIMENSIONS**

Exposure: 48 in. Overlap: 0.563 in. Pieces per square: 2.77 Length: 108 in. Width: 48.563 in. Height: N/A Min. Thickness: 0.315 in.

#### CONSTRUCTION

Substrate: Strand LP<sup>®</sup> SmartSide<sup>®</sup> Finish: Diamond Kote® Other: N/A

#### WEIGHT

Per Piece: 44.22 lbs. Per Bundle: N/A Per Pallet: 1990 lbs.

#### PACKAGING

Per Bundle: 1 Each Per Pallet: 45

## 4X10 8 IN. OC GROOVED PANEL - 3/8 IN.

Function: Exterior Siding; Or Interior Accent Panel Part Description: 4X10 3/8 in. 8 in. OC Smart Pan Cedar

#### ACTUAL DIMENSIONS

Exposure: 48 in. Overlap: 0.563 in. Pieces per square: 2.5 Length: 120 in. Width: 48.563 in. Height: N/A Min. Thickness: 0.315 in.

#### CONSTRUCTION

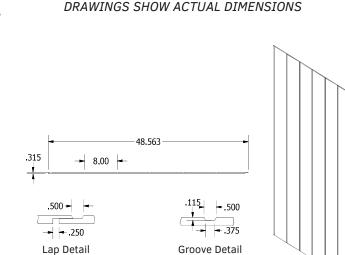
Substrate: Strand LP<sup>®</sup> SmartSide<sup>®</sup> Finish: Diamond Kote® Other: N/A

#### WEIGHT

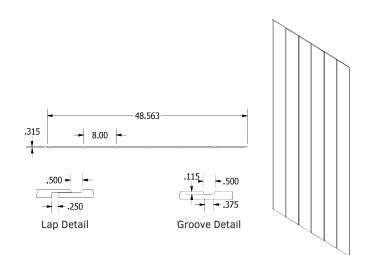
Per Piece: 51 lbs. Per Bundle: N/A Per Pallet: 2295 lbs.

#### PACKAGING

Per Bundle: 1 Each Per Pallet: 45



#### DRAWINGS SHOW ACTUAL DIMENSIONS



DRAWINGS SHOW ACTUAL DIMENSIONS

.115

Groove Detail

- .500

48.563

- 8.00 -

.315

.500

- .250 Lap Detail

12 | Diamond Kote<sup>®</sup> Product Guide

## COLOR AVAILABILITY CHART PRODUCTS: 8 IN. OC GROOVED PANEL 3/8 INCH

SOLID COLORS	4X8	4X9	4X10
WHITE			
BISCUIT			
SAND			
OYSTER SHELL			
LIGHT GRAY			
CLAY			
PEWTER GREEN			
FRENCH GRAY			
PLATINUM			
TERRA BRONZE			
SEAL			
OLIVE			
PELICAN			
SMOKY ASH			
MOUNTAIN LAKE			
CINNABAR			
COFFEE			
CARIBOU			
MIDNIGHT			
GRAPHITE			
CLOVE			
BEIGE			
ONYX			
BEDROCK			
ELKHORN			
CANYON			
MAHOGANY			
GRIZZLY			
CHESTNUT			

NOT AVAILABLE

PAINTED TEXTURE & SMOOTH

## 4X8 8 IN. OC GROOVED PANEL - 7/16 IN.

Function: Exterior Siding; Or Interior Accent Panel Part Description: 4X8 7/16 in. 8 in. OC Smart Pan Cedar

#### ACTUAL DIMENSIONS

Exposure: 48 in. Overlap: 0.563 in. Pieces per square: 3.125 Length: 96 in. Width: 48.563 in. Height: N/A Min. Thickness: 0.375 in. CONSTRUCTION Substrate: Strand LP<sup>®</sup> SmartSide<sup>®</sup> Finish: Diamond Kote<sup>®</sup> Other: N/A

#### WEIGHT

Per Piece: 45.38 lbs. Per Bundle: N/A Per Pallet: 1815.2 lbs.

#### PACKAGING

Per Bundle: 1 Each Per Pallet: 40

## 4X9 8 IN. OC GROOVED PANEL - 7/16 IN.

Function: Exterior Siding; Or Interior Accent Panel Part Description: 4X9 7/16 in. 8 in. OC Smart Pan Cedar

#### ACTUAL DIMENSIONS

Exposure: 48 in. Overlap: 0.563 in. Pieces per square: 2.77 Length: 108 in. Width: 48.563 in. Height: N/A Min. Thickness: 0.375 in.

#### CONSTRUCTION

Substrate: Strand LP<sup>®</sup> SmartSide<sup>®</sup> Finish: Diamond Kote<sup>®</sup> Other: N/A

#### WEIGHT

Per Piece: 51.13 lbs. Per Bundle: N/A Per Pallet: 2045 lbs.

#### PACKAGING

Per Bundle: 1 Each Per Pallet: 40

## 4X10 8 IN. OC GROOVED PANEL - 7/16 IN.

Function: Exterior Siding; Or Interior Accent Panel Part Description: 4X10 7/16 in. 8 in. OC Smart Pan Cedar

#### ACTUAL DIMENSIONS

Exposure: 48 in. Overlap: 0.563 in. Pieces per square: 2.5 Length: 120 in. Width: 48.563 in. Height: N/A Min. Thickness: 0.375 in.

#### CONSTRUCTION

Substrate: Strand LP<sup>®</sup> SmartSide<sup>®</sup> Finish: Diamond Kote<sup>®</sup> Other: N/A

#### WEIGHT

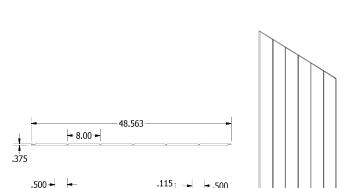
Per Piece: 56.93 lbs. Per Bundle: N/A Per Pallet: 2277.2 lbs.

#### PACKAGING

Per Bundle: 1 Each Per Pallet: 40

14 | Diamond Kote $^{\ensuremath{\mathbb{R}}}$  Product Guide

All sizes and product descriptions are listed as nominal dimensions. Refer to product drawings for actual dimensions.



375

Groove Detail



48 563

+ 8.00 +

.375

.500 +

- - .250

Lap Detail

+ 250

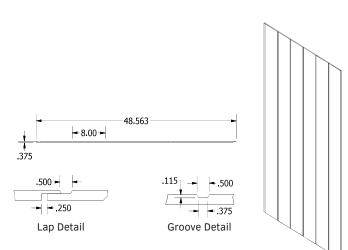
Lap Detail

#### DRAWINGS SHOW ACTUAL DIMENSIONS

.500

Groove Detail

DRAWINGS SHOW ACTUAL DIMENSIONS



#### DRAWINGS SHOW ACTUAL DIMENSIONS

## **COLOR AVAILABILITY CHART PRODUCTS: 8 IN. OC GROOVED PANEL 7/16 INCH**

SOLID COLORS	4X8	4X9	4X10
WHITE			
BISCUIT			
SAND			
OYSTER SHELL			
LIGHT GRAY			
CLAY			
PEWTER GREEN			
FRENCH GRAY			
PLATINUM			
TERRA BRONZE			
SEAL			
OLIVE			
PELICAN			
SMOKY ASH			
MOUNTAIN LAKE			
CINNABAR			
COFFEE			
CARIBOU			
MIDNIGHT			
GRAPHITE			
CLOVE			
BEIGE			
ONYX			
BEDROCK			
ELKHORN			
CANYON			
MAHOGANY			
GRIZZLY			
CHESTNUT			

NOT AVAILABLE

PAINTED TEXTURE & SMOOTH

## 4X8 4 IN. OC GROOVED PANEL - 7/16 IN.

Function: Exterior Siding; Or Interior Accent Panel Part Description: 4X8 7/16 in. 4 in. OC Smart Pan Cedar

#### ACTUAL DIMENSIONS

Exposure: 48 in. Overlap: 0.563 in. Pieces per square: 3.125 Length: 96 in. Width: 48.563 in. Height: N/A Min. Thickness: 0.375 in. CONSTRUCTION Substrate: Strand LP<sup>®</sup> SmartSide<sup>®</sup> Finish: Diamond Kote<sup>®</sup> Other: N/A

#### WEIGHT

Per Piece: 46.67 lbs. Per Bundle: N/A Per Pallet: 1867 lbs.

#### PACKAGING

Per Bundle: 1 Each Per Pallet: 40



Function: Exterior Siding; Or Interior Accent Panel Part Description: 4X9 7/16 in. 4 in. OC Smart Pan Cedar

#### ACTUAL DIMENSIONS

Exposure: 48 in. Overlap: 0.563 in. Pieces per square: 2.77 Length: 108 in. Width: 48.563 in. Height: N/A Min. Thickness: 0.375 in.

#### CONSTRUCTION

Substrate: Strand LP<sup>®</sup> SmartSide<sup>®</sup> Finish: Diamond Kote<sup>®</sup> Other: N/A

#### WEIGHT

Per Piece: 51.67 lbs. Per Bundle: N/A Per Pallet: 2067 lbs.

#### PACKAGING

Per Bundle: 1 Each Per Pallet: 40

## 4X10 4 IN. OC GROOVED PANEL - 7/16 IN.

Function: Exterior Siding; Or Interior Accent Panel Part Description: 4X10 7/16 in. 4 in. OC Smart Pan Cedar

#### ACTUAL DIMENSIONS

Exposure: 48 in. Overlap: 0.563 in. Pieces per square: 2.5 Length: 120 in. Width: 48.563 in. Height: N/A Min. Thickness: 0.375 in.

#### CONSTRUCTION

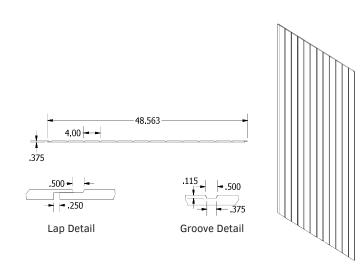
Substrate: LP<sup>®</sup> SmartSide<sup>®</sup> Finish: Diamond Kote<sup>®</sup> Other: N/A

#### WEIGHT

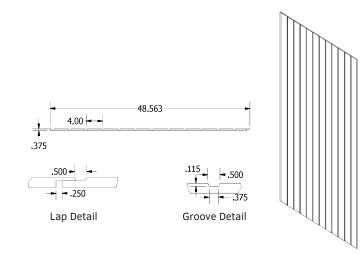
Per Piece: 56.93 lbs. Per Bundle: N/A Per Pallet: 2277 lbs.

#### PACKAGING

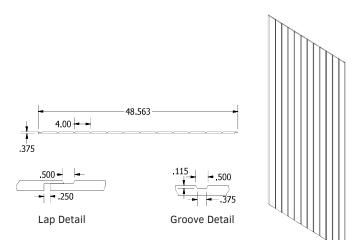
Per Bundle: 1 Each Per Pallet: 40



#### DRAWINGS SHOW ACTUAL DIMENSIONS



DRAWINGS SHOW ACTUAL DIMENSIONS



DRAWINGS SHOW ACTUAL DIMENSIONS

16 | Diamond Kote<sup>®</sup> Product Guide

## **COLOR AVAILABILITY CHART PRODUCTS: 4 IN. OC GROOVED PANEL 7/16 INCH**

SOLID COLORS	4X8	4X9	4X10
WHITE			
BISCUIT			
SAND			
OYSTER SHELL			
LIGHT GRAY			
CLAY			
PEWTER GREEN			
FRENCH GRAY			
PLATINUM			
TERRA BRONZE			
SEAL			
OLIVE			
PELICAN			
SMOKY ASH			
MOUNTAIN LAKE			
CINNABAR			
COFFEE			
CARIBOU			
MIDNIGHT			
GRAPHITE			
CLOVE			
BEIGE			
ONYX			
BEDROCK			
ELKHORN			
CANYON			
MAHOGANY			
GRIZZLY			
CHESTNUT			

NOT AVAILABLE

PAINTED TEXTURE & SMOOTH

## 7 IN. RIGIDSHAKE<sup>™</sup> STAGGERED EDGE

Function: Textured Shake Siding Part Description: RS 7" Stag Shake Ced 7x48

#### ACTUAL DIMENSIONS

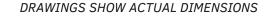
Exposure: 4.875 in. Overlap: 2.125 in. Pieces per square: 61.53 Length: 48 in. Width: 7 in. Height: N/A Min. Thickness: 0.315 in. CONSTRUCTION Substrate: Strand LP<sup>®</sup> SmartSide<sup>®</sup> Finish: Diamond Kote<sup>®</sup> Other: Plastic

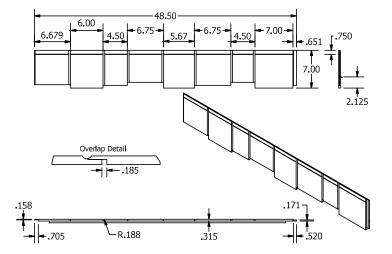
#### WEIGHT

Per Piece: 3.15 lbs. Per Bundle: 12.6 lbs. Per Pallet: 756 lbs.

#### PACKAGING

Per Carton: 4 Per Pallet: 240





## 7 IN. RIGIDSHAKE<sup>™</sup> STRAIGHT EDGE

Function: Textured Shake Siding Part Description: RS 7" Strt Shake Ced 7x48

#### ACTUAL DIMENSIONS

Exposure: 4.875 in. Overlap: 2.125 in. Pieces per square: 61.53 Length: 48 in. Width: 7 in. Height: N/A Min. Thickness: 0.315 in.

#### CONSTRUCTION

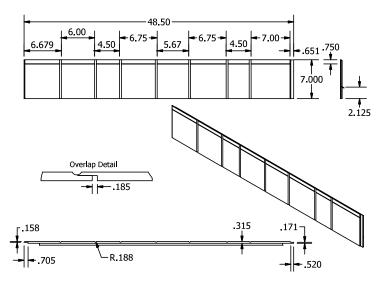
Substrate: Strand LP<sup>®</sup> SmartSide<sup>®</sup> Finish: Diamond Kote<sup>®</sup> Other: Plastic

#### WEIGHT

Per Piece: 3.52 lbs. Per Bundle: 14.08 lbs. Per Pallet: 844.8 lbs.

#### PACKAGING

Per Carton: 4 Per Pallet: 240 DRAWINGS SHOW ACTUAL DIMENSIONS



## COLOR AVAILABILITY CHART PRODUCTS: 7 INCH RIGIDSHAKE™

SOLID COLORS	STAGGERED EDGE	STRAIGHT EDGE
WHITE		
BISCUIT		
SAND		
OYSTER SHELL		
LIGHT GRAY		
CLAY		
PEWTER GREEN		
FRENCH GRAY		
PLATINUM		
TERRA BRONZE		
SEAL		
OLIVE		
PELICAN		
SMOKY ASH		
MOUNTAIN LAKE		
CINNABAR		
COFFEE		
CARIBOU		
MIDNIGHT		
GRAPHITE		
CLOVE		
BEIGE		
ONYX		
BEDROCK		
ELKHORN		
CANYON		
MAHOGANY		
GRIZZLY		
CHESTNUT		

NOT AVAILABLE

PAINTED TEXTURE & SMOOTH



Diamond Kote<sup>®</sup> Product Guide | 19 All sizes and product descriptions are listed as nominal dimensions. Refer to product drawings for actual dimensions.

## 9 IN. RIGIDSHAKE<sup>™</sup> STAGGERED EDGE

Function: Textured Shake Siding Part Description: RS 9" Stag Shake Ced 9x48

#### ACTUAL DIMENSIONS

Exposure: 6.875 in. Overlap: 2.125 in. Pieces per square: 43.63 Length: 48 in. Width: 9 in. Height: N/A Min. Thickness: 0.315 in. Substrate: Strand LP<sup>®</sup> SmartSide<sup>®</sup> Finish: Diamond Kote® **Other: Plastic** 

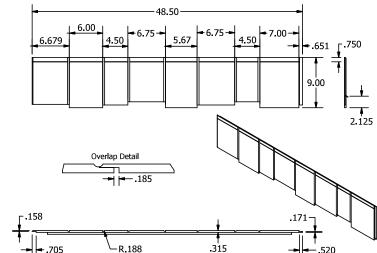
CONSTRUCTION

#### WEIGHT

Per Piece: 4 lbs. Per Bundle: 16 lbs. Per Pallet: 768 lbs.

#### PACKAGING

Per Carton: 4 Per Pallet: 192



## 9 IN. RIGIDSHAKE<sup>™</sup> STRAIGHT EDGE

Function: Textured Shake Siding Part Description: RS 9" Strt Shake WSS Ced 9x48

#### **ACTUAL DIMENSIONS**

Exposure: 6.875 in. Overlap: 2.125 in. Pieces per square: 43.63 Length: 48 in. Width: 9 in. Height: N/A Min. Thickness: 0.315 in.

#### CONSTRUCTION

Substrate: Strand LP<sup>®</sup> SmartSide<sup>®</sup> Finish: Diamond Kote® **Other: Plastic** 

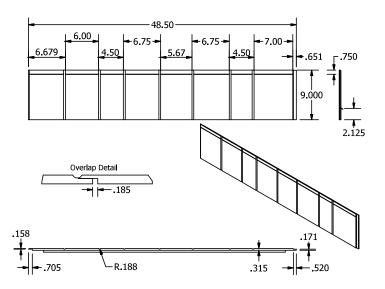
#### WEIGHT

Per Piece: 4.51 lbs. Per Bundle: 18.04 lbs. Per Pallet: 865.92 lbs.

#### PACKAGING

Per Carton: 4 Per Pallet: 192 DRAWINGS SHOW ACTUAL DIMENSIONS

.520



#### 20 | Diamond Kote<sup>®</sup> Product Guide

All sizes and product descriptions are listed as nominal dimensions. Refer to product drawings for actual dimensions.

#### DRAWINGS SHOW ACTUAL DIMENSIONS

## COLOR AVAILABILITY CHART PRODUCTS: 9 INCH RIGIDSHAKE™

SOLID COLORS	STAGGERED EDGE	STRAIGHT EDGE
WHITE		
BISCUIT		
SAND		
OYSTER SHELL		
LIGHT GRAY		
CLAY		
PEWTER GREEN		
FRENCH GRAY		
PLATINUM		
TERRA BRONZE		
SEAL		
OLIVE		
PELICAN		
SMOKY ASH		
MOUNTAIN LAKE		
CINNABAR		
COFFEE		
CARIBOU		
MIDNIGHT		
GRAPHITE		
CLOVE		
BEIGE		
ONYX		
BEDROCK		
ELKHORN		
CANYON		
MAHOGANY		
GRIZZLY		
CHESTNUT		

NOT AVAILABLE

PAINTED TEXTURE & SMOOTH

## **12 IN. RIGIDSHAKE<sup>™</sup> STAGGERED EDGE**

Function: Textured Shake Siding Part Description: RS 12" Stag Shake Ced 12x48

#### ACTUAL DIMENSIONS

Exposure: 9.625 in. Overlap: 2.125 in. Pieces per square: 31.16 Length: 48 in. Width: 11.77 in. Height: N/A Min. Thickness: 0.315 in. Substrate: Strand LP<sup>®</sup> SmartSide<sup>®</sup> Finish: Diamond Kote<sup>®</sup> Other: Plastic

CONSTRUCTION

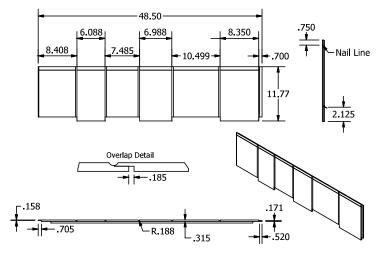
#### WEIGHT

Per Piece: 4.4 lbs. Per Bundle: 21 lbs. Per Pallet: 634 lbs.

#### PACKAGING

Per Carton: 4 Per Pallet: 144

#### DRAWINGS SHOW ACTUAL DIMENSIONS



## **12 IN. RIGIDSHAKE<sup>™</sup> STRAIGHT EDGE**

Function: Textured Shake Siding Part Description: RS 12" Strt Shake Ced 12x48

#### ACTUAL DIMENSIONS

Exposure: 9.625 in. Overlap: 2.125 in. Pieces per square: 31.16 Length: 48 in. Width: 11.77 in. Height: N/A Min. Thickness: 0.315 in.

#### CONSTRUCTION

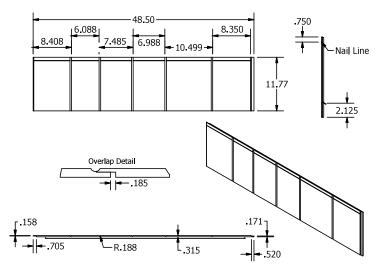
Substrate: Strand LP<sup>®</sup> SmartSide<sup>®</sup> Finish: Diamond Kote<sup>®</sup> Other: Plastic

#### WEIGHT

Per Piece: 4.8 lbs. Per Bundle: 22 lbs. Per Pallet: 691 lbs.

#### PACKAGING

Per Carton: 4 Per Pallet: 144 DRAWINGS SHOW ACTUAL DIMENSIONS



## COLOR AVAILABILITY CHART PRODUCTS: 12 INCH RIGIDSHAKE™

SOLID COLORS	STAGGERED EDGE	STRAIGHT EDGE
WHITE		
BISCUIT		
SAND		
OYSTER SHELL		
LIGHT GRAY		
CLAY		
PEWTER GREEN		
FRENCH GRAY		
PLATINUM		
TERRA BRONZE		
SEAL		
OLIVE		
PELICAN		
SMOKY ASH		
MOUNTAIN LAKE		
CINNABAR		
COFFEE		
CARIBOU		
MIDNIGHT		
GRAPHITE		
CLOVE		
BEIGE		
ONYX		
BEDROCK		
ELKHORN		
CANYON		
MAHOGANY		
GRIZZLY		
CHESTNUT		

NOT AVAILABLE

PAINTED TEXTURE & SMOOTH



## **12 IN. SCALLOP - HISTORIC COLLECTION**

Function: Textured Shape Siding Part Description: Scallop

#### ACTUAL DIMENSIONS

Exposure: 7.75 in. Overlap: 4 in. Pieces per square: 39 Length: 48 in. Width: 11.77 in. Height: N/A Min. Thickness: 0.315 in. Substrate: Strand LP<sup>®</sup> SmartSide<sup>®</sup> Finish: Diamond Kote<sup>®</sup> Other: N/A

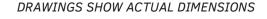
CONSTRUCTION

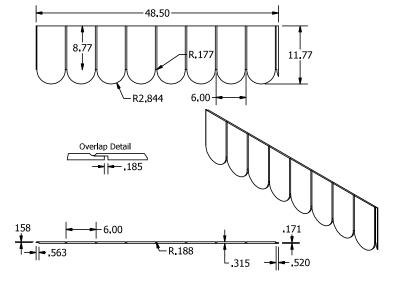
#### WEIGHT

Per Piece: 4.6 lbs. Per Bundle: 21.8 lbs. Per Pallet: 662 lbs.

#### PACKAGING

Per Bundle: 4 Per Pallet: 144





## **12 IN. OCTAGON - HISTORIC COLLECTION**

Function: Textured Shape Siding Part Description: Octagon

#### ACTUAL DIMENSIONS

Exposure: 9.625 in. Overlap: 2.125 in. Pieces per square: 31.16 Length: 48 in. Width: 11.77 in. Height: N/A Min. Thickness: 0.315 in.

#### CONSTRUCTION

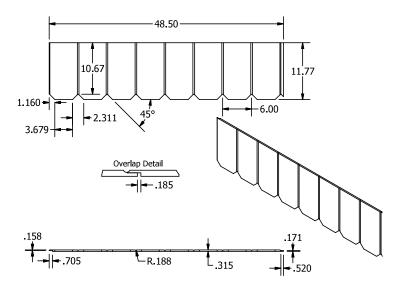
Substrate: Strand LP<sup>®</sup> SmartSide<sup>®</sup> Finish: Diamond Kote<sup>®</sup> Other: N/A

#### WEIGHT

Per Piece: 4.8 lbs. Per Bundle: 22 lbs. Per Pallet: 691 lbs.

#### PACKAGING

Per Bundle: 4 Per Pallet: 144 DRAWINGS SHOW ACTUAL DIMENSIONS



## **COLOR AVAILABILITY CHART PRODUCTS: 12 INCH SCALLOP & OCTAGON**

SOLID COLORS	SCALLOP	OCTAGON
WHITE		
BISCUIT		
SAND		
OYSTER SHELL		
LIGHT GRAY		
CLAY		
PEWTER GREEN		
FRENCH GRAY		
PLATINUM		
TERRA BRONZE		
SEAL		
OLIVE		
PELICAN		
SMOKY ASH		
MOUNTAIN LAKE		
CINNABAR		
COFFEE		
CARIBOU		
MIDNIGHT		
GRAPHITE		
CLOVE		
BEIGE		
ONYX		
BEDROCK		
ELKHORN		
CANYON		
MAHOGANY		
GRIZZLY		
CHESTNUT		

NOT AVAILABLE

PAINTED TEXTURE & SMOOTH

## 4 IN. NAIL FIN OUTSIDE CORNER - 10 FT

Function: One piece design used to trim the outside corners; Part of the exterior siding system Part Description: 5/4X4X10 OSC LP Ced W/Nail Fin

#### ACTUAL DIMENSIONS

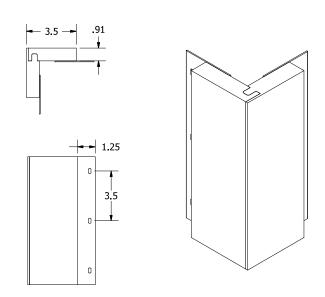
Exposure: 3.5 in. Overlap: N/A Pieces per square: N/A Length: 120 in. Width: 3.5 in. Height: N/A Min. Thickness: 0.91 in. CONSTRUCTION Substrate: Strand LP<sup>®</sup> SmartSide<sup>®</sup> Finish: Diamond Kote<sup>®</sup> Other: Plastic

#### WEIGHT

Per Piece: 19.67 lbs. Per Bundle: 19.67 lbs. Per Pallet: 590.1 lbs.

#### PACKAGING

Per Bundle: 1 Per Pallet: 30



## 6 IN. NAIL FIN OUTSIDE CORNER - 10 FT

Function: One piece design used to trim the outside corners; Part of the exterior siding system Part Description: 5/4X6X10 OSC LP Ced W/Nail Fin

#### ACTUAL DIMENSIONS

Exposure: 5.5 in. Overlap: N/A Pieces per square: N/A Length: 120 Width: 5.5 in. Height: N/A Min. Thickness: 0.91 in.

#### CONSTRUCTION

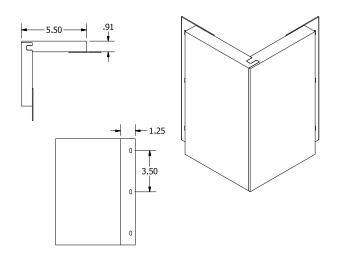
Substrate: Strand LP<sup>®</sup> SmartSide<sup>®</sup> Finish: Diamond Kote<sup>®</sup> Other: Plastic

#### WEIGHT

Per Piece: 32 lbs. Per Bundle: 32 lbs. Per Pallet: 480 lbs.

#### PACKAGING

Per Bundle: 1 Per Pallet: 15



DRAWINGS SHOW ACTUAL DIMENSIONS

DRAWINGS SHOW ACTUAL DIMENSIONS

## **COLOR AVAILABILITY CHART PRODUCTS: NAIL FIN OUTSIDE CORNER - 10 FT**

SOLID COLORS	4 INCH	6 INCH
WHITE		
BISCUIT		
SAND		
OYSTER SHELL		
LIGHT GRAY		
CLAY		
PEWTER GREEN		
FRENCH GRAY		
PLATINUM		
TERRA BRONZE		
SEAL		
OLIVE		
PELICAN		
SMOKY ASH		
MOUNTAIN LAKE		
CINNABAR		
COFFEE		
CARIBOU		
MIDNIGHT		
GRAPHITE		
CLOVE		
BEIGE		
ONYX		
BEDROCK		
ELKHORN		
CANYON		
MAHOGANY		
GRIZZLY		
CHESTNUT		

NOT AVAILABLE

PAINTED TEXTURE & SMOOTH

## **4 IN. NAIL FIN OUTSIDE CORNER - 16 FT**

Function: One piece design used to trim the outside corners; Part of the exterior siding system Part Description: 5/4X4X16 OSC LP Ced W/Nail Fin

#### ACTUAL DIMENSIONS

Exposure: 3.5 in. Overlap: N/A Pieces per square: N/A Length: 192 in. Width: 3.5 in. Height: N/A Min. Thickness: 0.91 in. CONSTRUCTION Substrate: Strand LP<sup>®</sup> SmartSide<sup>®</sup> Finish: Diamond Kote® **Other: Plastic** 

#### WEIGHT

Per Piece: 31.47 lbs. Per Bundle: 31.47 lbs. Per Pallet: 944.1 lbs.

#### PACKAGING

Per Bundle: 1 Per Pallet: 30

## 6 IN. NAIL FIN OUTSIDE CORNER - 16 FT

Function: One piece design used to trim the outside corners; Part of the exterior siding system Part Description: 5/4X6X16 OSC LP Ced W/Nail Fin

#### ACTUAL DIMENSIONS

Exposure: 5.5 in. Overlap: N/A Pieces per square: N/A Length: 192 in. Width: 5.5 in. Height: N/A Min. Thickness: 0.91 in.

#### CONSTRUCTION

Substrate: Strand LP<sup>®</sup> SmartSide<sup>®</sup> Finish: Diamond Kote® Other: Plastic

#### WEIGHT

Per Piece: 52 lbs. Per Bundle: 52 lbs. Per Pallet: 780 lbs.

#### PACKAGING

Per Bundle: 1 Per Pallet: 15

## **3 IN. NAIL FIN INSIDE CORNER - 10 FT**

Function: One piece design used to trim the outside corners; Part of the exterior siding system Part Description: 5/4X3X10 ISC Ced Nail Fin

#### ACTUAL DIMENSIONS

Exposure: 1.50 in. X 1.50 in. Overlap: N/A Pieces per square: N/A Length: 120 in. Width: 2.41 in. Height: N/A Min. Thickness: 0.91 in.

#### CONSTRUCTION

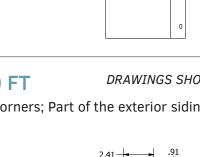
Substrate: Strand LP<sup>®</sup> SmartSide<sup>®</sup> Finish: Diamond Kote® **Other: Plastic** 

#### WEIGHT

Per Piece: 16 lbs. Per Bundle: 16 lbs. Per Pallet: 400 lbs.

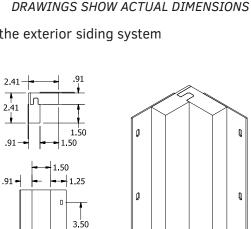
#### PACKAGING

Per Bundle: 1 Per Pallet: 25



.

5.50



0

• n

D

Q

D

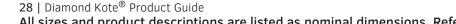
#### DRAWINGS SHOW ACTUAL DIMENSIONS

-1.25

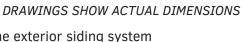
3.50

1 0

Π



All sizes and product descriptions are listed as nominal dimensions. Refer to product drawings for actual dimensions.



- 1.25

3.5

+ ۵

Ο

0

.91

.91

ŧ.

- 3.5 ---

## COLOR AVAILABILITY CHART PRODUCTS: NAIL FIN OUTSIDE CORNER - 16 FT & NAIL FIN INSIDE CORNER - 10 FT

	OUTSIDE CORNER		INSIDE CORNER
SOLID COLORS	4 INCH	6 INCH	3 INCH
WHITE			
BISCUIT			
SAND			
OYSTER SHELL			
LIGHT GRAY			
CLAY			
PEWTER GREEN			
FRENCH GRAY			
PLATINUM			
TERRA BRONZE			
SEAL			
OLIVE			
PELICAN			
SMOKY ASH			
MOUNTAIN LAKE			
CINNABAR			
COFFEE			
CARIBOU			
MIDNIGHT			
GRAPHITE			
CLOVE			
BEIGE			
ONYX			
BEDROCK			
ELKHORN			
CANYON			
MAHOGANY			
GRIZZLY			
CHESTNUT			

NOT AVAILABLE

PAINTED TEXTURE & SMOOTH

# **4 IN. NAIL FIN TRIM**

#### DRAWINGS SHOW ACTUAL DIMENSIONS

Function: Trim boards used around windows, doors, and gable accents; Vertical terminations of siding Part Description: 5/4X4X16 Trim Nail Fin 1.25 — 3.5

#### ACTUAL DIMENSIONS

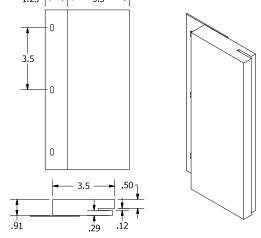
Exposure: 3.5 in. Overlap: N/A Pieces per square: N/A Length: 192 in. Width: 3.5 in. Height: N/A Min. Thickness: 0.91 in. CONSTRUCTION Substrate: Strand LP<sup>®</sup> SmartSide<sup>®</sup> Finish: Diamond Kote® **Other: Plastic** 

#### WEIGHT

Per Piece: 16.67 lbs. Per Bundle: 33.34 lbs. Per Pallet: 1500.3 lbs.

#### PACKAGING

Per Bundle: 2 Per Pallet: 90



### 6 IN. NAIL FIN TRIM

#### DRAWINGS SHOW ACTUAL DIMENSIONS

Function: Trim boards used around windows, doors, and gable accents; Vertical terminations of siding Part Description: 5/4X6X16 Trim Nail Fin

#### ACTUAL DIMENSIONS

Exposure: 5.5 in. Overlap: N/A Pieces per square: N/A Length: 192 in. Width: 5.5 in. Height: N/A Min. Thickness: 0.91 in.

### CONSTRUCTION

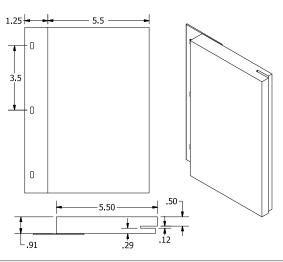
Substrate: Strand LP<sup>®</sup> SmartSide<sup>®</sup> Finish: Diamond Kote® Other: Plastic

#### WEIGHT

Per Piece: 25.33 lbs. Per Bundle: 50.66 lbs. Per Pallet: 1520 lbs.

#### PACKAGING

Per Bundle: 2 Per Pallet: 60



#### DRAWINGS SHOW ACTUAL DIMENSIONS

Function: Trim Clip mounts Nail Fin Trim to the wall Part Description: Trim Clip 3/8 in.X 2 in. Alum 100/Bg 10Bg/Ct

#### ACTUAL DIMENSIONS

Pieces/Trim Board: 12

Min. Thickness: 0.019 in.

**TRIM CLIP** 

Exposure: N/A

Overlap: 0.75 in.

Length: 1.63 in.

Width: 0.38 in.

Height: 1.56 in.

#### CONSTRUCTION

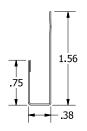
Substrate: Aluminium Finish: Q800 Tufftech® Other: N/A

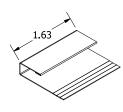
#### WFIGHT

Per Piece: 0.0085 lbs. Per Bundle: 0.85 lbs. Per Pallet: 8.5 lbs.

#### PACKAGING

Per Bundle: 100 Per Pallet: N/A





30 | Diamond Kote<sup>®</sup> Product Guide

# **COLOR AVAILABILITY CHART PRODUCTS: NAIL FIN TRIM & TRIM CLIP**

	NAIL FIN TRIM		TRIM CLIP
SOLID COLORS	4 INCH	6 INCH	3/8X2
WHITE			
BISCUIT			
SAND			
OYSTER SHELL			
LIGHT GRAY			
CLAY			
PEWTER GREEN			
FRENCH GRAY			
PLATINUM			
TERRA BRONZE			
SEAL			
OLIVE			
PELICAN			
SMOKY ASH			
MOUNTAIN LAKE			
CINNABAR			
COFFEE			
CARIBOU			
MIDNIGHT			
GRAPHITE			
CLOVE			
BEIGE			
ONYX			
BEDROCK			
ELKHORN			
CANYON			
MAHOGANY			
GRIZZLY			
CHESTNUT			

NOT AVAILABLE

PAINTED TEXTURE & SMOOTH

# 5/4 X 2 IN. SMART TRIM

Function: Textured trim board used to accent any substrate Part Description: 5/4X2X16 ft. Smart Trim

#### ACTUAL DIMENSIONS

Exposure: N/A Overlap: N/A Pieces per square: N/A Length: 192 in. Width: 1.5 in. Height: N/A Min. Thickness: 0.91 in. CONSTRUCTION

Substrate: Strand LP<sup>®</sup> SmartSide<sup>®</sup> Finish: Diamond Kote<sup>®</sup> Other: N/A

#### WEIGHT

Per Piece: 6.52 lbs. Per Bundle: 13.04 lbs. Per Pallet: 1669.12 lbs.

#### PACKAGING

Per Bundle: 4 Per Pallet: 256

# 5/4 X 3 IN. SMART TRIM

Function: Textured trim board used to accent any substrate Part Description: 5/4X3X16 ft. Smart Trim

#### ACTUAL DIMENSIONS

Exposure: N/A Overlap: N/A Pieces per square: N/A Length: 192 in. Width: 2.5 in. Height: N/A Min. Thickness: 0.91 in. CONSTRUCTION

Substrate: Strand LP<sup>®</sup> SmartSide<sup>®</sup> Finish: Diamond Kote<sup>®</sup> Other: N/A

#### WEIGHT

Per Piece: 12.03 lbs. Per Bundle: 12.03 lbs. Per Pallet: 1948.86 lbs.

#### PACKAGING

Per Bundle: 4 Per Pallet: 162

### 5/4 X 4 IN. SMART TRIM

Function: Textured trim board used to accent any substrate Part Description: 5/4X4X16 ft. Smart Trim

#### ACTUAL DIMENSIONS

Exposure: N/A Overlap: N/A Pieces per square: N/A Length: 192 in. Width: 3.5 in. Height: N/A Min. Thickness: 0.91 in.

#### CONSTRUCTION

Substrate: Strand LP<sup>®</sup> SmartSide<sup>®</sup> Finish: Diamond Kote<sup>®</sup> Other: N/A

#### WEIGHT

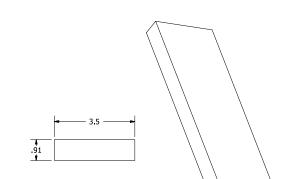
Per Piece: 15.17 lbs. Per Bundle: 30.34 lbs. Per Pallet: 1820.4 lbs.

#### PACKAGING

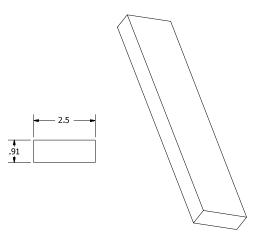
Per Bundle: 2 Per Pallet: 120

32 | Diamond Kote<sup>®</sup> Product Guide

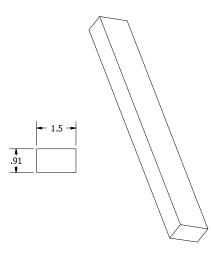
All sizes and product descriptions are listed as nominal dimensions. Refer to product drawings for actual dimensions.



#### DRAWINGS SHOW ACTUAL DIMENSIONS



DRAWINGS SHOW ACTUAL DIMENSIONS



#### DRAWINGS SHOW ACTUAL DIMENSIONS

# **COLOR AVAILABILITY CHART PRODUCTS: SMART TRIM - 5/4 INCH**

SOLID COLORS	2 INCH	3 INCH	4 INCH
WHITE			
BISCUIT			
SAND			
OYSTER SHELL			
LIGHT GRAY			
CLAY			
PEWTER GREEN			
FRENCH GRAY			
PLATINUM			
TERRA BRONZE			
SEAL			
OLIVE			
PELICAN			
SMOKY ASH			
MOUNTAIN LAKE			
CINNABAR			
COFFEE			
CARIBOU			
MIDNIGHT			
GRAPHITE			
CLOVE			
BEIGE			
ONYX			
BEDROCK			
ELKHORN			
CANYON			
MAHOGANY			
GRIZZLY			
CHESTNUT			

NOT AVAILABLE

PAINTED TEXTURE & SMOOTH

# 5/4 X 6 IN. SMART TRIM

Function: Textured trim board used to accent any substrate Part Description: 5/4X6X16 ft. Smart Trim

#### ACTUAL DIMENSIONS

Exposure: N/A Overlap: N/A Pieces per square: N/A Length: 192 in. Width: 5.5 in. Height: N/A Min. Thickness: 0.91 in. CONSTRUCTION Substrate: Strand LP<sup>®</sup> SmartSide<sup>®</sup>

LP<sup>®</sup> SmartSide<sup>®</sup> Finish: Diamond Kote<sup>®</sup> Other: N/A

#### WEIGHT

Per Piece: 24.43 lbs. Per Bundle: 48.86 lbs. Per Pallet: 1710.1 lbs.

#### PACKAGING

Per Bundle: 2 Per Pallet: 70

# 5/4 X 8 IN. SMART TRIM

Function: Textured trim board used to accent any substrate Part Description: 5/4X8X16 ft. Smart Trim

#### ACTUAL DIMENSIONS

Exposure: N/A Overlap: N/A Pieces per square: N/A Length: 192 in. Width: 7.21 in. Height: N/A Min. Thickness: 0.91 in.

#### CONSTRUCTION

Substrate: Strand LP<sup>®</sup> SmartSide<sup>®</sup> Finish: Diamond Kote<sup>®</sup> Other: N/A

#### WEIGHT

Per Piece: 32 lbs. Per Bundle: 64 lbs. Per Pallet: 1920 lbs.

#### PACKAGING

Per Bundle: 2 Per Pallet: 60

### 5/4 X 10 IN. SMART TRIM

Function: Textured trim board used to accent any substrate Part Description: 5/4X10X16 ft. Smart Trim

#### ACTUAL DIMENSIONS

Exposure: N/A Overlap: N/A Pieces per square: N/A Length: 192 in. Width: 9.21 in. Height: N/A Min. Thickness: 0.91 in.

#### CONSTRUCTION

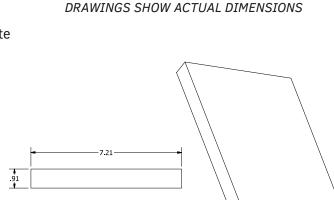
Substrate: Strand LP<sup>®</sup> SmartSide<sup>®</sup> Finish: Diamond Kote<sup>®</sup> Other: N/A

#### WEIGHT

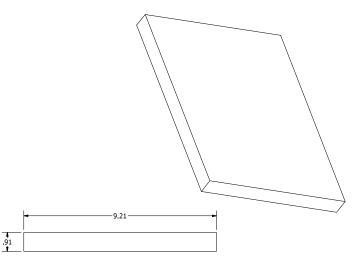
Per Piece: 41 lbs. Per Bundle: 82 lbs. Per Pallet: 1640 lbs.

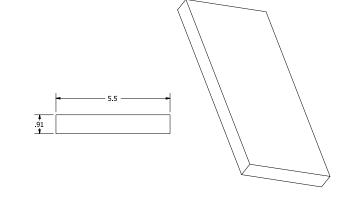
#### PACKAGING

Per Bundle: 2 Per Pallet: 40



#### DRAWINGS SHOW ACTUAL DIMENSIONS





#### DRAWINGS SHOW ACTUAL DIMENSIONS

**34** | Diamond Kote<sup>®</sup> Product Guide

# COLOR AVAILABILITY CHART

# **PRODUCTS: SMART TRIM - 5/4 INCH**

SOLID COLORS	6 INCH	8 INCH	10 INCH
WHITE			
BISCUIT			
SAND			
OYSTER SHELL			
LIGHT GRAY			
CLAY			
PEWTER GREEN			
FRENCH GRAY			
PLATINUM			
TERRA BRONZE			
SEAL			
OLIVE			
PELICAN			
SMOKY ASH			
MOUNTAIN LAKE			
CINNABAR			
COFFEE			
CARIBOU			
MIDNIGHT			
GRAPHITE			
CLOVE			
BEIGE			
ONYX			
BEDROCK			
ELKHORN			
CANYON			
MAHOGANY			
GRIZZLY			
CHESTNUT			

NOT AVAILABLE

PAINTED TEXTURE & SMOOTH

# 5/4 X 12 IN. SMART TRIM

Function: Textured trim board used to accent any substrate Part Description: 5/4X12X16 ft. Smart Trim

#### ACTUAL DIMENSIONS

Exposure: N/A Overlap: N/A Pieces per square: N/A Length: 192 in. Width: 11.21 in. Height: N/A Min. Thickness: 0.91 in. CONSTRUCTION

Substrate: Strand LP<sup>®</sup> SmartSide<sup>®</sup> Finish: Diamond Kote<sup>®</sup> Other: N/A

#### WEIGHT

Per Piece: 48.75 lbs. Per Bundle: 97.5 lbs. Per Pallet: 1950 lbs.

#### PACKAGING

Per Bundle: 2 Per Pallet: 40

# 4/4 X 2 IN. SMART TRIM

Function: Textured trim board used to accent any substrate Part Description: 4/4X2X16 ft. Smart Trim

#### ACTUAL DIMENSIONS

Exposure: N/A Overlap: N/A Pieces per square: N/A Length: 192 in. Width: 1.5 in. Height: N/A Min. Thickness: 0.625 in.

#### CONSTRUCTION

Substrate: Strand LP<sup>®</sup> SmartSide<sup>®</sup> Finish: Diamond Kote<sup>®</sup> Other: N/A

#### WEIGHT

Per Piece: 5.67 lbs. Per Bundle: 5.67 lbs. Per Pallet: 1451.52 lbs.

#### PACKAGING

Per Bundle: 4 Per Pallet: 256

# 4/4 X 3 IN. SMART TRIM

Function: Textured trim board used to accent any substrate Part Description: 4/4X3X16 ft. Smart Trim

#### ACTUAL DIMENSIONS

Exposure: N/A Overlap: N/A Pieces per square: N/A Length: 192 in. Width: 2.5 in. Height: N/A Min. Thickness: 0.625 in.

#### CONSTRUCTION

Substrate: Strand LP<sup>®</sup> SmartSide<sup>®</sup> Finish: Diamond Kote<sup>®</sup> Other: N/A

#### WEIGHT

Per Piece: 8.63 lbs. Per Bundle: 8.63 lbs. Per Pallet: 1398.06 lbs.

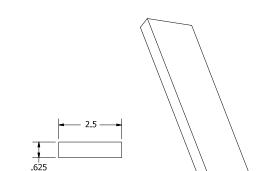
#### PACKAGING

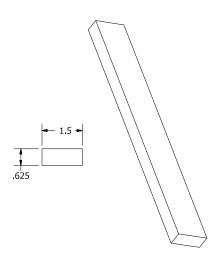
Per Bundle: 4 Per Pallet: 162

**36** | Diamond Kote<sup>®</sup> Product Guide

All sizes and product descriptions are listed as nominal dimensions. Refer to product drawings for actual dimensions.

#### DRAWINGS SHOW ACTUAL DIMENSIONS





DRAWINGS SHOW ACTUAL DIMENSIONS



91

11.21

#### DRAWINGS SHOW ACTUAL DIMENSIONS

# **COLOR AVAILABILITY CHART**

# **PRODUCTS: SMART TRIM - 5/4 INCH & 4/4 INCH**

	5/4 INCH	4/4 INCH		
SOLID COLORS	12 INCH	2 INCH	3 INCH	
WHITE				
BISCUIT				
SAND				
OYSTER SHELL				
LIGHT GRAY				
CLAY				
PEWTER GREEN				
FRENCH GRAY				
PLATINUM				
TERRA BRONZE				
SEAL				
OLIVE				
PELICAN				
SMOKY ASH				
MOUNTAIN LAKE				
CINNABAR				
COFFEE				
CARIBOU				
MIDNIGHT				
GRAPHITE				
CLOVE				
BEIGE				
ONYX				
BEDROCK				
ELKHORN				
CANYON				
MAHOGANY				
GRIZZLY				
CHESTNUT				

NOT AVAILABLE

PAINTED TEXTURE & SMOOTH

PAINTED TEXTURE

Diamond Kote<sup>®</sup> Product Guide | 37 All sizes and product descriptions are listed as nominal dimensions. Refer to product drawings for actual dimensions.

# 4/4 X 4 IN. SMART TRIM

Function: Textured trim board used to accent any substrate Part Description: 4/4X4X16 ft. Smart Trim

#### ACTUAL DIMENSIONS

Exposure: N/A Overlap: N/A Pieces per square: N/A Length: 192 in. Width: 3.5 in. Height: N/A Min. Thickness: 0.625 in. CONSTRUCTION

Substrate: Strand LP<sup>®</sup> SmartSide<sup>®</sup> Finish: Diamond Kote<sup>®</sup> Other: N/A

#### WEIGHT

Per Piece: 11.19 lbs. Per Bundle: 22.38 lbs. Per Pallet: 1342.8 lbs.

#### PACKAGING

Per Bundle: 2 Per Pallet: 120

# 4/4 X 6 IN. SMART TRIM

Function: Textured trim board used to accent any substrate Part Description: 4/4X6X16 ft. Smart Trim

#### ACTUAL DIMENSIONS

Pieces per square: N/A

Min. Thickness: 0.625 in.

Exposure: N/A

Length: 192 in.

Width: 5.5 in.

Height: N/A

Overlap: N/A

#### CONSTRUCTION Substrate: Strand LP<sup>®</sup> SmartSide<sup>®</sup>

Finish: Diamond Kote® Other: N/A

#### WEIGHT

Per Piece: 17.14 lbs. Per Bundle: 34.28 lbs. Per Pallet: 1199.8 lbs.

#### PACKAGING

Per Bundle: 2 Per Pallet: 70

# 4/4 X 8 IN. SMART TRIM

Function: Textured trim board used to accent any substrate Part Description: 4/4X8X16 ft. Smart Trim

#### ACTUAL DIMENSIONS

#### CONSTRUCTION Substrate: Strand

Exposure: N/A Overlap: N/A Pieces per square: N/A Length: 192 in. Width: 7.21 in. Height: N/A Min. Thickness: 0.625 in.

LP<sup>®</sup> SmartSide<sup>®</sup> Finish: Diamond Kote<sup>®</sup> Other: N/A

#### WEIGHT

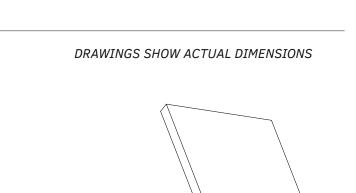
Per Piece: 22.33 lbs. Per Bundle: 44.66 lbs. Per Pallet: 1339.8 lbs.

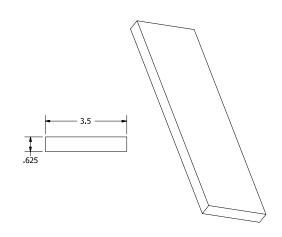
#### PACKAGING

Per Bundle: 2 Per Pallet: 60

38 | Diamond Kote<sup>®</sup> Product Guide

All sizes and product descriptions are listed as nominal dimensions. Refer to product drawings for actual dimensions.





DRAWINGS SHOW ACTUAL DIMENSIONS

5.5

625

#### DRAWINGS SHOW ACTUAL DIMENSIONS

# COLOR AVAILABILITY CHART

# **PRODUCTS: SMART TRIM - 4/4 INCH**

SOLID COLORS	4 INCH	6 INCH	8 INCH
WHITE			
BISCUIT			
SAND			
OYSTER SHELL			
LIGHT GRAY			
CLAY			
PEWTER GREEN			
FRENCH GRAY			
PLATINUM			
TERRA BRONZE			
SEAL			
OLIVE			
PELICAN			
SMOKY ASH			
MOUNTAIN LAKE			
CINNABAR			
COFFEE			
CARIBOU			
MIDNIGHT			
GRAPHITE			
CLOVE			
BEIGE			
ONYX			
BEDROCK			
ELKHORN			
CANYON			
MAHOGANY			
GRIZZLY			
CHESTNUT			

NOT AVAILABLE

PAINTED TEXTURE & SMOOTH

### 4/4 X 10 IN. SMART TRIM

Function: Textured trim board used to accent any substrate Part Description: 4/4X10X16 ft. Smart Trim

#### ACTUAL DIMENSIONS

Exposure: N/A Overlap: N/A Pieces per square: N/A Length: 192 in. Width: 9.21 in. Height: N/A Min. Thickness: 0.625 in. CONSTRUCTION Substrate: Strand LP<sup>®</sup> SmartSide<sup>®</sup> Finish: Diamond Kote<sup>®</sup> Other: N/A

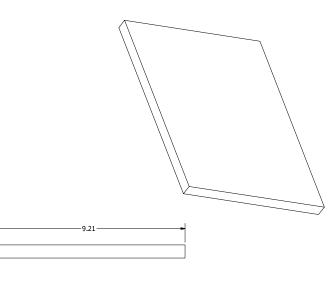
#### WEIGHT

Per Piece: 29 lbs. Per Bundle: 58 lbs. Per Pallet: 1160 lbs.

#### PACKAGING

Per Bundle: 2 Per Pallet: 40

#### DRAWINGS SHOW ACTUAL DIMENSIONS



# 4/4 X 12 IN. SMART TRIM

Function: Textured trim board used to accent any substrate Part Description: 4/4X12X16 ft. Smart Trim

#### ACTUAL DIMENSIONS

Exposure: N/A Overlap: N/A Pieces per square: N/A Length: 192 in. Width: 11.21 in. Height: N/A Min. Thickness: 0.625 in.

#### CONSTRUCTION

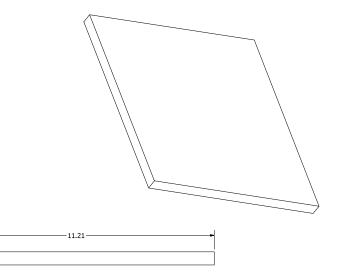
Substrate: Strand LP<sup>®</sup> SmartSide<sup>®</sup> Finish: Diamond Kote<sup>®</sup> Other: N/A

#### WEIGHT

Per Piece: 34.5 lbs. Per Bundle: 69 lbs. Per Pallet: 1380 lbs.

#### PACKAGING

Per Bundle: 2 Per Pallet: 40 DRAWINGS SHOW ACTUAL DIMENSIONS



All sizes and product descriptions are listed as nominal dimensions. Refer to product drawings for actual dimensions.

625

# **COLOR AVAILABILITY CHART PRODUCTS: SMART TRIM - 4/4 INCH**

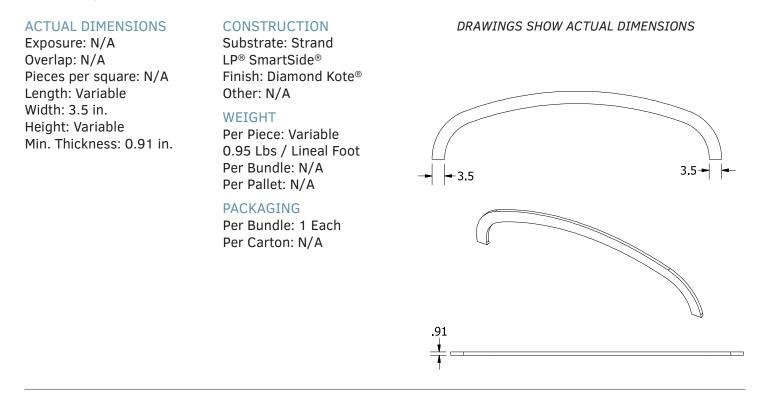
SOLID COLORS	10 INCH	12 INCH
WHITE		
BISCUIT		
SAND		
OYSTER SHELL		
LIGHT GRAY		
CLAY		
PEWTER GREEN		
FRENCH GRAY		
PLATINUM		
TERRA BRONZE		
SEAL		
OLIVE		
PELICAN		
SMOKY ASH		
MOUNTAIN LAKE		
CINNABAR		
COFFEE		
CARIBOU		
MIDNIGHT		
GRAPHITE		
CLOVE		
BEIGE		
ONYX		
BEDROCK		
ELKHORN		
CANYON		
MAHOGANY		
GRIZZLY		
CHESTNUT		

NOT AVAILABLE

PAINTED TEXTURE & SMOOTH

### 4 IN. ARCH TRIM

Function: Premade trim for arched, elliptical or circular windows, doors or other openings Part Description: 4 in. Arch Trim



### **6 IN. ARCH TRIM**

Function: Premade trim for arched, elliptical or circular windows, doors or other openings Part Description: 6 in. Arch Trim

#### ACTUAL DIMENSIONS

Exposure: N/A Overlap: N/A Pieces per square: N/A Length: Variable Width: 5.5 in. Height: Variable Min. Thickness: 0.91 in.

#### CONSTRUCTION

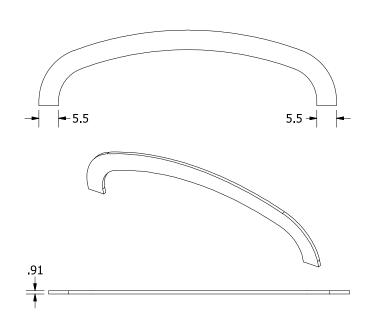
Substrate: Strand LP<sup>®</sup> SmartSide<sup>®</sup> Finish: Diamond Kote<sup>®</sup> Other: N/A

#### WEIGHT

Per Piece: Variable 1.52 Lbs / Lineal Foot Per Bundle: N/A Per Pallet: N/A

#### PACKAGING

Per Bundle: 1 Each Per Carton: N/A



#### DRAWINGS SHOW ACTUAL DIMENSIONS

42 | Diamond Kote<sup>®</sup> Product Guide

# COLOR AVAILABILITY CHART PRODUCTS: ARCH TRIM

SOLID COLORS	4 INCH	6 INCH
WHITE		
BISCUIT		
SAND		
OYSTER SHELL		
LIGHT GRAY		
CLAY		
PEWTER GREEN		
FRENCH GRAY		
PLATINUM		
TERRA BRONZE		
SEAL		
OLIVE		
PELICAN		
SMOKY ASH		
MOUNTAIN LAKE		
CINNABAR		
COFFEE		
CARIBOU		
MIDNIGHT		
GRAPHITE		
CLOVE		
BEIGE		
ONYX		
BEDROCK		
ELKHORN		
CANYON		
MAHOGANY		
GRIZZLY		
CHESTNUT		

NOT AVAILABLE

PAINTED TEXTURE & SMOOTH

### **4 IN. KEYSTONE**

Function: Accent piece used with lineal trim on arched, circular windows, doors or other straight trim openings Part Description: 4 in. Keystone

#### ACTUAL DIMENSIONS

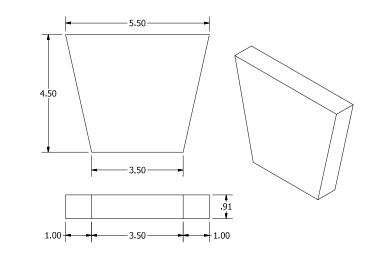
Exposure: N/A Overlap: N/A Pieces per square: N/A Length: N/A Width: 5.5 in. Height: 4.5 in. Min. Thickness: 0.91 in. CONSTRUCTION Substrate: Strand LP<sup>®</sup> SmartSide<sup>®</sup> Finish: Diamond Kote<sup>®</sup> Other: N/A

#### WEIGHT

Per Piece: 0.2 lbs. Per Bundle: 0.2 lbs. Per Pallet: N/A lbs.

#### PACKAGING

Per Bundle: 1 Each Per Carton: N/A



DRAWINGS SHOW ACTUAL DIMENSIONS

### **6 IN. KEYSTONE**

Function: Accent piece used with lineal trim on arched, circular windows, doors or other straight trim openings Part Description: 6 in. Keystone

#### ACTUAL DIMENSIONS

Exposure: N/A Overlap: N/A Pieces per square: N/A Length: N/A Width: 7.5 in. Height: 6.5 in. Min. Thickness: 0.91 in.

#### CONSTRUCTION

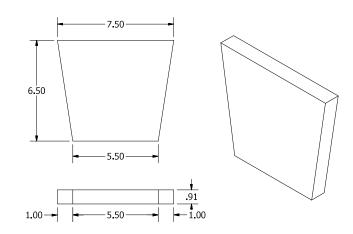
Substrate: Strand LP<sup>®</sup> SmartSide<sup>®</sup> Finish: Diamond Kote<sup>®</sup> Other: N/A

#### WEIGHT

Per Piece: 1 lbs. Per Bundle: 1 lbs. Per Pallet: N/A

#### PACKAGING

Per Bundle: 1 Each Per Carton: N/A



DRAWINGS SHOW ACTUAL DIMENSIONS

44 | Diamond Kote<sup>®</sup> Product Guide

# **COLOR AVAILABILITY CHART PRODUCTS: KEYSTONE**

SOLID COLORS	4 INCH	6 INCH
WHITE		
BISCUIT		
SAND		
OYSTER SHELL		
LIGHT GRAY		
CLAY		
PEWTER GREEN		
FRENCH GRAY		
PLATINUM		
TERRA BRONZE		
SEAL		
OLIVE		
PELICAN		
SMOKY ASH		
MOUNTAIN LAKE		
CINNABAR		
COFFEE		
CARIBOU		
MIDNIGHT		
GRAPHITE		
CLOVE		
BEIGE		
ONYX		
BEDROCK		
ELKHORN		
CANYON		
MAHOGANY		
GRIZZLY		
CHESTNUT		

NOT AVAILABLE

PAINTED TEXTURE & SMOOTH

# 4X4 PRO-POST WRAP<sup>™</sup>

#### DRAWINGS SHOW ACTUAL DIMENSIONS

5.075

4.02

53

5.075

6.02

4.02

.53

4.02

5.075

7.075

п

Function: Decorative wrap for use on porches and decks around structural and non-structural items Part Description: Pro-Post Wrap 4X4 12 ft. LP Ced 4Pc+Glue Kit

#### ACTUAL DIMENSIONS

Exposure: N/A Overlap: N/A Pieces per square: N/A Length: 144 in. Width: 5.075 in. Height: 5.075 in. Min. Thickness: 0.53 in. CONSTRUCTION Substrate: Strand LP<sup>®</sup> SmartSide<sup>®</sup> Finish: Diamond Kote<sup>®</sup> Other: Glue Kit Included

#### WEIGHT

Per Piece: N/A Per Bundle: 35 lbs. Per Pallet: 1050 lbs.

#### PACKAGING

Per Bundle: 1 Per Pallet: 30

# 4X6 PRO-POST WRAP<sup>™</sup>

DRAWINGS SHOW ACTUAL DIMENSIONS

Function: Decorative wrap for use on porches and decks around structural and non-structural items Part Description: Pro-Post Wrap 4X6 12 ft. LP Ced 4Pc+Glue Kit

#### ACTUAL DIMENSIONS

Exposure: N/A Overlap: N/A Pieces per square: N/A Length: 144 in. Width: 7.075 in. Height: 5.075 in. Min. Thickness: 0.53 in.

#### CONSTRUCTION

Substrate: Strand LP<sup>®</sup> SmartSide<sup>®</sup> Finish: Diamond Kote<sup>®</sup> Other: Glue Kit Included

#### WEIGHT

Per Piece: N/A Per Bundle: 42 Per Pallet: 1134

#### PACKAGING

Per Bundle: 1 Per Pallet: N/A

### 6X6 PRO-POST WRAP<sup>™</sup>

#### DRAWINGS SHOW ACTUAL DIMENSIONS

Function: Decorative wrap for use on porches and decks around structural and non-structural items Part Description: Pro-Post Wrap 6X6 12 ft. LP Ced 4Pc+Glue Kit

#### ACTUAL DIMENSIONS

Exposure: N/A Overlap: N/A Pieces per square: N/A Length: 144 in. Width: 7.075 in. Height: 7.075 in. Min. Thickness: 0.53 in.

#### CONSTRUCTION

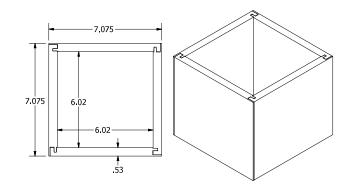
Substrate: Strand LP<sup>®</sup> SmartSide<sup>®</sup> Finish: Diamond Kote<sup>®</sup> Other: Glue Kit Included

#### WEIGHT

Per Piece: N/A Per Bundle: 49 lbs. Per Pallet: 1176 lbs.

#### PACKAGING

Per Bundle: 1 Per Pallet: 24



46 | Diamond Kote<sup>®</sup> Product Guide

# COLOR AVAILABILITY CHART PRODUCTS: PRO-POST WRAP™

SOLID COLORS	4X4	4X6	6X6
WHITE			
BISCUIT			
SAND			
OYSTER SHELL			
LIGHT GRAY			
CLAY			
PEWTER GREEN			
FRENCH GRAY			
PLATINUM			
TERRA BRONZE			
SEAL			
OLIVE			
PELICAN			
SMOKY ASH			
MOUNTAIN LAKE			
CINNABAR			
COFFEE			
CARIBOU			
MIDNIGHT			
GRAPHITE			
CLOVE			
BEIGE			
ONYX			
BEDROCK			
ELKHORN			
CANYON			
MAHOGANY			
GRIZZLY			
CHESTNUT			

NOT AVAILABLE

PAINTED TEXTURE & SMOOTH

### **6 IN. PLOWED FASCIA**

Function: Textured fascia to complete soffit system, covers 4" sub-fascia Part Description: Fascia 6 in. Plow 4/4 Smart Ced

#### ACTUAL DIMENSIONS

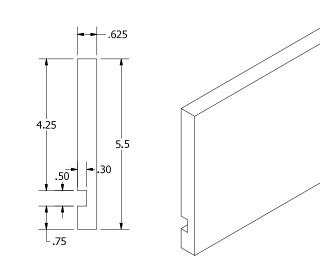
Exposure: N/A Overlap: N/A Pieces per square: N/A Length: 192 in. Width: 5.5 in. Height: N/A Min. Thickness: 0.625 in. CONSTRUCTION Substrate: Strand LP<sup>®</sup> SmartSide<sup>®</sup> Finish: Diamond Kote<sup>®</sup> Other: N/A

#### WEIGHT

Per Piece: 16.66 Per Bundle: 33.32 Per Pallet: 1166

#### PACKAGING

Per Bundle: 2 Per Pallet: 70



### **8 IN. PLOWED FASCIA**

Function: Textured fascia to complete soffit system, covers 6" sub-fascia Part Description: Fascia 8 in. Plow 4/4 Smart Ced

#### ACTUAL DIMENSIONS

Exposure: N/A Overlap: N/A Pieces per square: N/A Length: 192 in. Width: 7.21 in. Height: N/A Min. Thickness: 0.625 in.

#### CONSTRUCTION

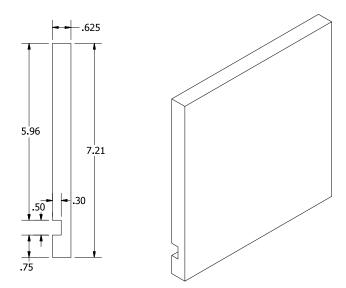
Substrate: Strand LP<sup>®</sup> SmartSide<sup>®</sup> Finish: Diamond Kote<sup>®</sup> Other: N/A

#### WEIGHT

Per Piece: 22 lbs. Per Bundle: 44 lbs. Per Pallet: 1320 lbs.

#### PACKAGING

Per Bundle: 2 Per Pallet: 60



DRAWINGS SHOW ACTUAL DIMENSIONS

All sizes and product descriptions are listed as nominal dimensions. Refer to product drawings for actual dimensions.

#### DRAWINGS SHOW ACTUAL DIMENSIONS

# **COLOR AVAILABILITY CHART PRODUCTS: PLOWED FASCIA**

SOLID COLORS	6 INCH	8 INCH
WHITE		
BISCUIT		
SAND		
OYSTER SHELL		
LIGHT GRAY		
CLAY		
PEWTER GREEN		
FRENCH GRAY		
PLATINUM		
TERRA BRONZE		
SEAL		
OLIVE		
PELICAN		
SMOKY ASH		
MOUNTAIN LAKE		
CINNABAR		
COFFEE		
CARIBOU		
MIDNIGHT		
GRAPHITE		
CLOVE		
BEIGE		
ONYX		
BEDROCK		
ELKHORN		
CANYON		
MAHOGANY		
GRIZZLY		
CHESTNUT		

NOT AVAILABLE

PAINTED TEXTURE & SMOOTH

### **4X8 NO GROOVE SOFFIT**

Function: Textured soffit panels for porches and large overhangs Part Description: 4X8 3/8 in. Smart Soffit Ced No Groove

#### ACTUAL DIMENSIONS Exposure: 47.875 in. Overlap: N/A Pieces per square: 3.125 in. Length: 96 in. Width: 47.875 in. Height: N/A

Min. Thickness: 0.315 in.

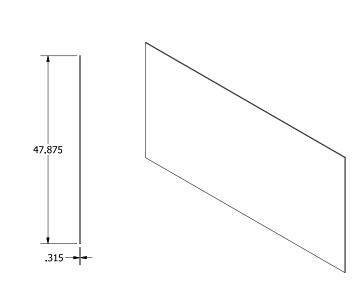
CONSTRUCTION Substrate: Strand LP<sup>®</sup> SmartSide<sup>®</sup> Finish: Diamond Kote<sup>®</sup> Other: N/A

#### WEIGHT

Per Piece: 41.78 lbs. Per Bundle: N/A Per Pallet: 1880.1lbs.

#### PACKAGING

Per Bundle: 1 Each Per Pallet: 45



DRAWINGS SHOW ACTUAL DIMENSIONS

# **10 FT SOFFIT CHANNEL**

Function: Channel provides cover and concealment of the required expansion gap on LP<sup>®</sup> SmartSide<sup>®</sup> Soffit Part Description: 1–1/2 in x 10 ft. WG Soffit Channel

#### ACTUAL DIMENSIONS

Exposure: 120 in. Overlap: N/A Pieces per square: N/A Length: 120 in. Width: 1.5 in. Height: N/A Min. Thickness: 0.019 in.

#### CONSTRUCTION

Substrate: Aluminium Finish: Coordinating Color Matches Other: N/A

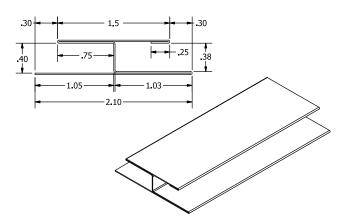
#### WEIGHT

Per Piece: 1.3 lbs. Per Carton: 13 lbs. Per Pallet: 820 lbs.

#### PACKAGING

Per Carton: 10 pcs Per Pallet: 630 pcs





# **COLOR AVAILABILITY CHART PRODUCTS: NO GROOVE SOFFIT & 10 FT SOFFIT CHANNEL**

	NO GROOVE SOF- FIT	SOFFIT CHANNEL
SOLID COLORS	4X8	10 FT
WHITE		
BISCUIT		
SAND		
OYSTER SHELL		
LIGHT GRAY		
CLAY		
PEWTER GREEN		
FRENCH GRAY		
PLATINUM		
TERRA BRONZE		
SEAL		
OLIVE		
PELICAN		
SMOKY ASH		
MOUNTAIN LAKE		
CINNABAR		
COFFEE		
CARIBOU		
MIDNIGHT		
GRAPHITE		
CLOVE		
BEIGE		
ONYX		
BEDROCK		
ELKHORN		
CANYON		
MAHOGANY		
GRIZZLY		
CHESTNUT		

NOT AVAILABLE

PAINTED TEXTURE

COORDINATING COLOR

# **12 IN. SOFFIT VENTED**

Function: Soffit panel when venting is required Part Description: 12X16 ft. 3/8 in. Smart Vented Soffit

#### ACTUAL DIMENSIONS

Exposure: N/A Overlap: N/A Pieces per square: N/A Ventilation: 10 Net Free Air, 10 sq. In. / Lin. Ft. Length: 192 in. Width: 11.94 in. Height: N/A Min. Thickness: 0.315 in. CONSTRUCTION Substrate: Strand LP<sup>®</sup> SmartSide<sup>®</sup>

LP<sup>®</sup> SmartSide<sup>®</sup> Finish: Diamond Kote<sup>®</sup> Other: N/A

#### WEIGHT

Per Piece: 22.05 lbs. Per Bundle: N/A Per Pallet: 1940.4 lbs.

#### PACKAGING

Per Bundle: 1 Each Per Pallet: 88

# **16 IN. SOFFIT VENTED**

Function: Soffit panel when venting is required Part Description: 16X16 ft. 3/8 in. Smart Vented Soffit

#### ACTUAL DIMENSIONS

Exposure: N/A Overlap: N/A Pieces per square: N/A Ventilation: 10 Net Free Air, 10 sq. In. / Lin. Ft. Length: 192 in. Width: 15.94 in. Height: N/A Min. Thickness: 0.315 in. CONSTRUCTION

Substrate: Strand LP<sup>®</sup> SmartSide<sup>®</sup> Finish: Diamond Kote<sup>®</sup> Other: N/A

#### WEIGHT

Per Piece: 29.4 lbs. Per Bundle: N/A Per Pallet: 1940.4 lbs.

#### PACKAGING

Per Bundle: 1 Each Per Pallet: 66

# 24 IN. SOFFIT VENTED

Function: Soffit panel when venting is required Part Description: 24X16 ft. 3/8 in. Smart Vented Soffit

#### ACTUAL DIMENSIONS

Pieces per square: N/A Ventilation: 10 Net Free Air,

Min. Thickness: 0.315 in.

10 sq. In. / Lin. Ft.

Lenath: 192 in.

Width: 23.94 in.

Height: N/A

Exposure: N/A

Overlap: N/A

#### CONSTRUCTION

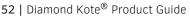
Substrate: Strand LP<sup>®</sup> SmartSide<sup>®</sup> Finish: Diamond Kote<sup>®</sup> Other: N/A

#### WEIGHT

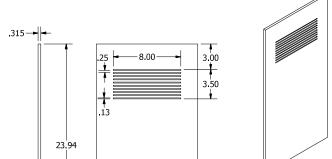
Per Piece: 42.73 lbs. Per Bundle: N/A Per Pallet: 1880.12 lbs.

#### PACKAGING

Per Bundle: 1 Each Per Pallet: 44



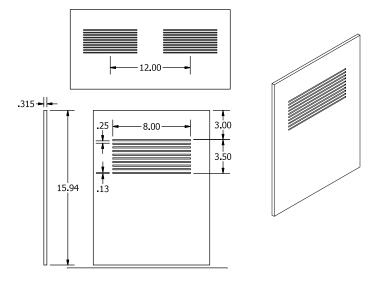
All sizes and product descriptions are listed as nominal dimensions. Refer to product drawings for actual dimensions.



-12.00-

#### DRAWINGS SHOW ACTUAL DIMENSIONS

#### DRAWINGS SHOW ACTUAL DIMENSIONS



### DRAWINGS SHOW ACTUAL DIMENSIONS

3.00

3.50

12.00

8.00

.25

Ā

+

.13

11.94

.315

# **COLOR AVAILABILITY CHART PRODUCTS: SOFFIT - VENTED**

SOLID COLORS	12 INCH	16 INCH	24 INCH
WHITE			
BISCUIT			
SAND			
OYSTER SHELL			
LIGHT GRAY			
CLAY			
PEWTER GREEN			
FRENCH GRAY			
PLATINUM			
TERRA BRONZE			
SEAL			
OLIVE			
PELICAN			
SMOKY ASH			
MOUNTAIN LAKE			
CINNABAR			
COFFEE			
CARIBOU			
MIDNIGHT			
GRAPHITE			
CLOVE			
BEIGE			
ONYX			
BEDROCK			
ELKHORN			
CANYON			
MAHOGANY			
GRIZZLY			
CHESTNUT			

NOT AVAILABLE

PAINTED TEXTURE & SMOOTH

# 12 IN. SOFFIT SOLID

Function: Soffit panel when venting is not necessary Part Description: 12X16 ft. 3/8 in. Smart Cedar Solid Soffit

#### ACTUAL DIMENSIONS

Exposure: N/A Overlap: N/A Pieces per square: N/A Length: 192 in. Width: 11.94 in. Height: N/A Min. Thickness: 0.315 in. CONSTRUCTION Substrate: Strand LP<sup>®</sup> SmartSide<sup>®</sup> Finish: Diamond Kote<sup>®</sup> Other: N/A

#### WEIGHT

Per Piece: 23.38 lbs. Per Bundle: N/A Per Pallet: 2057.44 lbs.

#### PACKAGING

Per Bundle: 1 Each Per Pallet: 88

### **16 IN. SOFFIT SOLID**

Function: Soffit panel when venting is not necessary Part Description: 16X16 ft. 3/8 in. Smart Cedar Solid Soffit

#### ACTUAL DIMENSIONS

Exposure: N/A Overlap: N/A Pieces per square: N/A Length: 192 in. Width: 15.94 in. Height: N/A Min. Thickness: 0.315 in.

#### CONSTRUCTION

Substrate: Strand LP<sup>®</sup> SmartSide<sup>®</sup> Finish: Diamond Kote<sup>®</sup> Other: N/A

#### WEIGHT

Per Piece: 30.15 lbs. Per Bundle: N/A Per Pallet: 1989.9 lbs.

#### PACKAGING

Per Bundle: 1 Each Per Pallet: 66

### 24 IN. SOFFIT SOLID

Function: Soffit panel when venting is not necessary Part Description: 24X16 ft. 3/8 in. Smart Cedar Solid Soffit

#### ACTUAL DIMENSIONS

Pieces per square: N/A

Min. Thickness: 0.315 in.

Exposure: N/A

Length: 192 in.

Width: 23.94 in.

Height: N/A

Overlap: N/A

Substrate: Strand LP® SmartSide® Finish: Diamond Kote® Other: N/A

CONSTRUCTION

#### WEIGHT

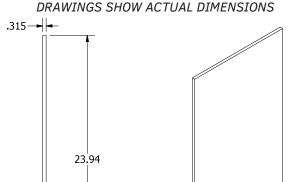
Per Piece: 46.18 lbs. Per Bundle: N/A Per Pallet: 2031.92 lbs.

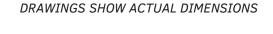
#### PACKAGING

Per Bundle: 1 Each Per Pallet: 44



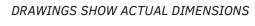
All sizes and product descriptions are listed as nominal dimensions. Refer to product drawings for actual dimensions.

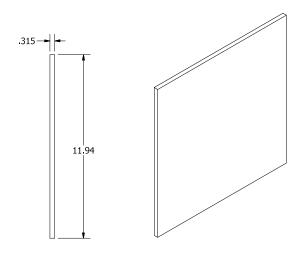




.315---

15.94





# **COLOR AVAILABILITY CHART PRODUCTS: SOFFIT - SOLID**

SOLID COLORS	12 INCH	16 INCH	24 INCH
WHITE			
BISCUIT			
SAND			
OYSTER SHELL			
LIGHT GRAY			
CLAY			
PEWTER GREEN			
FRENCH GRAY			
PLATINUM			
TERRA BRONZE			
SEAL			
OLIVE			
PELICAN			
SMOKY ASH			
MOUNTAIN LAKE			
CINNABAR			
COFFEE			
CARIBOU			
MIDNIGHT			
GRAPHITE			
CLOVE			
BEIGE			
ONYX			
BEDROCK			
ELKHORN			
CANYON			
MAHOGANY			
GRIZZLY			
CHESTNUT			

NOT AVAILABLE

PAINTED TEXTURE & SMOOTH

# **DIVERTER FLASHING**

DRAWINGS SHOW ACTUAL DIMENSIONS

Function: Diverts roof water runoff away from siding to roof intersections Part Description: Dryflekt Diverter Flash Poly 6X6X14.5

#### ACTUAL DIMENSIONS

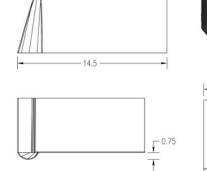
Exposure: N/A Overlap: N/A Pieces per square: N/A Length: 14.5 in. Width: 6 in. Height: 6 in. Min. Thickness: 0.125 CONSTRUCTION Substrate: Thermoplastic Polyolefin (TPO) Finish: Through Molded Color

#### WEIGHT

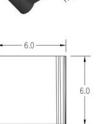
Per Piece: 0.56 lbs. Per Carton: 14 lbs. Per Pallet: N/A

#### PACKAGING

Per Bundle: 1 Each Per Carton: 25



1.84



### **DRIP CAP**

DRAWINGS SHOW ACTUAL DIMENSIONS

Function: Protects top edge of horizontal trims against water penetration Part Description: 1 in.X10/0 Drip Cap Sm Alum

#### ACTUAL DIMENSIONS

Exposure: 0.31 in. Overlap: N/A Pieces per square: N/A Length: 120 in. Width: 1.00 in. Height: 1.84 in. Min. Thickness: 0.019 in.

#### CONSTRUCTION

Substrate: Aluminium Finish: Coordinating color matches

#### WEIGHT

Per Piece: 0.70 lbs. Per Carton: 17.5 lbs. Per Pallet: 735 lbs.

#### PACKAGING

Per Carton: 25 Per Pallet: 1050

### SPACER FLASHING

#### DRAWINGS SHOW ACTUAL DIMENSIONS

Function: Spacer used to keep siding and trim products the required distance away from roof lines or decking Part Description: 1 in.x2 in. 10 ft. Spacer Flash

1.53

.31

1 00

#### ACTUAL DIMENSIONS

Exposure: 2 in. Overlap: N/A Pieces per square: N/A Length: 120 in. Width: 1 in. Height: 4 in. Min. Thickness: 0.019 in.

#### CONSTRUCTION

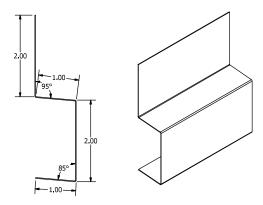
Substrate: Woodgrain Embossed Aluminium Finish: Coordinating color matches

#### WEIGHT

Per Piece: 1.10 lbs. Per Carton: 11 lbs. Per Pallet: N/A



Per Carton: 10 Per Pallet: N/A



56 | Diamond Kote® Product Guide

# COLOR AVAILABILITY CHART

# **PRODUCTS: FLASHINGS**

SOLID COLORS	DIVERTER	DRIP CAP	SPACER
WHITE			
BISCUIT			
SAND			
OYSTER SHELL			
LIGHT GRAY			
CLAY			
PEWTER GREEN			
FRENCH GRAY			
PLATINUM			
TERRA BRONZE			
SEAL			
OLIVE			
PELICAN			
SMOKY ASH			
MOUNTAIN LAKE			
CINNABAR			
COFFEE			
CARIBOU			
MIDNIGHT			
GRAPHITE			
CLOVE			
BEIGE			
ONYX			
BEDROCK			
ELKHORN			
CANYON			
MAHOGANY			
GRIZZLY			
CHESTNUT			

NOT AVAILABLE

COLOR MATCH

COORDINATING COLOR

### **BRICK LEDGE FLASHING**

Function: Flashing used above stone or brick sills when transitioning to a different cladding Part Description: 2 in.x10 ft. Brick Ledge Flash

#### ACTUAL DIMENSIONS

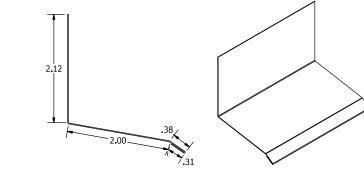
Exposure: 2.38 in. Overlap: N/A Pieces per square: N/A Length: 120 in. Width: N/A Height: 2.12 in. Min. Thickness: 0.019 in. CONSTRUCTION Substrate: Aluminium Finish: Coordinating color matches

#### WEIGHT

Per Piece: 1.10 lbs. Per Carton: 11 lbs. Per Pallet: N/A

#### PACKAGING

Per Carton: 10 Per Pallet: N/A



DRAWINGS SHOW ACTUAL DIMENSIONS

# **Z-FLASH**

Function: Protects top edge of horizontal panel joints against water penetration Part Description: 7/16 in. X 10/0 Z Flash Sm Alum

#### ACTUAL DIMENSIONS

Exposure: 0.31 in. Overlap: N/A Pieces per square: N/A Length: 120 in. Width: 0.44 in. Height: 2.41 in. Min. Thickness: 0.019 in.

#### CONSTRUCTION

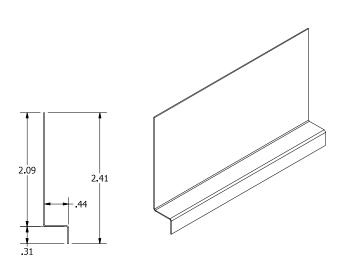
Substrate: Aluminium Finish: Coordinating color matches

#### WEIGHT

Per Piece: 0.70 lbs. Per Carton: 17.5 lbs. Per Pallet: 735 lbs.

#### PACKAGING

Per Carton: 25 Per Pallet: 1050



DRAWINGS SHOW ACTUAL DIMENSIONS

#### 58 | Diamond Kote $^{\ensuremath{\mathbb{R}}}$ Product Guide

# COLOR AVAILABILITY CHART PRODUCTS: FLASHINGS

SOLID COLORS	BRICK LEDGE	Z-FLASH
WHITE		
BISCUIT		
SAND		
OYSTER SHELL		
LIGHT GRAY		
CLAY		
PEWTER GREEN		
FRENCH GRAY		
PLATINUM		
TERRA BRONZE		
SEAL		
OLIVE		
PELICAN		
SMOKY ASH		
MOUNTAIN LAKE		
CINNABAR		
COFFEE		
CARIBOU		
MIDNIGHT		
GRAPHITE		
CLOVE		
BEIGE		
ONYX		
BEDROCK		
ELKHORN		
CANYON		
MAHOGANY		
GRIZZLY		
CHESTNUT		

NOT AVAILABLE

COLOR MATCH

COORDINATING COLOR

### **J-CHANNEL**

Function: Caps siding cuts in gable ends when F-Channel design does not allow for easy caulking Part Description: 7/8 in. J Chan Smooth 10 ft.

#### ACTUAL DIMENSIONS

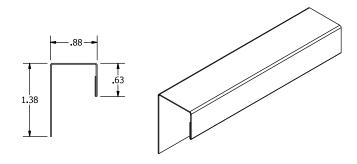
Exposure: 0.63 in. Overlap: N/A Pieces per square: N/A Length: 120 in. Width: 0.88 in. Height: 1.38 in. Min. Thickness: 0.019 in. CONSTRUCTION Substrate: Aluminium Finish: Coordinating color matches Other: N/A

#### WEIGHT

Per Piece: 0.78 lbs. Per Carton: 19.5 lbs. Per Pallet: N/A

#### PACKAGING

Per Carton: 25 Per Pallet: 100



# **TRIM COIL**

Function: For bending custom metal accessories on site Part Description: 24x50 Smooth Trim Coil

#### ACTUAL DIMENSIONS

Exposure: N/A Overlap: N/A Pieces per square: N/A Length: 50 ft. Width: 24 in. Height: N/A Min. Thickness: 0.019 in.

#### CONSTRUCTION

Substrate: Aluminium Finish: Coordinating color matches

#### WEIGHT

Per Piece: 25 lbs. Per Carton: 25 lbs. Per Pallet: 1200 lbs.

#### PACKAGING

Per Carton: 1 Per Pallet: 25

#### DRAWINGS SHOW ACTUAL DIMENSIONS



DRAWINGS SHOW ACTUAL DIMENSIONS

# **COLOR AVAILABILITY CHART PRODUCTS: FLASHINGS**

SOLID COLORS	J-CHANNEL	TRIM COIL
WHITE		QE 503
BISCUIT		QE 351
SAND		QE 177
OYSTER SHELL		QE 509
LIGHT GRAY		QE 361
CLAY		QE 354
PEWTER GREEN		QE 356
FRENCH GRAY		QE 407
PLATINUM		QE 357
TERRA BRONZE		QE 511
SEAL		QE 358
OLIVE		QE 767
PELICAN		QE 355
SMOKY ASH		QE 363
MOUNTAIN LAKE		QE 364
CINNABAR		QE 353
COFFEE		QE 507
CARIBOU		QE 508
MIDNIGHT		QE 657
GRAPHITE		QE 414
CLOVE		QE 656
BEIGE		QE 350
ONYX		QE 518
BEDROCK		QE 363
ELKHORN		QE 507
CANYON		QE 655
MAHOGANY		
GRIZZLY		QE 655
CHESTNUT		

NOT AVAILABLE

COLOR MATCH

COORDINATING COLOR

### UNIVERSAL RIGIDMOUNT<sup>™</sup>

Function: Designed for mounting exterior lighting; intake/exhaust vents Part Description: RigidMount Universal

#### ACTUAL DIMENSIONS


Exposure: N/A Overlap: N/A Pieces per square: N/A Length: N/A Width: 8.25 in. Height: 10.31 in. Min. Thickness: 1.125 in. CONSTRUCTION Substrate: Strand LP<sup>®</sup> SmartSide<sup>®</sup> Finish: Diamond Kote® Other: ABS Back Plate

#### WEIGHT

Per Piece: 2.33 lbs. Per Carton: 23.33 lbs. Per Pallet: N/A

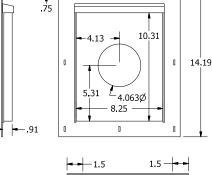
#### PACKAGING

Per Carton: 10 Per Pallet: N/A

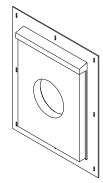


DRAWINGS SHOW ACTUAL DIMENSIONS





8.56



# BLANK UNIVERSAL RIGIDMOUNT<sup>™</sup>

Function: Multi-purpose mounting surface; field modify as needs require Part Description: RigidMount Universal Blank

#### ACTUAL DIMENSIONS

Exposure: N/A Overlap: N/A Pieces per square: N/A Length: N/A Width: 8.25 in. Height: 10.313 in. Min. Thickness: 1.125 in.

#### CONSTRUCTION

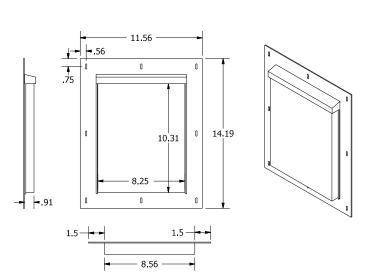
Substrate: Strand LP<sup>®</sup> SmartSide<sup>®</sup> Finish: Diamond Kote® Other: ABS Back Plate

#### WEIGHT

Per Piece: 2.5 lbs. Per Carton: 25 lbs. Per Pallet: N/A

#### PACKAGING

Per Carton: 10 Per Pallet: N/A



DRAWINGS SHOW ACTUAL DIMENSIONS

#### 62 | Diamond Kote<sup>®</sup> Product Guide

# COLOR AVAILABILITY CHART PRODUCTS: RIGIDMOUNT<sup>™</sup> BLOCKS

SOLID COLORS	UNIVERSAL	BLANK UNIVERSAL
WHITE		
BISCUIT		
SAND		
OYSTER SHELL		
LIGHT GRAY		
CLAY		
PEWTER GREEN		
FRENCH GRAY		
PLATINUM		
TERRA BRONZE		
SEAL		
OLIVE		
PELICAN		
SMOKY ASH		
MOUNTAIN LAKE		
CINNABAR		
COFFEE		
CARIBOU		
MIDNIGHT		
GRAPHITE		
CLOVE		
BEIGE		
ONYX		
BEDROCK		
ELKHORN		
CANYON		
MAHOGANY		
GRIZZLY		
CHESTNUT		

NOT AVAILABLE

PAINTED TEXTURE & SMOOTH

# **UL ELECTRICAL RIGIDMOUNT**<sup>™</sup>

Function: Built in drip cap; hidden fastener nailing flange; woodgrain parallel to grain on adjacent siding Part Description: RigidMount UL Electrical

#### ACTUAL DIMENSIONS

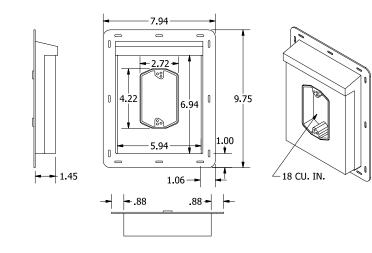
Exposure: N/A Overlap: N/A Pieces per square: N/A Length: N/A Width: 5.94 in. Height: 6.94 in. Min. Thickness: 1.45 in. CONSTRUCTION Substrate: Strand LP® SmartSide® Finish: Diamond Kote® Other: ABS Back Plate

#### WEIGHT

Per Piece: 1.4 lbs. Per Carton: 14 lbs. Per Pallet: N/A

#### PACKAGING

Per Carton: 10 Per Pallet: N/A



# **RECEPTACLE RIGIDMOUNT<sup>™</sup>**

Function: For mounting outlets in remodel situations Part Description: RigidMount Receptacle

#### ACTUAL DIMENSIONS

Exposure: N/A Overlap: N/A Pieces per square: N/A Length: N/A Width: 5.88 in. Height: 7.69 in. Min. Thickness: 1.125 in.

#### CONSTRUCTION

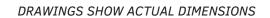
Substrate: Strand LP<sup>®</sup> SmartSide<sup>®</sup> Finish: Diamond Kote<sup>®</sup> Other: ABS Back Plate

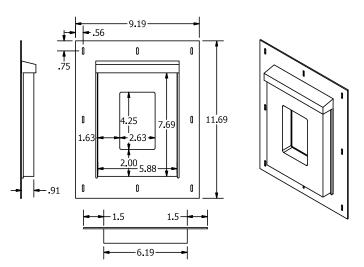
#### WEIGHT

Per Piece: 1.45 lbs. Per Carton: 14.5 lbs. Per Pallet: N/A

#### PACKAGING

Per Carton: 10 Per Pallet: N/A





#### 64 | Diamond Kote<sup>®</sup> Product Guide

All sizes and product descriptions are listed as nominal dimensions. Refer to product drawings for actual dimensions.

#### DRAWINGS SHOW ACTUAL DIMENSIONS

# COLOR AVAILABILITY CHART PRODUCTS: RIGIDMOUNT™ BLOCKS

SOLID COLORS	ELECTRICAL	RECEPTACLE
WHITE		
BISCUIT		
SAND		
OYSTER SHELL		
LIGHT GRAY		
CLAY		
PEWTER GREEN		
FRENCH GRAY		
PLATINUM		
TERRA BRONZE		
SEAL		
OLIVE		
PELICAN		
SMOKY ASH		
MOUNTAIN LAKE		
CINNABAR		
COFFEE		
CARIBOU		
MIDNIGHT		
GRAPHITE		
CLOVE		
BEIGE		
ONYX		
BEDROCK		
ELKHORN		
CANYON		
MAHOGANY		
GRIZZLY		
CHESTNUT		

NOT AVAILABLE

PAINTED TEXTURE & SMOOTH

### **OVERSIZED RIGIDMOUNT<sup>™</sup>**

Function: Designed for mounting large exterior lighting; intake/exhaust vents Part Description: RigidMount Oversize

#### ACTUAL DIMENSIONS

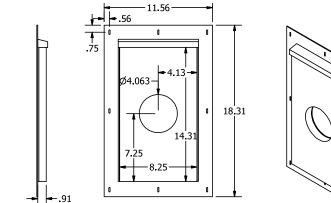
Exposure: N/A Overlap: N/A Pieces per square: N/A Length: N/A Width: 8.25 in. Height: 14.3 in. Min. Thickness: 1.125 in. CONSTRUCTION Substrate: Strand LP<sup>®</sup> SmartSide<sup>®</sup> Finish: Diamond Kote<sup>®</sup> Other: ABS Back Plate

#### WEIGHT

Per Piece: 3.33 lbs. Per Carton: 33.3 lbs. Per Pallet: N/A

#### PACKAGING

Per Carton: 10 Per Pallet: N/A



-1.5

 $1.5 \cdot$ 

DRAWINGS SHOW ACTUAL DIMENSIONS

8.56

# SPLIT RIGIDMOUNT<sup>™</sup>

Function: Split design for installation around water, gas, data/network boxes, and electrical conduits Part Description: RigidMount Split Block

#### ACTUAL DIMENSIONS

Exposure: N/A Overlap: N/A Pieces per square: N/A Length: N/A Width: 5.88 in. Height: 7.69 in. Min. Thickness: 1.125 in.

#### CONSTRUCTION

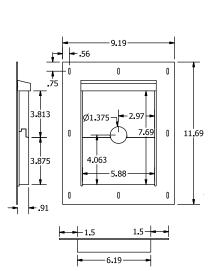
Substrate: Strand LP<sup>®</sup> SmartSide<sup>®</sup> Finish: Diamond Kote<sup>®</sup> Other: ABS Back Plate

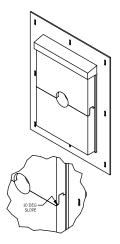
#### WEIGHT

Per Piece: 1.53 lbs. Per Carton: 15.3 lbs. Per Pallet: N/A

#### PACKAGING

Per Carton: 10 Per Pallet: N/A





66 | Diamond Kote<sup>®</sup> Product Guide All sizes and product descriptions are listed as nominal dimensions. Refer to product drawings for actual dimensions.

#### DRAWINGS SHOW ACTUAL DIMENSIONS

# COLOR AVAILABILITY CHART PRODUCTS: RIGIDMOUNT<sup>™</sup> BLOCKS

SOLID COLORS	OVERSIZED	SPLIT
WHITE		
BISCUIT		
SAND		
OYSTER SHELL		
LIGHT GRAY		
CLAY		
PEWTER GREEN		
FRENCH GRAY		
PLATINUM		
TERRA BRONZE		
SEAL		
OLIVE		
PELICAN		
SMOKY ASH		
MOUNTAIN LAKE		
CINNABAR		
COFFEE		
CARIBOU		
MIDNIGHT		
GRAPHITE		
CLOVE		
BEIGE		
ONYX		
BEDROCK		
ELKHORN		
CANYON		
MAHOGANY		
GRIZZLY		
CHESTNUT		

NOT AVAILABLE

PAINTED TEXTURE & SMOOTH

# **PERSONALIZED RIGIDMOUNT**<sup>™</sup>

Function: Displays black or white personalized address numbers/letters. Limit of 5 characters.

Part Description: RigidMount Personalized

#### ACTUAL DIMENSIONS

Exposure: N/A Overlap: N/A Pieces per square: N/A Length: N/A Width: 15.88 in. Height: 8.8 in. Min. Thickness: 1.125 in. CONSTRUCTION Substrate: Strand LP® SmartSide® Finish: Diamond Kote® Other: ABS Back Plate

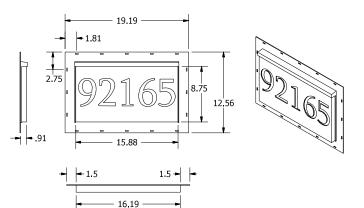
#### WEIGHT

Per Piece: 3.33 lbs. Per Carton: 33.3 lbs. Per Pallet: N/A

#### PACKAGING

Per Carton: 10 Per Pallet: N/A

#### DRAWINGS SHOW ACTUAL DIMENSIONS



# BLANK HORIZONTAL RIGIDMOUNT<sup>™</sup>

Function: Designed to allowing for easy pass through for HVAC piping or any mix of wall utilities. Part Description: RigidMount Blank Horizontal

#### ACTUAL DIMENSIONS

Exposure: N/A Overlap: N/A Pieces per square: N/A Length: N/A Width: 15.88 in. Height: 8.8 in. Min. Thickness: 1.125 in.

#### CONSTRUCTION

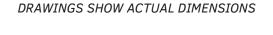
Substrate: Strand LP<sup>®</sup> SmartSide<sup>®</sup> Finish: Diamond Kote<sup>®</sup> Other: ABS Back Plate

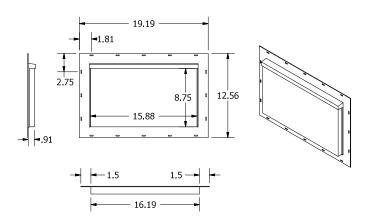
#### WEIGHT

Per Piece: 3.33 lbs. Per Carton: 33.3 lbs. Per Pallet: N/A

#### PACKAGING

Per Carton: 10 Per Pallet: N/A





# COLOR AVAILABILITY CHART PRODUCTS: RIGIDMOUNT<sup>™</sup> BLOCKS

SOLID COLORS	PERSONALIZED	BLANK HORIZONTAL
WHITE		
BISCUIT		
SAND		
OYSTER SHELL		
LIGHT GRAY		
CLAY		
PEWTER GREEN		
FRENCH GRAY		
PLATINUM		
TERRA BRONZE		
SEAL		
OLIVE		
PELICAN		
SMOKY ASH		
MOUNTAIN LAKE		
CINNABAR		
COFFEE		
CARIBOU		
MIDNIGHT		
GRAPHITE		
CLOVE		
BEIGE		
ONYX		
BEDROCK		
ELKHORN		
CANYON		
MAHOGANY		
GRIZZLY		
CHESTNUT		

NOT AVAILABLE

PAINTED TEXTURE & SMOOTH

# 5 IN. H-MOLDING

#### DRAWINGS SHOW ACTUAL DIMENSIONS

3 63

Function: H-Moldings provide cover and concealment of the required expansion gap Part Description: 5 in. H-Molding WG 6X3/8 LP

#### ACTUAL DIMENSIONS

Exposure: 4.94 in. Overlap: N/A Pieces per square: 15.6 (Long wall - no openings) Length: 4.94 in. Width: 0.48 in. Height: N/A Min. Thickness: 0.019 in. CONSTRUCTION

Substrate: Aluminium Finish: Diamond Kote<sup>®</sup> Other: N/A

#### WEIGHT

Per Piece: 0.022 lbs. Per Bag: 0.55 lbs. Per Pallet: N/A

#### PACKAGING

Per Bag: 25 Per Box: 100



#### DRAWINGS SHOW ACTUAL DIMENSIONS

.32

Function: H-Moldings provide cover and concealment of the required expansion gap Part Description: 7 in. H-Molding WG 8X3/8 LP

#### ACTUAL DIMENSIONS

Exposure: 6.94 in. Overlap: N/A Pieces per square: 10.8 (Long wall - no openings) Length: 6.94 in. Width: 0.48 in. Height: N/A Min. Thickness: 0.019 in. CONSTRUCTION

Substrate: Aluminium Finish: Diamond Kote® Other: N/A

#### WEIGHT

Per Piece: 0.03 lbs. Per Bag: 0.75 lbs. Per Pallet: N/A

#### PACKAGING

Per Bag: 25 Per Box: 100



#### DRAWINGS SHOW ACTUAL DIMENSIONS

Function: H-Moldings provide cover and concealment of the required expansion gap Part Description: 11 in. H-Molding WG 12X3/8 LP

#### ACTUAL DIMENSIONS

Exposure: 10.94 in. Overlap: N/A Pieces per square: 7.2 (Long wall - no openings) Length: 10.94 in. Width: 0.48 in. Height: N/A Min. Thickness: 0.019 in.

#### CONSTRUCTION

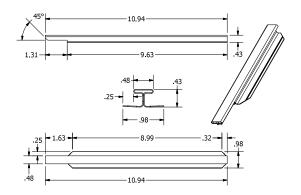
Substrate: Aluminium Finish: Diamond Kote<sup>®</sup> Other: N/A

#### WEIGHT

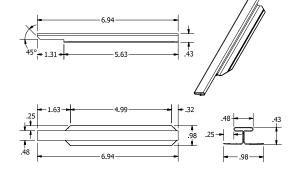
Per Piece: 0.04 lbs. Per Bag: 1 lbs. Per Pallet: N/A

#### PACKAGING

Per Bag: 25 Per Box: 100



70 | Diamond Kote® Product Guide



# COLOR AVAILABILITY CHART

# **PRODUCTS: H-MOLDING**

SOLID COLORS	5 INCH	7 INCH	11 INCH
WHITE			
BISCUIT			
SAND			
OYSTER SHELL			
LIGHT GRAY			
CLAY			
PEWTER GREEN			
FRENCH GRAY			
PLATINUM			
TERRA BRONZE			
SEAL			
OLIVE			
PELICAN			
SMOKY ASH			
MOUNTAIN LAKE			
CINNABAR			
COFFEE			
CARIBOU			
MIDNIGHT			
GRAPHITE			
CLOVE			
BEIGE			
ONYX			
BEDROCK			
ELKHORN			
CANYON			
MAHOGANY			
GRIZZLY			
CHESTNUT			

NOT AVAILABLE

PAINTED TEXTURE & SMOOTH

### METAL STARTER STRIP

Function: Used to start first course of Lap Siding, RigidStack and Straight Edge RigidShakes. Part Description: Starter Steel 2-1/2 10/0 Galv 25/Ct

#### ACTUAL DIMENSIONS

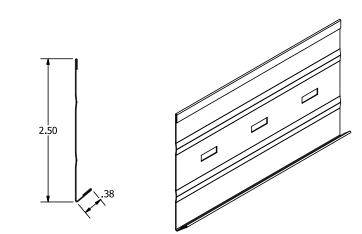
Exposure: N/A Overlap: N/A Pieces per square: N/A Length: 120 in. Width: N/A Height: 2.5 in. Min. Thickness: 0.013 in. CONSTRUCTION Substrate: Steel Finish: Galvanized Other: N/A

#### WEIGHT

Per Piece: 1.4 lbs. Per Carton: 35 lbs. Per Pallet: 2520 lbs.

#### PACKAGING

Per Carton: 25 Per Pallet: 1800



DRAWINGS SHOW ACTUAL DIMENSIONS

### **8 IN. STARTER BOARD**

Function: Transition piece between the ground and the first course of siding for installation requirements Part Description: Starter 1X8-16 Certatrim

#### ACTUAL DIMENSIONS

Exposure: 5.81 in. Overlap: 1.125 in. Pieces per square: N/A Length: 192 in. Width: 7.25 in. Height: N/A Min. Thickness: 0.75 in.

#### CONSTRUCTION

Substrate: PVC Finish: Diamond Kote<sup>®</sup> Other: N/A

#### WEIGHT

Per Piece: 23.61 lbs. Per Bundle: 47.22 lbs. Per Pallet: 1699.92 lbs.

#### PACKAGING

Per Bundle: 2 Per Pallet: 72 DRAWINGS SHOW ACTUAL DIMENSIONS

#### 72 | Diamond Kote<sup>®</sup> Product Guide

# **COLOR AVAILABILITY CHART PRODUCTS: STARTER OPTIONS**

SOLID COLORS	METAL STARTER	STARTER BOARD
WHITE		
BISCUIT		
SAND		
OYSTER SHELL		
LIGHT GRAY		
CLAY		
PEWTER GREEN		
FRENCH GRAY		
PLATINUM		
TERRA BRONZE		
SEAL		
OLIVE		
PELICAN		
SMOKY ASH		
MOUNTAIN LAKE		
CINNABAR		
COFFEE		
CARIBOU		
MIDNIGHT		
GRAPHITE		
CLOVE		
BEIGE		
ONYX		
BEDROCK		
ELKHORN		
CANYON		
MAHOGANY		
GRIZZLY		
CHESTNUT		

NOT AVAILABLE

PAINTED TEXTURE & SMOOTH

# 1-3/4 IN. RING SHANK HAND DRIVE

DRAWINGS SHOW ACTUAL DIMENSIONS

Function: Recommended for hand fastening of Nail Fin Corners and Nail Fin Trim Part Description: 1-3/4 in. DK Nail RS 5# Box R-104A

#### ACTUAL DIMENSIONS

Drive Type: Hand Shank Design: Ring Tensile Strength: N/A Shear Strength: N/A Length: 1.72 in. Head: 0.375 in. Gauge: 0.120 in. Substrate: Steel Finish: Stormguard<sup>®</sup> Double Hot-Dip Galvanized ASTM A153 Compliant

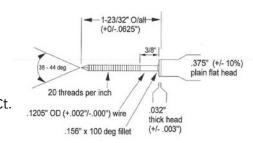
CONSTRUCTION

#### WEIGHT

Per Pound: 156 lbs. Per Box: 5# lbs. Per Carton: 30 lbs. Per Pallet: N/A

#### PACKAGING

Per Box: 780 Per Carton: 6 Bx./ Ct.



# 2-1/2 IN. PAINTED NAILS

#### DRAWINGS SHOW ACTUAL DIMENSIONS

Function: Recommended for face nailing pre-finished LP<sup>®</sup> SmartSide<sup>®</sup> Part Description: 2-1/2 in. 5# 8D DK Nails

#### ACTUAL DIMENSIONS

Drive Type: Hand Shank Design: Plain Tensile Strength: N/A Shear Strength: N/A Length: 2.47 in. - 8D Head: 0.281 in. Gauge: 0.113 in.

### CONSTRUCTION

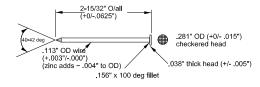
Substrate: Steel Finish: Dip painted to match Siding Colors and Stormguard® Double Hot-Dip Galvanized Astm A153 Compliant

#### WEIGHT

Per Pound: 123 lbs. Per Box: 5# lbs. Per Carton: 30 lbs. Per Pallet: N/A

#### PACKAGING

Per Box: 615 Per Carton: 3690



### **CORTEX SCREW & PLUGS FOR PVC**

Function: For the installation of Starter Board

Part Description: Cortex White WG 50/250/750 Lf/Bx Screw & Plug

#### ACTUAL DIMENSIONS

Dual Lead 12 Threads/

Tensile Strength: 1,694

Shear Strength: 1,861

Drive Type: #20 Torx<sup>®</sup> ttap<sup>®</sup>

Inch

Lbf

Lbf

Shank Design:

Length: 2 in. Shank Size: #9 CONSTRUCTION

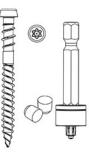
Substrate: Carbon Steel Other: PVC Plug

#### WEIGHT

Per Pound: N/A Per Box: 4.033 lbs. Per Carton: 24.19 lbs. Per Pallet: N/A

#### PACKAGING

Per Box: 375 Screws/400 Plug Per Carton: 6 Bx./ Ct.



74 | Diamond Kote<sup>®</sup> Product Guide All sizes and product descriptions are listed as nominal dimensions. Refer to product drawings for actual dimensions.

DRAWINGS SHOW ACTUAL DIMENSIONS

# COLOR AVAILABILITY CHART PRODUCTS: FASTENERS

	RING SHANK	PAINTED NAILS	CORTEX SCREWS
SOLID COLORS	1-3/4	2-1/2	N/A
WHITE			
BISCUIT			
SAND			
OYSTER SHELL			
LIGHT GRAY			
CLAY			
PEWTER GREEN			
FRENCH GRAY			
PLATINUM			
TERRA BRONZE			
SEAL			
OLIVE			
PELICAN			
SMOKY ASH			
MOUNTAIN LAKE			
CINNABAR			
COFFEE			
CARIBOU			
MIDNIGHT			
GRAPHITE			
CLOVE			
BEIGE			
ONYX			
BEDROCK			
ELKHORN			
CANYON			
MAHOGANY			
GRIZZLY			
CHESTNUT			

NOT AVAILABLE

COLOR MATCH

COORDINATING COLOR

# **DIAMOND** KOTE® **Building Products** Diamond Kote® Building Products offers a complete siding system designed to create an efficient installation for professionals and a flawless finished product for homeowners. Solid Color Collection is backed by an industry-leading 30-Year No Fade Warranty. diamondkotesiding.com

### **DESIGNED WITH THE INSTALLER IN MIND.**

**Cal. Prop 65 Warning:** This product can expose you to chemicals known to the State of California to cause cancer, birth defects or other reproductive harm. For more information go to www.P65Warnings.ca.gov Specifications subject to change without notice.