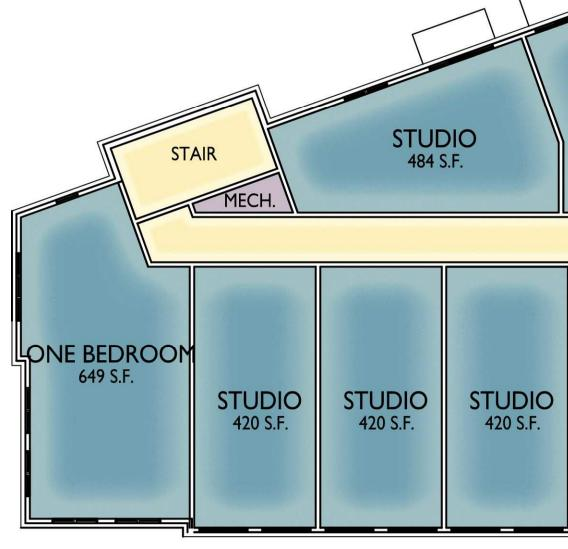


Aerial Locator Map 432- 436 State St. January 24, 2022

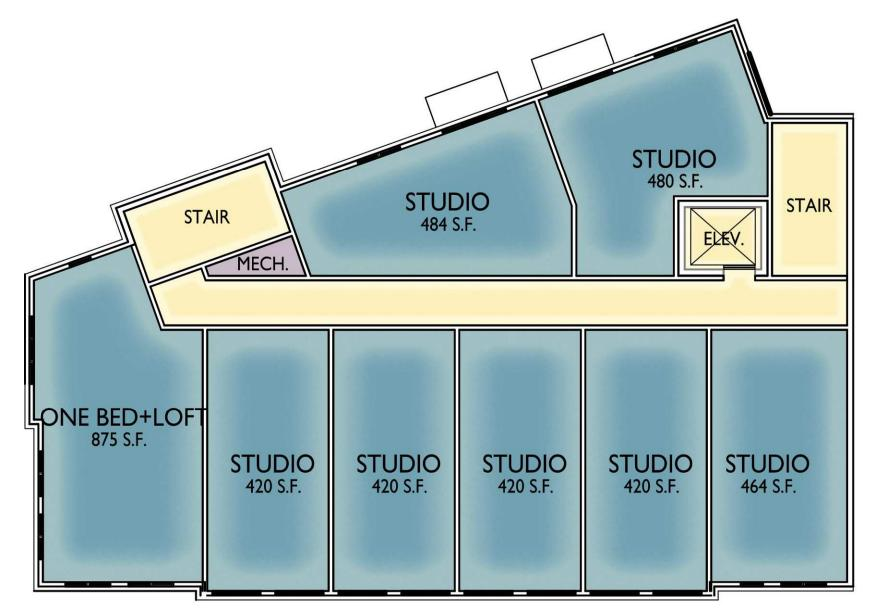




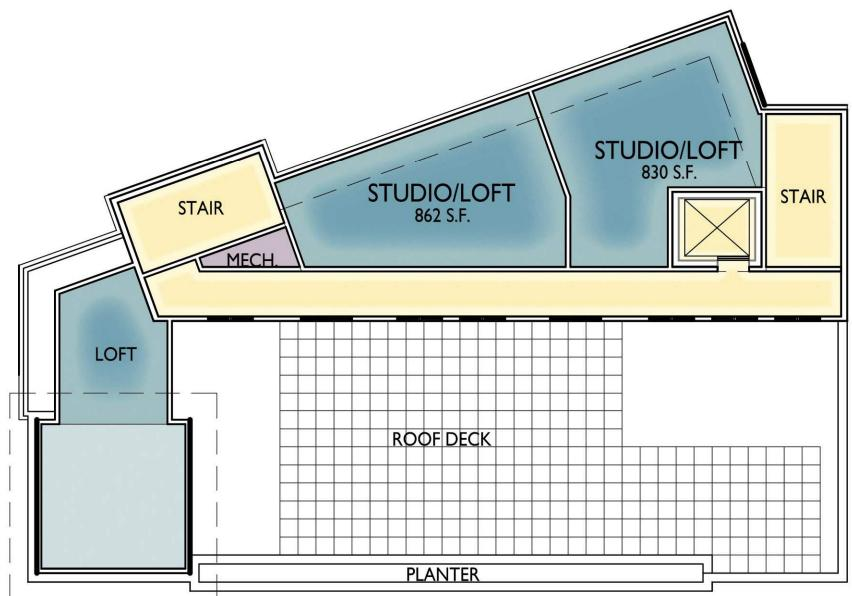
### THIRD FLOOR



## FOURTH FLOOR

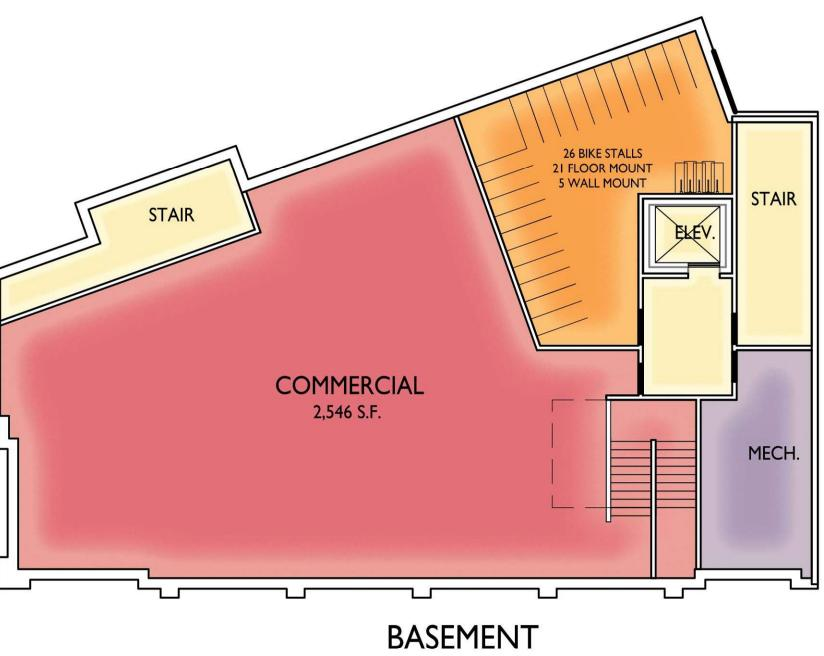


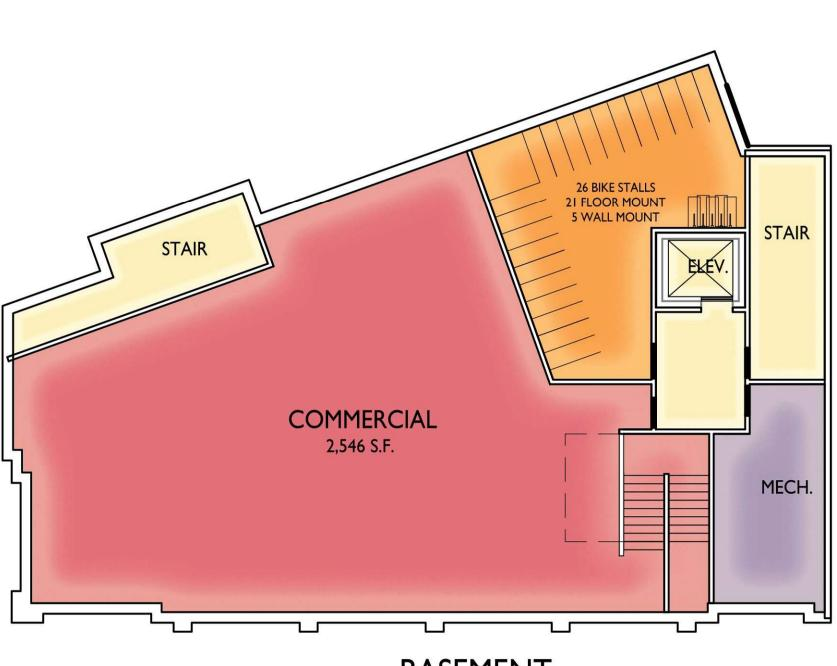
# FIFTH FLOOR



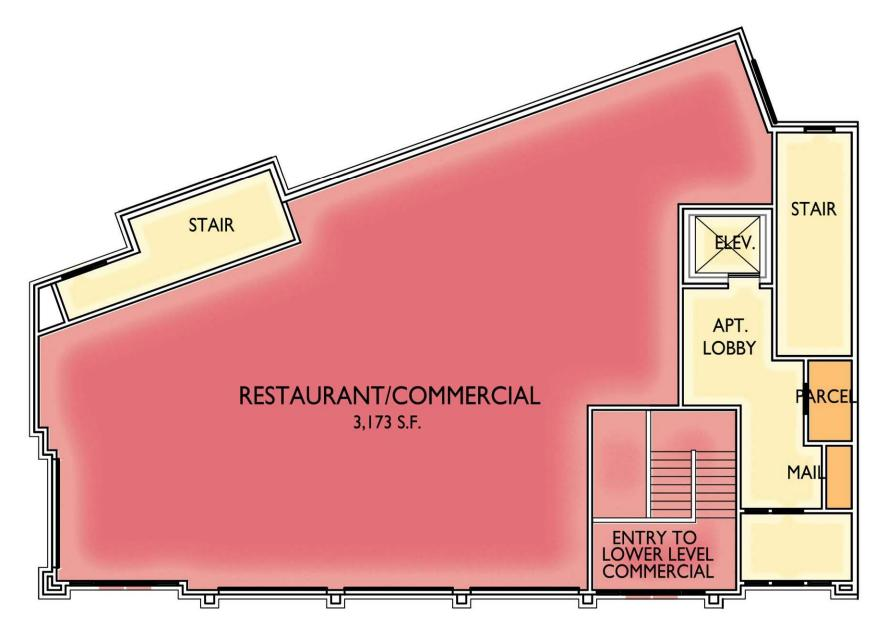
STUDIO 480 S.F. STAIR ELEV. 
 STUDIO
 STUDIO

 420 S.F.
 464 S.F.

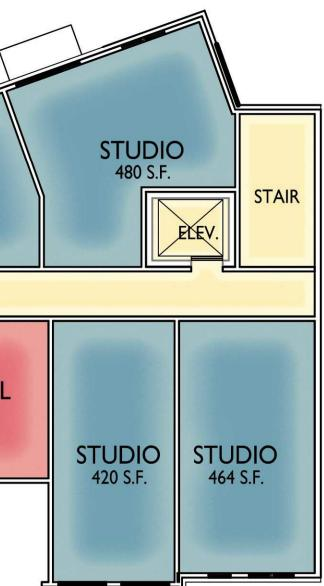




FIRST FLOOR



STUDIO 484 S.F. STAIR MECH. **RESTAURANT/COMMERCIAL** ONE BEDROOM 649 S.F. (ALTERNATE, THREE STUDIOS) OUTDOOR DECK SECOND FLOOR



**Floor Plans** 432- 436 State St. February 9, 2022























1. 1. 1. 1. 1. 1. 1. 1. 1. 1. 1. 1. 1. 1
- 1
1. 1. 1. 1. 1. 1. 1. 1. 1. 1. 1. 1. 1. 1
•
1993 - Constanting (* 1995)


COLOR EXTERIOR

© Knothe & Bruce Architects, LLC






\_\_\_\_\_ \_\_\_

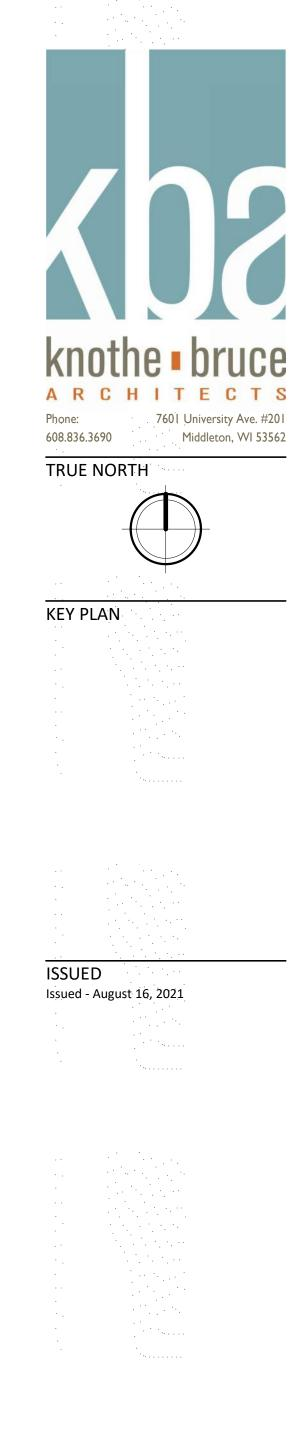


159'-0"				
			•	
148'-0"				
137'-0"				
126'-0"				
		MURAL S	SPACE	
COND FLOOR				
FIRST FLOOR				
BASEMENT				
95'-0"	DN - NORTH			
95'-0" 1 COLOR ELEVATIO A-2.4 1/8" = 1'-0"				
95'-0" 1 COLOR ELEVATIO A-2.4 1/8" = 1'-0"				
95'-0" 1 COLOR ELEVATION A-2.4 1/8" = 1'-0"				
95'-0" 1 COLOR ELEVATION A-2.4 1/8" = 1'-0"				
95'-0"           1         COLOR ELEVATIO           A-2.4         1/8" = 1'-0"				
95'-0"           1         COLOR ELEVATIO           A-2.4         1/8" = 1'-0"				
95'-0" 1 COLOR ELEVATIO A-2.4 COLOR ELEVATIO 1/8" = 1'-0" 				
95'-0"		EXTER BUILDING ELEMENT	RIOR MATERIAL SCHEDULE MANUFACTURER	COLOR
95'-0"           1         COLOR ELEVATIO           A-2.4         1/8" = 1'-0"           A-2.4         1/8" = 1'-0"           A-2.4         1/8" = 1'-0"		ΕΧΤΕΓ	RIOR MATERIAL SCHEDULE	
95'-0" 1 COLOR ELEVATIO A-2.4 1/8" = 1'-0" 1 COLOR ELEVATIO A-2.4		EXTEF BUILDING ELEMENT (#1) - VERTICAL METAL SIDING COMPOSITE TRIM (#2) - COMPOSITE SIDING	RIOR MATERIAL SCHEDULE MANUFACTURER CMG CMG TBD	COLOR WEATHERED ZINC COLOR TO MATCH ADJ. TRIM/SIDING WOODTONE - OLD CHERRY
95'-0" COLOR ELEVATIO A-2.4 COLOR ELEVATIO A-2.4 A		EXTEF BUILDING ELEMENT (#1) - VERTICAL METAL SIDING COMPOSITE TRIM	RIOR MATERIAL SCHEDULE MANUFACTURER CMG CMG	COLOR WEATHERED ZINC COLOR TO MATCH ADJ. TRIM/SIDING
95'-0" COLOR ELEVATIO A-2.4 COLOR ELEVATIO A-2.4 A-2.		EXTER BUILDING ELEMENT (#1) - VERTICAL METAL SIDING COMPOSITE TRIM (#2) - COMPOSITE SIDING (#3) - BRICK VENEER (#4) - MASONRY VENEER (#5) - CAST STONE BANDS & SILLS	RIOR MATERIAL SCHEDULE MANUFACTURER CMG CMG CMG TBD INTERSTATE BRICK ROCKCAST ROCKCAST	COLOR WEATHERED ZINC COLOR TO MATCH ADJ. TRIM/SIDING WOODTONE - OLD CHERRY ARCTIC WHITE CRYSTAL WHITE CRYSTAL WHITE
95'-0" COLOR ELEVATIO A-2.4 COLOR ELEVATIO A-2.4 COLOR ELEVATIO A-2.4 COLOR ELEVATION A-2.4 COLOR ELEVATION A-2.4 A		EXTEF BUILDING ELEMENT (#1) - VERTICAL METAL SIDING COMPOSITE TRIM (#2) - COMPOSITE SIDING (#3) - BRICK VENEER (#4) - MASONRY VENEER	RIOR MATERIAL SCHEDULE MANUFACTURER CMG CMG CMG TBD INTERSTATE BRICK ROCKCAST ROCKCAST	COLOR WEATHERED ZINC COLOR TO MATCH ADJ. TRIM/SIDING WOODTONE - OLD CHERRY ARCTIC WHITE CRYSTAL WHITE CRYSTAL WHITE
95'-0"          1       COLOR ELEVATIO         A-2.4       J/8" = 1'-0"         1       J		EXTER BUILDING ELEMENT (#1) - VERTICAL METAL SIDING COMPOSITE TRIM (#2) - COMPOSITE SIDING (#3) - BRICK VENEER (#4) - MASONRY VENEER (#4) - MASONRY VENEER (#5) - CAST STONE BANDS & SILLS (#6) - COMPOSITE WINDOWS (#7) - ALUM. STOREFRONT (#8) - INSULATED METAL DOORS/FRAMES	RIOR MATERIAL SCHEDULE MANUFACTURER CMG CMG CMG CMG TBD INTERSTATE BRICK ROCKCAST ROCKCAST ROCKCAST ANDERSEN 100 N/A N/A	COLOR WEATHERED ZINC COLOR TO MATCH ADJ. TRIM/SIDING WOODTONE - OLD CHERRY ARCTIC WHITE CRYSTAL WHITE CRYSTAL WHITE BLACK BLACK BLACK
95'-0"           1         COLOR ELEVATIO           A-2.4         J/8" = 1'-0"           A.3.4         J/8" = 1'-0"           A.		EXTER BUILDING ELEMENT (#1) - VERTICAL METAL SIDING COMPOSITE TRIM (#2) - COMPOSITE SIDING (#3) - BRICK VENEER (#4) - MASONRY VENEER (#4) - MASONRY VENEER (#5) - CAST STONE BANDS & SILLS (#6) - COMPOSITE WINDOWS (#7) - ALUM. STOREFRONT (#8) - INSULATED METAL DOORS/FRAMES CANOPY & BAY SOFFITS (#9) - TENSION ROD DECK ASSEMBLY	RIOR MATERIAL SCHEDULE MANUFACTURER CMG CMG CMG TBD INTERSTATE BRICK ROCKCAST ROCKCAST ROCKCAST ANDERSEN 100 N/A N/A TBD N/A	COLOR WEATHERED ZINC COLOR TO MATCH ADJ. TRIM/SIDING WOODTONE - OLD CHERRY ARCTIC WHITE CRYSTAL WHITE CRYSTAL WHITE BLACK BLACK BLACK COLOR TO MATCH ADJ. TRIM/SIDING BLACK
95'-0" 1 COLOR ELEVATIO A-2.4 COLOR A-2.4		EXTEF BUILDING ELEMENT (#1) - VERTICAL METAL SIDING COMPOSITE TRIM (#2) - COMPOSITE SIDING (#3) - BRICK VENEER (#4) - MASONRY VENEER (#4) - MASONRY VENEER (#5) - CAST STONE BANDS & SILLS (#6) - COMPOSITE WINDOWS (#7) - ALUM. STOREFRONT (#8) - INSULATED METAL DOORS/FRAMES CANOPY & BAY SOFFITS (#9) - TENSION ROD DECK ASSEMBLY (#10) - RAILINGS & HANDRAILS	RIOR MATERIAL SCHEDULE MANUFACTURER CMG CMG CMG TBD INTERSTATE BRICK ROCKCAST ROCKCAST ROCKCAST ANDERSEN 100 N/A N/A TBD N/A N/A	COLOR WEATHERED ZINC COLOR TO MATCH ADJ. TRIM/SIDING WOODTONE - OLD CHERRY ARCTIC WHITE CRYSTAL WHITE CRYSTAL WHITE BLACK BLACK BLACK BLACK BLACK BLACK BLACK BLACK
95'-0" 1 COLOR ELEVATION A-2.4 A		EXTEF BUILDING ELEMENT (#1) - VERTICAL METAL SIDING COMPOSITE TRIM (#2) - COMPOSITE SIDING (#3) - BRICK VENEER (#4) - MASONRY VENEER (#4) - MASONRY VENEER (#5) - CAST STONE BANDS & SILLS (#6) - COMPOSITE WINDOWS (#7) - ALUM. STOREFRONT (#8) - INSULATED METAL DOORS/FRAMES CANOPY & BAY SOFFITS (#9) - TENSION ROD DECK ASSEMBLY (#10) - RAILINGS & HANDRAILS TREATED-EXPOSED DECK BEAMS	RIOR MATERIAL SCHEDULE MANUFACTURER CMG CMG CMG TBD INTERSTATE BRICK ROCKCAST ROCKCAST ROCKCAST ANDERSEN 100 N/A N/A N/A SUPERIOR N/A	COLOR WEATHERED ZINC COLOR TO MATCH ADJ. TRIM/SIDING WOODTONE - OLD CHERRY ARCTIC WHITE CRYSTAL WHITE CRYSTAL WHITE BLACK BLACK BLACK BLACK BLACK BLACK BLACK BLACK BLACK BLACK BLACK BLACK BLACK BLACK BLACK BLACK
95'-0"           1         COLOR ELEVATIO           A-2.4         1/8" = 1'-0"           A-3.4         1/8" = 1'-0"           A-		EXTER BUILDING ELEMENT (#1) - VERTICAL METAL SIDING COMPOSITE TRIM (#2) - COMPOSITE SIDING (#3) - BRICK VENEER (#4) - MASONRY VENEER (#4) - MASONRY VENEER (#5) - CAST STONE BANDS & SILLS (#6) - COMPOSITE WINDOWS (#7) - ALUM. STOREFRONT (#8) - INSULATED METAL DOORS/FRAMES CANOPY & BAY SOFFITS (#9) - TENSION ROD DECK ASSEMBLY (#10) - RAILINGS & HANDRAILS TREATED-EXPOSED DECK BEAMS	RIOR MATERIAL SCHEDULE         MANUFACTURER         CMG         CMG         CMG         TBD         INTERSTATE BRICK         ROCKCAST         ANDERSEN 100         N/A         N/A         TBD         N/A         N/A         SUPERIOR         N/A	COLOR WEATHERED ZINC COLOR TO MATCH ADJ. TRIM/SIDING WOODTONE - OLD CHERRY ARCTIC WHITE CRYSTAL WHITE CRYSTAL WHITE BLACK BLACK BLACK BLACK BLACK BLACK BLACK BLACK BLACK BLACK BLACK BLACK BLACK BLACK BLACK BLACK BLACK
95'-0"           1         COLOR ELEVATIO           1         1/8" = 1'-0"     <		EXTER BUILDING ELEMENT (#1) - VERTICAL METAL SIDING COMPOSITE TRIM (#2) - COMPOSITE SIDING (#2) - COMPOSITE SIDING (#3) - BRICK VENEER (#4) - MASONRY VENEER (#4) - MASONRY VENEER (#5) - CAST STONE BANDS & SILLS (#6) - COMPOSITE WINDOWS (#7) - ALUM. STOREFRONT (#8) - INSULATED METAL DOORS/FRAMES CANOPY & BAY SOFFITS (#9) - TENSION ROD DECK ASSEMBLY (#10) - RAILINGS & HANDRAILS TREATED-EXPOSED DECK BEAMS	RIOR MATERIAL SCHEDULE MANUFACTURER CMG CMG CMG TBD INTERSTATE BRICK ROCKCAST ROCKCAST ROCKCAST ANDERSEN 100 N/A N/A N/A SUPERIOR N/A	COLOR WEATHERED ZINC COLOR TO MATCH ADJ. TRIM/SIDING WOODTONE - OLD CHERRY ARCTIC WHITE CRYSTAL WHITE CRYSTAL WHITE BLACK BLACK BLACK BLACK BLACK BLACK BLACK BLACK BLACK BLACK BLACK BLACK BLACK





	1 A A A A A A A A A A A A A A A A A A A
14 M 1	
	18 C 18 C 18
•	
	· · · · ·
	· · · .
•	· · · ·
	1 A A A A A A A A A A A A A A A A A A A
	(1) (1) (2) (3)
	1 A A
	•
•	
	1 A.



PROJECT TITLE 434-444 State Street




COLOR EXTERIOR ELEVATIONS

SHEET NUMBER



© Knothe & Bruce Architects, LLC









430, 432, 444 **STATE STREET** MADISON, WI CONTEXTUAL











430, 432, 444 **STATE STREET** MADISON, WI CONTEXTUAL

